APPENDIX A

CURRENT TOLL SCHEDULES	
Department-owned Facilities	Page A-2
Department-operated Facilities	Page A-4
	_
PLAZA CONFIGURATIONS - DEPARTMENT-OWN	ED FACILITIES
Alligator Alley	Page A-6
Beachline East Expressway	Page A-7
Pinellas Bayway System	Page A-9
Sunshine Skyway Bridge	Page A-10
95 Express	Page A-11
595 Express	Page A-12
PLAZA CONFIGURATIONS - DEPARTMENT-OPER	ATED FACILITIES
Garcon Point Bridge	Page A-13
Mid-Bay Bridge/Spence Parkway	Page A-14

Current Toll Schedules Department-owned Toll Facilities SunPass

					Toll Pe	er Axle		
Facility	Location	Ramps To/From	2-Axle	3-Axle	4-Axle	5-Axle	6-Axle	Add'l Axles
	Junction with CR 951	-		Alli	gator Alley W	estern Term	inus	
	West Plaza	-	\$2.85	\$5.70	\$8.55	\$11.40	\$14.25	\$2.85
Alligator	SR 29	E-W			No toll at the	nis location		
Alley	CR 833 (Reservation)	E-W			No toll at the	nis location		
	East Plaza	-	\$2.85	\$5.70	\$8.55	\$11.40	\$14.25	\$2.85
	Junction with US 27	-		Alli	gator Alley Ea	astern Termi	inus	
	Dallas Mainline Plaza(1)	-	\$0.76	\$1.01	\$1.26	\$1.26	\$1.26	\$0.00
		West			No toll at the	nis location		
Beachline East	SR 520	East	\$0.26	\$0.26	\$0.26	\$0.26	\$0.26	\$0.00
Expressway	North I-95 Interchange	E-W	No toll at this location					
,	Junction with SR 405	-	North Beachline East Expressway Terminus No toll at this location					
	South I-95 Interchange	E-W						
	Junction with US 1	-		South Be	achline East	Expressway	Terminus	
	Junction with SR 699	-		Pinel	las Bayway V	Vestern Terr	minus	
Pinellas Bayway	West Plaza	-	\$0.52	\$1.04	\$1.56	\$2.08	\$2.60	\$0.52
System	South Plaza	-	\$0.26	\$0.52	\$0.78	\$1.04	\$1.30	\$0.26
<i>- - - - - - - - - -</i>	East Plaza	-	\$0.52	\$1.04	\$1.56	\$2.08	\$2.60	\$0.52
	Junction with US 19	-		Pine	llas Bayway I	Eastern Tern	ninus	
Sunshine	North Plaza	-	\$1.04	\$2.08	\$3.12	\$4.16	\$5.20	\$1.04
Skyway Bridge	South Plaza	-	\$1.04	\$2.08	\$3.12	\$4.16	\$5.20	\$1.04
95	NW 54th Street	-	\$0.50	N/A	N/A	N/A	N/A	N/A
Express ⁽²⁾	NW 144 th Street	-	\$0.50	N/A	N/A	N/A	N/A	N/A
595	Flamingo Rd Expressway EB	-	\$0.50	\$0.75	\$1.00	\$1.25	\$1.50	\$0.25
Express ⁽³⁾	Flamingo Rd Expressway WB	-	\$0.50	\$0.75	\$1.00	\$1.25	\$1.50	\$0.25

Note: The toll rates above reflect the most current rates as of the July 1, 2014 (FY 2015) toll rate increase. The toll rates for SunPass customers may be lower depending on the discount program or annual pass program of the respective facility.

A-2 Appendix A FY 2014 Annual Report

⁽¹⁾ The Department's toll of \$0.26 is collected at CFX's Dallas Mainline Plaza.

⁽²⁾ Actual toll rate varies based on traffic density. 95 Express lanes are designed for 2-axle vehicles only.

⁽³⁾ Minimum toll rate shown above. Actual toll rate varies based on traffic density.

Current Toll Schedules Department-owned Toll Facilities Cash

					Toll Pe	er Axle		
Facility	Location	Ramps To/From	2-Axle	3-Axle	4-Axle	5-Axle	6-Axle	Add'l Axles
	Junction with CR 951	-		Alli	gator Alley W	estern Term	inus	
	West Plaza	-	\$3.00	\$6.00	\$9.00	\$12.00	\$15.00	\$3.00
Alligator	SR 29	E-W			No toll at the	nis location		
Alley	CR 833 (Reservation)	E-W			No toll at the	nis location		
	East Plaza	-	\$3.00	\$6.00	\$9.00	\$12.00	\$15.00	\$3.00
	Junction with US 27	-		Alli	gator Alley Ea	astern Termi	inus	
	Dallas Mainline Plaza ⁽¹⁾		\$1.00	\$1.25	\$1.50	\$1.50	\$1.50	\$0.00
		West			No toll at the	nis location		
Beachline East	SR 520	East	\$0.50	\$0.50	\$0.50	\$0.50	\$0.50	\$0.00
Expressway	North I-95 Interchange	E-W	E-W No toll at this location		-			
	Junction with SR 405	-	- North Beachline East Expressway Terminus					
	South I-95 Interchange	E-W			No toll at the	nis location		
	Junction with US 1	-		South Be	achline East	Expressway	Terminus	
	Junction with SR 699	-		Pinel	las Bayway V	Vestern Terr	minus	
Pinellas Bayway	West Plaza	-	\$0.75	\$1.50	\$2.25	\$3.00	\$3.75	\$0.75
System	South Plaza	-	\$0.50	\$1.00	\$1.50	\$2.00	\$2.50	\$0.50
Cycle	East Plaza	-	\$0.75	\$1.50	\$2.25	\$3.00	\$3.75	\$0.75
	Junction with US 19	-		Pine	llas Bayway I	Eastern Tern	ninus	
Sunshine	North Plaza	-	\$1.25	\$2.50	\$3.75	\$5.00	\$6.25	\$1.25
Skyway Bridge	South Plaza	-	\$1.25	\$2.50	\$3.75	\$5.00	\$6.25	\$1.25
95	NW 54th Street	-	N/A	N/A	N/A	N/A	N/A	N/A
Express ⁽²⁾	NW 144 th Street	-	N/A	N/A	N/A	N/A	N/A	N/A
595	Flamingo Rd Expressway EB	-	N/A	N/A	N/A	N/A	N/A	N/A
Express ⁽³⁾	Flamingo Rd Expressway WB	-	N/A	N/A	N/A	N/A	N/A	N/A

Note: The toll rates above reflect the most current rates as of the June 24, 2012 toll rate increase.

⁽¹⁾ The Department's toll of \$0.50 is collected at CFX's Dallas Mainline Plaza.

^{(2) 95} Express is a SunPass-only facility.

^{(3) 595} Express is a SunPass-only facility.

Current Toll Schedules Department-operated Toll Facilities SunPass

					Toll P	er Axle		
Facility	Location	Ramps To/From	2-Axle	3-Axle	4-Axle	5-Axle	6-Axle	Add'l Axles
Garcon	Junction with CR 191	-		Gard	on Point N	lorthern Te	rminus	
Point	Toll Plaza	-	\$3.75	\$7.50	\$11.25	\$15.00	\$18.75	\$3.75
Bridge	Junction with US 98	-		Gard	on Point S	outhern Te	erminus	
	Spence Parkway Toll Plaza	-	\$1.00	\$3.00	\$4.50	\$6.00	\$7.50	\$1.50
	Junction with SR 20	-		Mid-B	ay Bridge	Northern T	erminus	
Mid-Bay	Mainline Toll Plaza	-	\$2.00	\$6.00	\$9.00	\$12.00	\$15.00	\$3.00
Bridge	Junction with US 98	-		Mid-B	ay Bridge	Southern T	erminus	

Note: The toll rates for SunPass customers may be lower depending on the discount program or annual pass program of the respective facility.

A-4 Appendix A FY 2014 Annual Report

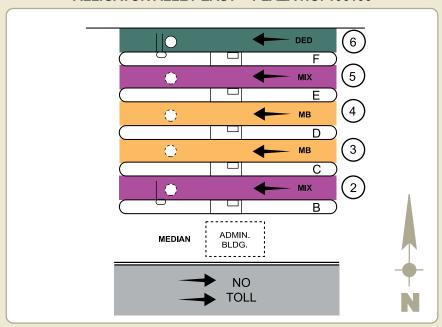
Current Toll Schedules Department-operated Toll Facilities Cash/TOLL-BY-PLATE*

					Toll P	er Axle		
Facility	Location	Ramps To/From	2-Axle	3-Axle	4-Axle	5-Axle	6-Axle	Add'l Axles
Garcon	Junction with CR 191	-		Gard	on Point N	lorthern Te	rminus	
Point	Toll Plaza	-	\$3.75	\$7.50	\$11.25	\$15.00	\$18.75	\$3.75
Bridge	Junction with US 98	-		Gard	on Point S	outhern Te	erminus	
	Spence Parkway Toll Plaza	-	\$1.50	\$3.00	\$4.50	\$6.00	\$7.50	\$1.50
	Junction with SR 20	-		Mid-B	ay Bridge	Northern T	erminus	
Mid-Bay	Mainline Toll Plaza	-	\$3.00	\$6.00	\$9.00	\$12.00	\$15.00	\$3.00
Bridge	Junction with US 98	-		Mid-B	ay Bridge	Southern T	erminus	

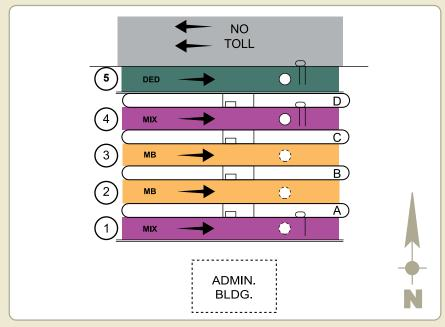
^{*} TOLL-BY-PLATE toll rates in effect on Spence Parkway.

ALLIGATOR ALLEY (Everglades Parkway) East and West Plazas

ALLIGATOR ALLEY EAST - PLAZA NO. 106100



ALLIGATOR ALLEY WEST - PLAZA NO. 106200



LEGEND

DED: Dedicated SunPass Lane
MB: Manual Booth Lane
MIX: Manual Booth and SunPass Lane

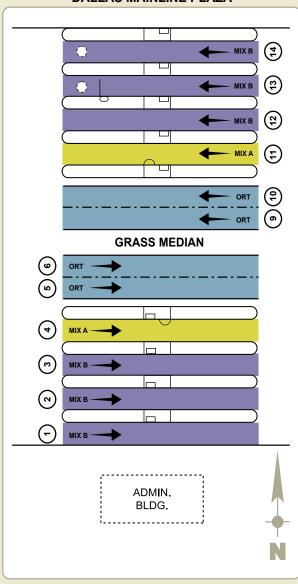
CURRENT FARE STRUCTURE

AXLES	SUNPASS	CASH
2	\$2.85	\$3.00
3	\$5.70	\$6.00
4	\$8.55	\$9.00
5	\$11.40	\$12.00
ADDITIONAL	\$2.85	\$3.00

BEACHLINE EAST EXPRESSWAY

Dallas Mainline Plaza (CFX)

DALLAS MAINLINE PLAZA



LEGEND

ORT: Open Road Tolling Lane/E-Pass Lane
MIX A: Automatic Coin and SunPass/E-Pass Lane
MIX B: Manual Booth and SunPass/E-Pass Lane

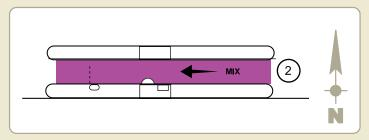
CURRENT FARE STRUCTURE

AXLES	SUNPASS	CASH
2	\$0.76	\$1.00
3	\$1.01	\$1.25
4	\$1.26	\$1.50
5 or more	\$1.26	\$1.50

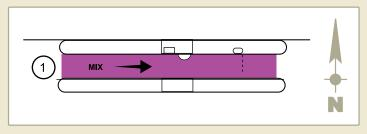
BEACHLINE EAST EXPRESSWAY

SR 520 East Ramps

SR 520 NORTH OFF-RAMP - PLAZA NO. 103321



SR 520 SOUTH ON-RAMP - PLAZA NO. 103321



LEGEND

MIX: Automatic Coin, SunPass and E-Pass

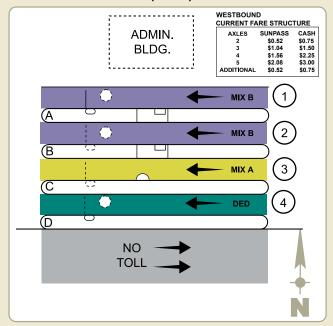
CURRENT FARE STRUCTURE

SUNPASS CASH \$0.26 \$0.50 All Axle Classes

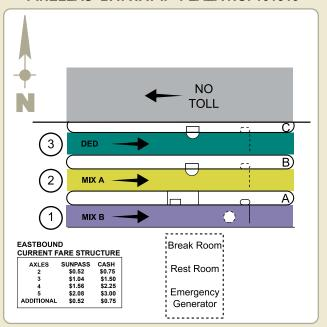
A-8 Appendix A FY 2014 Annual Report

PINELLAS BAYWAY SYSTEM

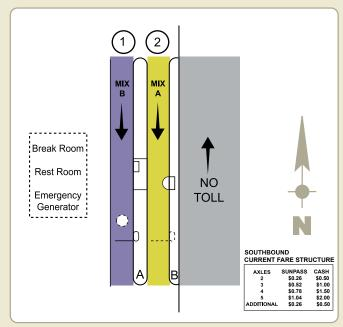
PINELLAS BAYWAY I (MAIN) - PLAZA NO. 101300



PINELLAS BAYWAY II - PLAZA NO. 101310



PINELLAS BAYWAY IV - PLAZA NO. 101320



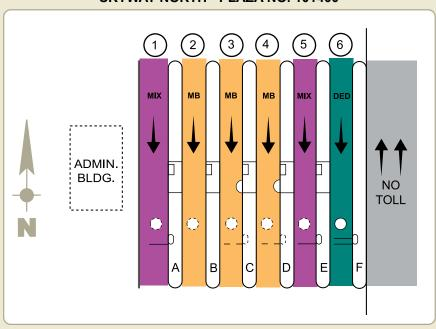
LEGEND

DED: Dedicated SunPass Lane

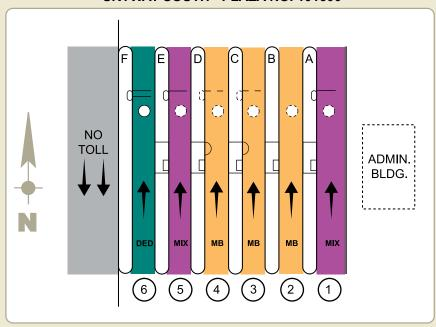
MIX A: Automatic Coin and SunPass Lane MIX B: Manual Booth and SunPass Lane

SUNSHINE SKYWAY BRIDGE North and South Plazas

SKYWAY NORTH - PLAZA NO. 101400



SKYWAY SOUTH - PLAZA NO. 101500



LEGEND

DED: Dedicated SunPass Lane
MB: Manual Booth Lane

MIX: Manual Booth and SunPass Lane

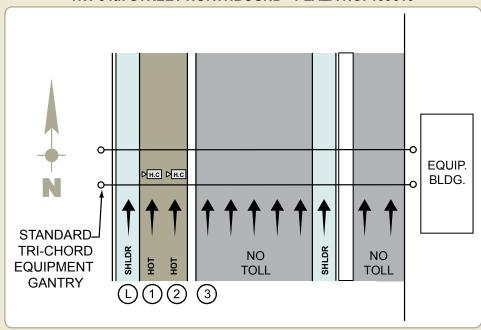
CURRENT FARE STRUCTURE

AXLES	SUNPASS	CASH
2	\$1.04	\$1.25
3	\$2.08	\$2.50
4	\$3.12	\$3.75
5	\$4.16	\$5.00
ADDITIONAL	\$1.04	\$1.25
	2 3 4 5	2 \$1.04 3 \$2.08 4 \$3.12 5 \$4.16

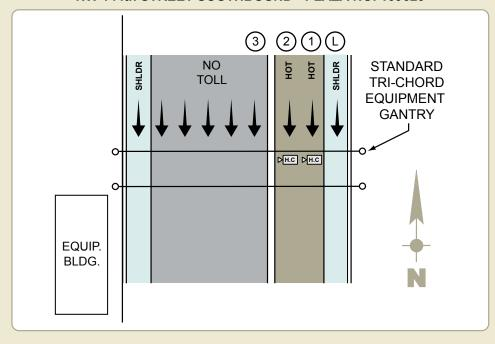
A-10 Appendix A FY 2014 Annual Report

95 EXPRESS

NW 54th STREET NORTHBOUND - PLAZA NO. 109610



NW 144th STREET SOUTHBOUND - PLAZA NO. 109620



LEGEND

HOT: High Occupancy Toll

CURRENT FARE STRUCTURE

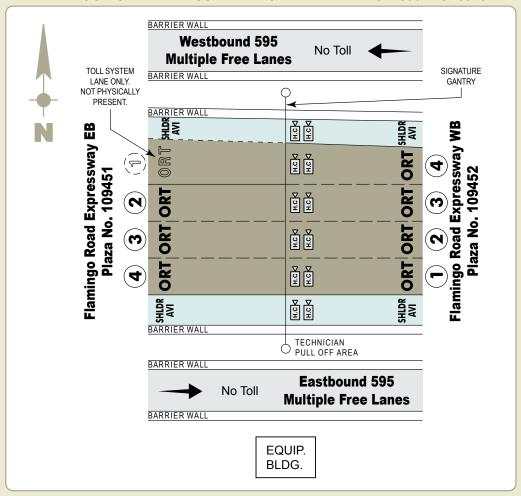
SUNPASS ALL AXLE CLASSES \$0.50*

^{*} Actual toll rate varies based on traffic density.

595 EXPRESS

(Reversible Express Lanes)

FLAMINGO ROAD EXPRESSWAY EB & WB - PLAZA NO. 109541 &109452



LEGEND ORT: Open Road Tolling

CURRENT FARE STRUCTURE*

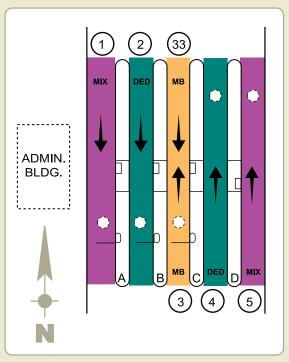
Axles	SUNPASS
2	\$0.50
3	\$0.75
4	\$1.00
5	\$1.25
Additional	\$0.25

^{*} Actual toll rate varies based on traffic density.

A-12 Appendix A FY 2014 Annual Report

GARCON POINT BRIDGE

GARCON POINT BRIDGE - PLAZA NO. 101900



LEGEND

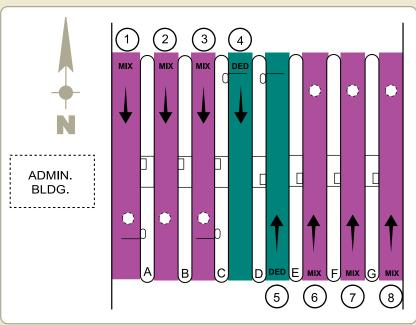
DED: Dedicated SunPass Lane
MB: Manual Booth Lane
MIX: Manual Booth and SunPass Lane

CURRENT FARE STRUCTURE

AXLES	SUNPASS AND CASH
2	\$3.75
3	\$7.50
4	\$11.25
5	\$15.00
ADDITIONA	L \$3.75

MID-BAY BRIDGE

MID-BAY BRIDGE - PLAZA NO. 101800



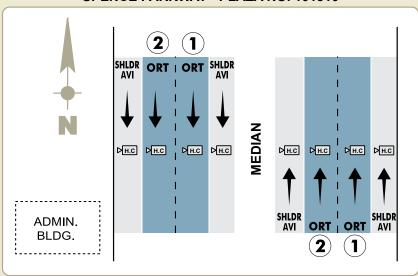
LEGEND

DED: Dedicated SunPass Lane
MIX: Manual Booth and SunPass Lane

CURRENT FARE STRUCTURE

AXLES	SUNPASS	CASH
2	\$2.00	\$3.00
3	\$6.00	\$6.00
4	\$9.00	\$9.00
5	\$12.00	\$12.00
ADDITIONAL	\$3.00	\$3.00

SPENCE PARKWAY - PLAZA NO. 101810



LEGEND

DED: Dedicated SunPass Lane
MIX: Manual Booth and SunPass Lane
ORT: Open Road Tolling Lane

CURRENT FARE STRUCTURE

AXLES	SUNPASS	TOLL-BY-PLATE
2	\$1.00	\$1.50
3	\$3.00	\$3.00
4	\$4.50	\$4.50
5	\$6.00	\$6.00
ADDITIONAL	\$1.50	\$1.50

A-14 Appendix A FY 2014 Annual Report