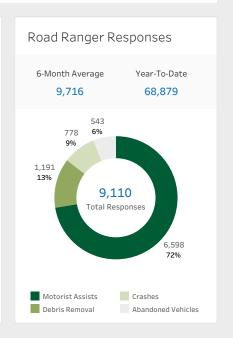




Walk-In Center				
6-Month Average 11,967	Year-To-Date 85,543			
	Walk-In Center Visits	Percentage		
Boca Raton	3,535	30%		
Ocoee	2,549	22%		
Miami	1,967	17%		
Tampa	1,108	10%		
Pinellas Bayway	982	8%		
Mid-Bay Bridge	666	6%		
Snapper Creek	552	5%		
Garcon Point Bridge	206	2%		

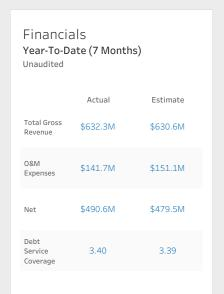
Safety FY2020	0												
	Jul	Aug	Sep	Oct	Nov	Dec	Jan	Feb	Mar	Apr	May	Jun	Year- To-Date Totals
Wrong Way Driving Detections	12	5	13	10	14	7	4						65
Cable Barrier Interventions	3	8	8	9	3	9	9						49
Guardrail Interventions	112	142	67	106	79	101	64						671
Total	127	155	88	125	96	117	77						785





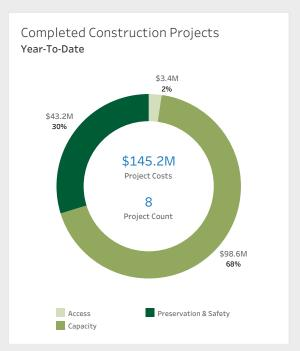












Major Construction Projects - Nearing Completion							
Project Description	County	Estimated Completion Date	Contracted Cost				
Turnpike Extension Widening (SW 288th St. to SW 216th St.)	Miami-Dade	Spring 2020	\$69.8M				
Turnpike Extension Widening (Eureka Dr. to Kendall Dr.)	Miami-Dade	Spring 2020	\$145.2M				
Turnpike Mainline Improvement (MP 269-273)	Lake	Spring 2020	\$12.0M				
Turnpike Mainline/I-75 Interchange (Wildwood)	Sumter	Spring 2020	\$68.4M				
Turnpike Mainline/Sunrise Blvd. Interchange	Broward	Summer 2020	\$49.3M				
Beachline West (SR 528) Widening (MP 4-8)	Orange	Summer 2020	\$31.8M				
Beachline East (SR 528) Resurfacing	Orange	Summer 2020	\$18.7M				
Turnpike Mainline Resurfacing & Roadside Improvements	Osceola	Summer 2020	\$27.8M				
Turnpike Extension Widening (SW 72nd St. to Bird Rd.)	Miami-Dade	Summer 2020	\$54.3M				