Refunding Issue - Book-Entry Only

This Official Statement has been prepared by the Division of Bond Finance to provide information about the 2023A Bonds. Selected information is presented on this cover page for the convenience of the reader. *To make an informed decision, a prospective investor should read this Official Statement in its entirety.* Unless otherwise indicated, capitalized terms have the meanings given in Appendices E, F, and G.



\$174,685,000 STATE OF FLORIDA Department of Transportation Turnpike Revenue Refunding Bonds Series 2023A



Dated: Date of Delivery **Due:** July 1, as shown on the inside cover

Bond Ratings AA (stable outlook) | Fitch Ratings

Aa2 (stable outlook) | Moody's Investors Service AA (stable outlook) | S&P Global Ratings

Tax Status In the opinion of Bond Counsel, interest on the 2023A Bonds is excluded from gross income for federal income tax

purposes. Interest on the 2023A Bonds is not an item of tax preference for purposes of the federal alternative minimum tax imposed on individuals. In the case of the alternative minimum tax imposed by Section 55(b)(2) of the Code on applicable corporations (as defined in Section 59(k) of the Code), interest on the 2023A Bonds is not excluded from the determination of adjusted financial statement income. The 2023A Bonds and the income thereon are not subject to taxation under the laws of the State of Florida, except estate taxes and taxes under Chapter 220, Florida Statutes, on interest, income, or profits on debt obligations owned by corporations, as defined therein. See

"TAX MATTERS" and "Appendix H – Form of Approving Opinion of Bond Counsel" herein.

Redemption The 2023A Bonds maturing on and after July 1, 2034, are subject to optional redemption as provided herein. See

"REDEMPTION PROVISIONS" herein.

Security The 2023A Bonds are payable from Net Revenues of the Turnpike System and certain other funds held under the

Resolution. The 2023A Bonds are not a general obligation of the State of Florida, and the full faith and credit of the State of Florida is not pledged to payment of the 2023A Bonds. See "SECURITY FOR THE BONDS"

herein for more complete information.

Lien Priority The lien of the 2023A Bonds on the Net Revenues is a first lien on such revenues and will be on a parity with the

Outstanding Bonds and any subsequently issued Additional Bonds. The aggregate principal amount of Bonds which

will be Outstanding subsequent to the issuance of the 2023A Bonds is \$3,266,605,000.

Additional Bonds Additional Bonds payable on a parity with the 2023A Bonds and the Outstanding Bonds may be issued if historical

and projected Net Revenues are at least 120% of the Annual Debt Service Requirement and the Maximum Annual

Debt Service in specified years. Additional statutory limitations also apply. See "ADDITIONAL BONDS" herein.

Purpose Proceeds of the 2023A Bonds will be used to refund a portion of the Outstanding State of Florida, Department of

Transportation Turnpike Revenue Refunding Bonds, Series 2013A, and the Outstanding State of Florida, Department of Transportation Turnpike Revenue Bonds, Series 2013C, and to pay costs of issuance as more fully described in

"THE REFUNDING PROGRAM" herein.

Interest Payment Dates January 1 and July 1, commencing July 1, 2023.

Record Dates June 15 and December 15.

Form/ Denomination The 2023A Bonds will initially be registered in the name of Cede & Co., as nominee of The Depository Trust

Company, New York, New York ("DTC"). Individual purchases will be made in book-entry form only through Direct Participants (defined herein) in denominations of \$1,000 and integral multiples thereof. Purchasers of the 2023A

Bonds will not receive physical delivery of the 2023A Bonds.

Closing/ Settlement It is anticipated that the 2023A Bonds will be available for delivery through the facilities of DTC in New York, New

York on April 11, 2023.

Bond Registrar/ Paying Agent U.S. Bank Trust Company, National Association, Orlando, Florida

Bond Counsel Greenberg Traurig, P.A., Miami, Florida.

Issuer Contact/ Website Division of Bond Finance, phone: (850) 488-4782, email: bond@sbafla.com, website: www.sbafla.com/bond

Maturity Structure The 2023A Bonds will mature on the dates and bear interest at the rates set forth on the inside front cover.

MATURITY STRUCTURE

Initial CUSIP ©	Due Date	Principal Amount	Interest <u>Rate</u>	Yield*	First Optional Redemption Date and Price
343137 QR9	July 1, 2024	\$28,555,000	5.00%	2.50%	
343137 QS7	July 1, 2025	30,065,000	5.00	2.56	-
343137 QT5	July 1, 2026	12,775,000	5.00	2.47	-
343137 QU2	July 1, 2027	4,000,000	5.00	2.42	-
343137 QV0	July 1, 2028	4,200,000	5.50	2.40	-
343137 QW8	July 1, 2029	4,430,000	5.00	2.41	-
343137 QX6	July 1, 2030	4,650,000	5.00	2.42	-
343137 QY4	July 1, 2031	4,880,000	5.00	2.44	-
343137 QZ1	July 1, 2032	5,125,000	5.00	2.45	-
343137 RA5	July 1, 2033	5,385,000	5.00	2.50	-
343137 RB3	July 1, 2034**	5,650,000	5.00	2.65	July 1, 2033 @ 100%
343137 RC1	July 1, 2035**	5,935,000	5.00	2.78	July 1, 2033 @ 100
343137 RD9	July 1, 2036**	6,235,000	5.00	2.94	July 1, 2033 @ 100
343137 RE7	July 1, 2037**	6,545,000	5.00	3.11	July 1, 2033 @ 100
343137 RF4	July 1, 2038**	6,870,000	5.00	3.23	July 1, 2033 @ 100
343137 RG2	July 1, 2039**	7,215,000	5.00	3.27	July 1, 2033 @ 100
343137 RH0	July 1, 2040**	7,575,000	4.00	3.90	July 1, 2033 @ 100
343137 RJ6	July 1, 2041**	7,880,000	4.00	3.95	July 1, 2033 @ 100
343137 RK3	July 1, 2042**	8,195,000	4.00	3.98	July 1, 2033 @ 100
343137 RL1	July 1, 2043	8,520,000	4.00	4.03	July 1, 2033 @ 100

^{*} Yield information provided by the Underwriter.

** The yields on these maturities are calculated to a 100% call on the first optional redemption date of July 1, 2033.

[©] Copyright 2023 CUSIP Global Services (CGS). CGS is managed by FactSet Research Systems, Inc., on behalf of the American Bankers Association. CUSIP is a registered trademark of the American Bankers Association. CUSIP data herein is provided by CGS and is not intended to create a database and does not serve in any way as a substitute for CGS.

The State of Florida has not authorized any dealer, broker, salesman or other person to give any information or to make any representations, other than those contained in this Official Statement, and if given or made, such other information or representations must not be relied on. Certain information herein has been obtained from sources other than records of the State of Florida which are believed to be reliable but is not guaranteed as to accuracy or completeness by and is not to be construed as a representation by the State of Florida. The information and expressions of opinion herein are subject to change without notice, and neither the delivery of this Official Statement nor any sale made hereunder will, under any circumstances, create any implication that there has been no change in the affairs of the State of Florida since the date hereof. This Official Statement does not constitute an offer to sell or the solicitation of an offer to buy, nor will there be any sale of the 2023A Bonds by any person in any jurisdiction in which it is unlawful for such person to make such an offer, solicitation, or sale.

STATE OFFICIALS

GOVERNING BOARD OF THE DIVISION OF BOND FINANCE

GOVERNOR RON DESANTIS Chairman

ATTORNEY GENERAL ASHLEY MOODY Secretary CHIEF FINANCIAL OFFICER
JIMMY PATRONIS
Treasurer

COMMISSIONER OF AGRICULTURE

WILTON SIMPSON

J. BEN WATKINS III

Director
Division of Bond Finance

JARED W. PERDUE, P.E.

Secretary
Department of Transportation

LAMAR TAYLOR

Interim Executive Director and CIO State Board of Administration of Florida

CONSULTANTS TO THE STATE OF FLORIDA DEPARTMENT OF TRANSPORTATION

AECOM Technical Services, Inc.

Traffic Engineers
New York, New York

ATKINS and HNTB

General Consulting Engineers
Orlando, Florida

BOND COUNSEL

Greenberg Traurig, P.A. Miami, Florida



TABLE OF CONTENTS

	Page
INTRODUCTION	
AUTHORITY FOR THE ISSUANCE OF THE 2023A BONDS	
General Legal Authority	
Division of Bond Finance	
State Board of Administration of Florida	
Florida Transportation Commission	
Department of Transportation	
Florida Turnpike Enterprise	
Administrative Approval	
DESCRIPTION OF THE BONDS	
REDEMPTION PROVISIONS	
Optional Redemption	
Notice of Redemption	
THE REFUNDING PROGRAM	
Sources and Uses of Funds	
Application of the 2023A Bond Proceeds	
SECURITY FOR THE BONDS	
Pledge of Revenues	
Flow of Funds	
Application of Revenues	6
Payment of Cost of Operation and Cost of Maintenance from the STTF	6
Debt Service Reserve Account.	
2023A Bonds Not Secured by the Debt Service Reserve Account	
Turnpike Debt Management Policy	
Junior Lien Obligations	
ADDITIONAL BONDS	
Issuance of Additional Bonds	
Planned Near-Term Bond Issues	
TOLLS	11
Toll Covenant	
Toll Rate Adjustments	
Methods of Toll Collection	
Historical Toll Transactions	
Historical Operating Revenue	
THE TURNPIKE SYSTEM	
The Existing Turnpike System	
Projects	
Project Development Process	
Insurance on Turnpike System	
Competing Facilities	
TURNPIKE SYSTEM FINANCIAL DATA	
Historical Summary of Net Position Data	
Historical Summary of Revenues, Expenses and Changes in Net Position	
Discussion and Analysis for Fiscal Years 2021 and 2022	
Historical Summary of Revenues, Expenses and Debt Service Coverage	
Projected Revenues, Expenses, and Debt Service Coverage	
Impact of Hurricane Ian	
SCHEDULE OF DEBT SERVICE	
PROVISIONS OF STATE LAW	
Bonds Legal Investment for Fiduciaries	
Negotiability	
TAX MATTERS	
Opinion of Bond Counsel	
Federal Tax Requirements	
Original Issue Premium and Discount	
Information Reporting and Backup Withholding	
State Taxes	
INDEPENDENT AUDITORS	27

MISCELLANEOUS	
Variable Rate Debt and Derivatives	28
Verification of Mathematical Calculations	28
Investment of Funds	28
Bond Ratings	29
Environmental Risk Factors	29
Information Technology Security	31
Litigation	
Legal Matters	32
Continuing Disclosure	32
Underwriting	33
Execution of Official Statement	33
	Page
	<u></u>
APPENDIX A – Traffic and Earnings Report	A-1
APPENDIX A – Traffic and Earnings Report	A-1 B-1
APPENDIX A – Traffic and Earnings Report	A-1 B-1
APPENDIX B - [Reserved]	A-1 B-1 C-1
APPENDIX B - [Reserved]	A-1 B-1 C-1
APPENDIX B - [Reserved]	A-1B-1C-1D-1E-1
APPENDIX B - [Reserved]	A-1B-1C-1D-1E-1F-1
APPENDIX B - [Reserved]	A-1C-1D-1F-1F-1F-1
APPENDIX B - [Reserved]	A-1C-1D-1F-1F-1F-1

OFFICIAL STATEMENT Relating to

\$174,685,000

STATE OF FLORIDA

Department of Transportation Turnpike Revenue Refunding Bonds Series 2023A

For definitions of capitalized terms not defined in the text hereof, see Appendices E, F, and G.

INTRODUCTION

This Official Statement sets forth information relating to the sale and issuance of the \$174,685,000 State of Florida, Department of Transportation Turnpike Revenue Refunding Bonds, Series 2023A (the "2023A Bonds"), dated the date of delivery thereof, by the Division of Bond Finance of the State Board of Administration of Florida (the "Division").

Proceeds of the 2023A Bonds will be used to refund a portion of the Outstanding State of Florida, Department of Transportation Turnpike Revenue Refunding Bonds, Series 2013A, and the Outstanding State of Florida, Department of Transportation Turnpike Revenue Bonds, Series 2013C, and to pay costs of issuance, as detailed in "THE REFUNDING PROGRAM" herein.

The 2023A Bonds will be solely payable from the Net Revenues of the Turnpike System. The lien of the 2023A Bonds on the Net Revenues is on parity with the lien of the Outstanding Bonds, as described in "DESCRIPTION OF THE BONDS" herein. The aggregate principal amount of Bonds that will be Outstanding subsequent to the issuance of the 2023A Bonds is \$3,266,605,000. The 2023A Bonds are not secured by the full faith and credit of the State of Florida. See "SECURITY FOR THE BONDS" herein.

This Official Statement speaks only as of its date, and the information contained herein is subject to change. Any statements made in this Official Statement which involve opinions or estimates, whether or not expressly stated, are set forth as such and not as representations of fact. No representation is made that any of the opinions or estimates will be realized. To make an informed decision, a full review should be made of the entire Official Statement. The descriptions of the 2023A Bonds and the documents authorizing and securing the same do not purport to be comprehensive or definitive. All references to and descriptions of such documents are qualified by reference to the actual documents. Any addresses of or links to websites, which are contained herein, are not incorporated into this Official Statement and are given for convenience only. Copies of such documents may be obtained from the Division. Requests for additional information may be made to the Division at:

Division of Bond Finance

Phone: (850) 488-4782 (850) 413-1315 Fax: bond@sbafla.com Email: P. O. Box 13300 Mail:

Tallahassee, Florida 32317-3300

www.sbafla.com/bond Website:

Certain statements contained in this Official Statement (including the Appendices hereto) reflect not historical facts but forecasts and constitute "forward-looking statements." No assurance can be given that the future results discussed herein will be achieved, and actual results may differ materially from the forecasts described herein. In this respect, the words "estimate," "forecast," "project," "anticipate," "expect," "intend," "believe," "budget" and similar expressions are intended to identify forward-looking statements. All projections, forecasts, assumptions and other forward-looking statements in this Official Statement are expressly qualified in their entirety by the cautionary statement set forth above. Estimates are based on information available at the time of the estimates. Such estimates are subject to revision as additional information becomes available. Also, estimates are subject to risks and uncertainties which may cause results to differ materially from those estimates set forth herein. No assurance is given that actual results will not differ materially from the estimates provided herein.

AUTHORITY FOR THE ISSUANCE OF THE 2023A BONDS

General Legal Authority

The 2023A Bonds are being issued by the Division on behalf of the State of Florida Department of Transportation (the "Department") pursuant to Article VII, Section 11(d) of the Florida Constitution; the State Bond Act (Sections 215.57 through 215.83, Florida Statutes), and the Florida Turnpike Enterprise Law (Sections 338.22–338.241, Florida Statutes) (collectively, the "Act"); and other applicable provisions of law.

Article VII, Section 11(d) of the Florida Constitution provides that revenue bonds payable solely from funds derived directly from sources other than State tax revenues may be issued by the State of Florida or its agencies, without a vote of the electors, to finance or refinance capital projects. Section 215.59(2), Florida Statutes, authorizes the Division to issue revenue bonds pursuant to Article VII, Section 11(d) of the Florida Constitution, and Section 338.227(3), Florida Statutes, authorizes the Division to issue such revenue bonds on behalf of the Department to finance or refinance the cost of Florida Turnpike System projects, subject to specific legislative authorization. Additionally, Section 215.79, Florida Statutes, authorizes the Division to issue refunding bonds to refund any outstanding revenue bonds.

Division of Bond Finance

The Division is a public body corporate created pursuant to the State Bond Act and is authorized to issue bonds on behalf of the State and its agencies. The Governing Board of the Division (the "Governing Board") is composed of the Governor, as Chairman, and the Cabinet of the State of Florida, consisting of the Attorney General, as Secretary, the Chief Financial Officer, as Treasurer, and the Commissioner of Agriculture. The Director serves as an assistant secretary of the Governing Board and directs the day-to-day operations of the Division, including the issuance of bonds.

State Board of Administration of Florida

The State Board of Administration of Florida (the "Board") was created under Article IV, Section 4 of the Florida Constitution, as revised in 1968 and subsequently amended, and succeeds to all the power, control and authority of the state board of administration established pursuant to Article IX, Section 16 of the Florida Constitution of 1885. It will continue as a body at least for the life of Article XII, Section 9(c) of the Florida Constitution. The Board is composed of the Governor, as Chairman, the Chief Financial Officer, and the Attorney General. Under the State Bond Act, the Board determines the fiscal sufficiency of all bonds proposed to be issued by the State of Florida and its agencies. It also acts as the fiscal agent of the Department in administering various funds and accounts established pursuant to the Resolution. See "SECURITY FOR THE BONDS – Flow of Funds" herein for a more detailed description of the funds and accounts managed by the Board.

Florida Transportation Commission

The Florida Transportation Commission (the "Commission") is the statutorily-created oversight board of the Department. It consists of nine members appointed by the Governor, subject to confirmation by the Senate, who serve staggered four-year terms. The Commission's mission is to provide policy guidance on transportation issues of statewide importance and by maintaining public accountability for the Department and other statutorily specified transportation authorities. The Commission reviews major transportation policy initiatives or revisions submitted by the Department; provides recommendations on major transportation policy to the Governor and State legislature; and reviews the performance, work program, financial status, budget requests, and long-range plans of the Department.

Department of Transportation

The Department is an executive branch State agency created pursuant to Article IV, Section 6 of the Florida Constitution and Section 20.23, Florida Statutes. The Department operates under the Florida Transportation Code (as defined in Section 334.01, Florida Statutes), which sets forth the Department's role in the planning and development of an integrated, balanced statewide transportation system guided by the principals of preserving the existing transportation infrastructure, enhancing Florida's economic competitiveness, and improving travel choices to ensure mobility. In addition to the Florida Transportation Code, the Department is governed by the Florida Turnpike Enterprise Law (Sections 338.22-338.241, Florida Statutes), which authorizes the Department to acquire, construct, maintain, and operate limited access toll highways and associated feeder roads and other structures as part of the Florida Turnpike System (the "Turnpike System" or the "System").

The head of the Department is the Secretary of Transportation, who is nominated by the Commission, appointed by the Governor, and confirmed by the State Senate. The Department is a decentralized agency, with a Central Office, seven

District Offices (each with its own Secretary), the Turnpike Enterprise, and the Florida Rail Enterprise. Each of the District Secretaries and the Chief Executive Officer of the Turnpike Enterprise sit on the Executive Board of the Department.

Florida Turnpike Enterprise

The Florida Turnpike Enterprise (the "Turnpike Enterprise" or the "Enterprise") operates the System pursuant to the Florida Turnpike Enterprise Law. Previously, some of the original portions of the System were constructed and managed by the Florida State Turnpike Authority, which was created in 1953 and incorporated into the Department in 1969, at which time and the Department succeeded to all the powers, properties and assets of the Florida State Turnpike Authority. Subsequently, in 1994, the Turnpike District, one of eight Department District Offices, was created to manage the System. Chapter 2002-20, Laws of Florida, reorganized the Turnpike District into the Enterprise. Since 2002, the System, which remains an asset of the Department, has been operated by the Enterprise as a business unit within the Department. In addition to creating the Enterprise to operate the System, Chapter 2002-20, Laws of Florida, incorporated the Department's Office of Toll Operations into the Enterprise. The Enterprise collects Tolls for the System as well as 11 Department-owned facilities and one Department-operated facility. See "TOLLS – Methods of Toll Collection" herein for additional information. While the Enterprise is a business unit of the Department, it has the autonomy and flexibility to pursue innovations and best practices found in the private sector and apply those to the System to improve cost-effectiveness and timeliness in project delivery, increase System revenues, expand the System's capital program capability, and improve quality of service to its customers, while protecting Bondholders and preserving, expanding, and improving the System.

Nicola Liquori serves as the Chief Executive Officer and Executive Director of the Enterprise. Prior to her appointment, Ms. Liquori served as the Chief Executive Officer for the Central Florida Rail Systems/Sun Rail; she also previously served as the Deputy Executive Director and Chief Financial Officer of the Enterprise. The Chief Executive Officer of the Enterprise and seven-member leadership team made up of the Chief Financial Officer, the Director of Transportation Development, the Director of Transportation Operations, the Director of Communications – Marketing, the Director of Administration, the Director of Toll Operations, and the Chief Counsel oversee the Enterprise's operation of the System and Department-owned and operated Toll facilities. The Enterprise is organized into six functional program areas as follows:

Program Area

Finance, Procurement, Business Development and Concessions Production and Planning Highway Operations, Construction, and Maintenance Communications and Marketing Administration Toll Systems and Customer Toll Operations

Office

Chief Financial Officer
Director of Transportation Development
Director of Transportation Operations
Director of Communications – Marketing
Director of Administration
Director of Toll Operations

Administrative Approval

The Governing Board authorized the issuance of various Series of State of Florida, Department of Transportation Turnpike Revenue Bonds (the "Bonds") by a resolution, the Authorizing Resolution, adopted on October 25, 1988, as amended and restated on May 17, 2005, a copy of which is attached hereto as Appendix E, and as further amended by the Forty-eighth Supplemental Resolution, adopted on December 4, 2018, a copy of which is attached hereto as Appendix F (collectively, "Resolution").

The Department, by a resolution dated August 10, 2022, requested the Division to issue the 2023A Bonds. The Governing Board authorized the issuance and competitive sale of the 2023A Bonds by the Fifty-eighth Supplemental Resolution, adopted on August 23, 2022, a copy of which is attached hereto as Appendix G. The Board approved the fiscal sufficiency of the 2023A Bonds by a resolution adopted on August 23, 2022.

DESCRIPTION OF THE BONDS

The 2023A Bonds and the interest payable thereon are obligations of the Department, secured by and payable solely from a first lien pledge of the Net Revenues of the System on a parity with the Outstanding State of Florida, Department of Transportation Turnpike Revenue and Revenue Refunding Bonds, Series 2012A through 2022C. See "SECURITY FOR THE BONDS" herein for additional information.

The 2023A Bonds are being issued as fully registered bonds in the denomination of \$1,000 or integral multiples thereof. The 2023A Bonds will be dated the date of delivery thereof and will mature as set forth on the inside front cover. The 2023A Bonds are being issued as fully registered bonds in the denomination of \$1,000 or integral multiples thereof. The 2023A Bonds will be dated the date of delivery thereof and will mature as set forth on the inside front cover. Interest is payable on

July 1, 2023, for the period from the date of delivery thereof to July 1, 2023, and semiannually thereafter on January 1 and July 1 of each year, until maturity or redemption. Interest on the 2023A Bonds will be calculated on the basis of a 360-day year consisting of twelve 30-day months.

The 2023A Bonds will initially be issued exclusively in "book-entry" form. Ownership of one 2023A Bond for each maturity (as set forth on the inside front cover), each in the aggregate principal amount of such maturity, will be initially registered in the name of "Cede & Co." as registered owner and nominee for The Depository Trust Company, New York, New York ("DTC"), which will act as securities depository for the 2023A Bonds. Individual purchases of the 2023A Bonds will be made in book-entry form only, and the purchasers will not receive physical delivery of the 2023A Bonds or any certificate representing their beneficial ownership interest in the 2023A Bonds. See Appendix J, "Provisions for Book-Entry Only System or Registered Bonds" for a description of DTC, certain responsibilities of DTC, the Department, and the Bond Registrar/Paying Agent, and the provisions for registration and registration for transfer of the 2023A Bonds if the book-entry only system of registration is discontinued.

REDEMPTION PROVISIONS

Optional Redemption

The 2023A Bonds maturing in the years 2024 through 2033, both inclusive, are not subject to optional redemption prior to their stated dates of maturity. The 2023A Bonds maturing in 2034 and thereafter are redeemable prior to their stated dates of maturity, without premium, at the option of the Division (i) in part, by maturities to be selected by the Division, and by lot within a maturity if less than an entire maturity is to be redeemed, or (ii) as a whole, on July 1, 2033, or on any date thereafter, at the principal amount of the 2023A Bonds so redeemed, together with interest accrued to the date of redemption.

Notice of Redemption

Notices of redemption of 2023A Bonds or portions thereof will be mailed at least 30 days prior to the date of redemption to Registered Owners of record as of 45 days prior to the date of redemption. Such notices of redemption will specify the serial numbers of the 2023A Bonds to be redeemed, if less than all, the redemption price, the date fixed for redemption, and the place for presentation, and will state that interest on the 2023A Bonds called for redemption will cease to accrue upon the redemption date.

Failure to give any required notice of redemption as to any particular 2023A Bonds will not affect the validity of the call for redemption of any 2023A Bonds in respect of which no such failure has occurred. Any notice mailed as provided in the Resolution will be conclusively presumed to have been given, whether or not the Registered Owner receives the notice.

THE REFUNDING PROGRAM

A portion of the proceeds derived from the sale of the 2023A Bonds, together with other legally available moneys, will be used to refund the State of Florida, Department of Transportation Turnpike Revenue Refunding Bonds, Series 2013A, maturing in the years 2024 and 2025 in the outstanding principal amount of \$38,445,000 (the "Refunded 2013A Bonds") and the State of Florida, Department of Transportation Turnpike Revenue Bonds, Series 2013C, maturing in the years 2024 through 2043 in the outstanding principal amount of \$167,225,000 (the "Refunded 2013C Bonds," and together with the Refunded 2013A Bonds, the "Refunded Bonds"). This refunding is being effectuated to achieve debt service savings.

Simultaneously with the delivery of the 2023A Bonds, the Department will cause to be deposited a portion of the proceeds of the 2023A Bonds, along with other legally available moneys, into an irrevocable escrow account (the "Escrow Deposit Trust Fund") under an agreement (the "Escrow Deposit Agreement") to be entered into among the Department, the Division, and the Board (the latter, the "Escrow Agent"). The Escrow Agent will invest those moneys in direct obligations of, or obligations the principal of and interest on which are unconditionally guaranteed by, the United States of America (the "Defeasance Obligations"); or other legally authorized investments. For additional information about the Debt Service Reserve Account, see "SECURITY FOR THE BONDS – Debt Service Reserve Account" herein. The Escrow Deposit Trust Fund will be funded in an amount which, together with interest on the Defeasance Obligations, will be sufficient to redeem the Refunded Bonds on the redemption date. The Refunded Bonds will be considered to be legally defeased, will no longer have any claim upon the Net Revenues of the Turnpike System, and will have a claim only upon the Escrow Deposit Trust Fund.

The Refunded Bonds will be called for redemption, by separate redemption notice, on July 1, 2023, at a redemption price equal to the principal amount thereof with interest due thereon through the redemption date. No funds held in the Escrow Deposit Trust Fund will be available to pay debt service on the 2023A Bonds.

Sources and Uses of Funds

Sources of Funds:	0154 (05 000
Par Amount of 2023A Bonds	\$174,685,000
Net Original Issue Premium	15,873,558
Sinking Fund Accrual	2,371,108
Reserve Release	15,976,833
Total Sources	\$208,906,499
Uses of Funds:	
Deposit to the Escrow Deposit Trust Fund	\$208,340,198
Underwriter's Discount	250,523
Cost of Issuance	<u>315,778</u>
Total Uses	\$208,906,499

Application of the 2023A Bond Proceeds

Upon receipt of the proceeds of the 2023A Bonds, and after reserving an amount sufficient to pay all Costs of Issuance, including a reasonable service charge for the services of the Division, and accrued interest, if any, the Division will transfer all remaining proceeds to the Board for deposit into the Escrow Deposit Trust Fund. After the redemption of the Refunded Bonds, any excess moneys not used for such purpose will be transferred to the Sinking Fund and shall be used for any purpose for which moneys may be legally used from such fund.

SECURITY FOR THE BONDS

The 2023A Bonds will be secured by a pledge of and a first lien on, and will be payable solely from, the Net Revenues of the Turnpike System on a parity with the Outstanding Bonds and any Additional Bonds hereafter issued. See "ADDITIONAL BONDS" below for a discussion of the terms, restrictions, and conditions on the issuance of Additional Bonds pursuant to the Resolution. The aggregate principal amount of Bonds that will be Outstanding subsequent to the issuance of the 2023A Bonds is \$3,266,605,000.

Pledge of Revenues

The Resolution defines Net Revenues as the revenues derived from the operation of the System after deducting the Cost of Operation and Cost of Maintenance. The Department has covenanted to pay all costs of operation and maintenance of the System from the State Transportation Trust Fund ("STTF"), in effect making 100% of System Gross Revenues available for debt service. The System's costs of operation and maintenance paid from the STTF are to be reimbursed from the Turnpike General Reserve Fund only after provision has been made for payment of debt service and other amounts required with respect to the Bonds. See "SECURITY FOR THE BONDS – Payment of Costs of Operation and Maintenance from the STTF" herein.

The 2023A Bonds are "revenue bonds" within the meaning of Article VII, Section 11(d), of the Florida Constitution, and are payable solely from funds derived directly from sources other than State tax revenues. The 2023A Bonds do not constitute a general obligation or indebtedness of the State of Florida or any of its agencies or political subdivisions and will not be a debt of the State of Florida or of any agency or political subdivision thereof, and the full faith and credit of the State is not pledged to the payment of the principal of, premium, if any, or interest on the 2023A Bonds. The issuance of the 2023A Bonds does not, directly or indirectly or contingently obligate the State of Florida to use State funds, other than the Net Revenues of the System, to levy or to pledge any form of taxation whatsoever or to make any appropriation for payment of the principal of, premium, if any, or interest on the 2023A Bonds.

Flow of Funds

The Resolution establishes certain funds and accounts, as follows: (i) the "Revenue Fund", (ii) the "Operation and Maintenance Fund" (consisting of the "Cost of Operation Account" and the "Cost of Maintenance Account"); (iii) the "Sinking Fund" (consisting of the "Interest Account," the "Principal Account," the "Bond Amortization Account," the "Debt Service Reserve Account," and the "Bond Redemption Account"); (iv) the "Renewal and Replacement Fund," or "R&R Fund;" (v) the "Operation and Maintenance Reserve Fund;" (vi) the "General Reserve Fund;" and (vii) the "Rebate Fund." All Revenues are deposited daily into a special account in one or more depositories (the "Collection Account"). At least weekly the Department transfers all moneys in the Collection Account to the Board for deposit into the Revenue Fund. Except for the Operation and Maintenance Fund and the Operation and Maintenance Reserve Fund, such funds and accounts constitute trust funds for the purposes provided in the Resolution, and the Registered Owners of the Bonds have a lien on all moneys in such funds and

accounts until applied as provided therein. See "MISCELLANEOUS – Investment of Funds" below for a discussion of the investment of such funds by the Board.

Application of Revenues

The Resolution provides that on the 15th day of each month, Revenues deposited in the Revenue Fund shall be deposited, to the extent necessary, in the following funds and accounts and applied as described below.

Revenues are first deposited into the Operation and Maintenance Fund in amounts equal to 1/12th of the Cost of Operation and 1/12th of the Cost of Maintenance. By July 2022, the Department had made sufficient deposits in the Cost of Operation Account and Cost of Maintenance Accounts equal to 1/12th of the budgeted Cost of Operation and 1/12th of the budgeted Cost of Maintenance for Fiscal Year 2023, respectively. Because the Costs of Operation and Maintenance are to be paid from the STTF in accordance with the Covenant, as defined below, instead of from the Operation and Maintenance Fund, the moneys on deposit in the Operation and Maintenance Fund will not need to be drawn down and no additional Revenues will be deposited therein. See "SECURITY FOR THE BONDS – Payment of Costs of Operation and Maintenance from the STTF" below for a discussion of the payment of the Cost of Operation and the Cost of Maintenance by the Department pursuant to the Covenant.

Next, Revenues are deposited into the Interest Account in the Sinking Fund, in an amount equal to 1/6th of the interest payable on the Bonds on the next Interest Payment Date and into the Principal Account in the Sinking Fund in an amount equal to 1/12th of the principal amount of Serial Bonds maturing on the next annual maturity date, and into the Bond Amortization Account in such amounts as may be required for the payment of Term Bonds in such Fiscal Year. No distinction or preference exists in the use of the moneys on deposit in the Sinking Fund for payment into the Interest Account, the Principal Account and the Bond Amortization Account, as such accounts are on a parity with each other as to payment from the Sinking Fund. Any deficiencies in these accounts will be restored from the first Net Revenues available to the Department.

Revenues are then deposited into each subaccount in the Debt Service Reserve Account to the extent necessary to maintain an amount equal to the Debt Service Reserve Requirement established for the Bonds in each such subaccount. See "SECURITY FOR THE BONDS – Debt Service Reserve Account" below for a discussion on the amount of this requirement.

Thereafter, Revenues are deposited in the Renewal and Replacement Fund to the extent necessary to pay 1/12th of the amount certified by the Consulting Engineer for the current Fiscal Year as being necessary for the purposes of the Renewal and Replacement Fund. The Department may withdraw and transfer to any other fund any excess amount certified by the Consulting Engineer as not being necessary for the purposes of the Renewal and Replacement Fund. Moneys in the Renewal and Replacement Fund are used to pay the cost of replacement or renewal of capital assets or facilities of the Turnpike System, or extraordinary repairs of the Turnpike System, excluding non-Toll roads other than Feeder Roads. The moneys in the Renewal and Replacement Fund may be deposited into the Interest Account, Principal Account, and Bond Amortization Account only when the moneys in the Revenue Fund and the Debt Service Reserve Account are insufficient therefor.

Subsequently, Revenues are deposited into the Operation and Maintenance Reserve Fund to the extent necessary to maintain an amount on deposit therein of at least equal to 1/8th of the sum of the Cost of Operation and the Cost of Maintenance for the current Fiscal Year as set forth in the Annual Budget of the Department. Any moneys in the Operation and Maintenance Reserve Fund in excess of the amount required to be maintained therein may be transferred at the direction of the Department to the General Reserve Fund.

Lastly, the balance of any moneys remaining in the Revenue Fund not needed for the foregoing payments are deposited in the General Reserve Fund and applied by the Department for any lawful purpose; provided, however, that no such deposit may be made unless all payments described above, including any deficiencies for prior payments, have been made in full to the date of such deposits.

Payment of Cost of Operation and Cost of Maintenance from the STTF

Although the Resolution requires that moneys in the Revenue Fund first be applied to pay the Cost of Operation and Cost of Maintenance, the Department has covenanted and agreed to pay such Cost of Operation and Cost of Maintenance from the STTF (the "Covenant"), as authorized by Section 206.46(5), Florida Statutes. By its terms, the Covenant (i) is a contract enforceable by the Registered Owners; (ii) is not subject to repeal, impairment, or amendment which would materially and adversely affect the rights of Registered Owners; and (iii) may be amended only upon compliance with the procedures for amending the Resolution. The terms of the Covenant were approved as part of validation proceedings with respect to previously authorized Turnpike Revenue and Revenue Refunding Bonds. A copy of the Covenant is attached hereto as Appendix D.

Further, the State has covenanted that it will not repeal or impair or amend the statutory authorization for the Covenant in any manner that will materially and adversely affect the rights of Bondholders so long as Bonds are outstanding.

Pursuant to the Covenant, the Department pays all Cost of Operation and Cost of Maintenance directly from monies in the STTF. The Covenant requires that the STTF be reimbursed from moneys available in the General Reserve Fund, the last fund in the flow of funds, on a monthly basis. If there are insufficient monies in the General Reserve Fund to reimburse the STTF, the Department must take actions (including deferring projects and increasing Tolls) to increase available revenues. If such actions would adversely impact the security of the Registered Owners or the integrity of the System, the reimbursement obligation would become a debt of the Enterprise to the STTF, payable from the General Reserve Fund.

For Fiscal Year 2021, the Enterprise advanced \$125 million to the STTF, which will reduce its reimbursements to the STTF for payments made for Cost of Operation and Cost of Maintenance by \$25 million per year in each Fiscal Year from 2021 through 2025. These reductions to reimbursements to the STTF for payments made for Cost of Operation and Cost of Maintenance are not included in financial projections through Fiscal Year 2025 shown in "SECURITY FOR THE BONDS – Turnpike Operations and Maintenance ("O&M") Coverage from STTF" or "TURNPIKE SYSTEM FINANCIAL DATA – Projected Revenues, Expenses, and Debt Service Coverage" herein.

The STTF is funded by various transportation-related taxes, fees, fines, and surcharges, including motor fuel taxes and motor vehicle license taxes (collectively, the "State Tax Component"), as well as federal aid, interest earnings, and miscellaneous revenues. By law, a minimum of 15% of STTF receipts are reserved for public transportation projects. STTF receipts are available to pay the Cost of Operation and Cost of Maintenance only after payment of debt service and making loan repayments on certain non-Turnpike bond programs and costs of operation and maintenance on certain expressway systems (collectively, the "Prior Lien Obligations"). The list and amounts of Prior Lien Obligations are subject to revision but may never become so extensive as to impair the ability of the Department to pay the Cost of Operation and the Cost of Maintenance from the STTF pursuant to the Covenant.

The following table shows the STTF funds available to meet the Covenant. The Enterprise has prepared the prospective financial information set forth below to present the STTF funds available to meet the Covenant. The accompanying prospective financial information was not prepared with a view toward complying with the guidelines established by the American Institute of Certified Public Accountants with respect to prospective financial information, but, in the view of the Enterprise's management, was prepared on a reasonable basis, reflects the best currently available estimates and judgments, and presents, to the best of their knowledge and belief, the expected course of action and the expected future financial performance of the System. Neither the Enterprise's independent auditors, nor any other independent accountants have compiled, examined or performed any procedures with respect to the projected financial information contained in the following table. Additionally, the projections are statements of opinion and are subject to future events which may cause the actual results to differ materially from those set forth herein. Undue reliance should not be placed on these projections. No representation is made that the amounts of STTF receipts will be available or that the Prior Lien Obligations will not be revised in any projected Fiscal Year.

(Remainder of page intentionally left blank)

Turnpike Operations and Maintenance ("O&M") Coverage from STTF

(in millions of dollars)

	Fiscal Year	STTF Receipts <u>Available</u> ¹	Prior Lien Obligations ²	Available for Turnpike O&M	Turnpike O&M <u>Payments</u> ³	Turnpike O&M <u>Coverage</u>
Historical	2018	\$3,616.3	\$370.4	\$3,245.9	\$233.0	13.93x
	2019	3,776.9	490.8	3,286.1	238.3	13.79x
	2020	3,829.9	722.3	3,107.6	242.9	12.79x
	2021	3,959.3	598.4	3,360.9	252.5	13.31x
	2022	4,402.5	665.3	3,737.2	251.9	14.84x
Projected	2023	\$4,431.5	\$487.4	\$3,944.1	\$270.1	14.60x
	2024	4,643.2	572.6	4,070.5	275.6	14.76x
	2025	4,766.1	544.0	4,222.1	297.6	14.18x
	2026	4,807.0	541.2	4,265.8	304.3	14.02x
	2027	4,881.5	505.4	4,376.1	313.0	13.98x
	2028	4,962.1	535.8	4,426.3	321.9	13.75x

Source: Florida Turnpike Enterprise Finance Office.

Debt Service Reserve Account

Generally – The Resolution establishes a Debt Service Reserve Account and subaccounts therein to secure one or more Series of Bonds, to be funded at the discretion of the Director. Moneys deposited in the Debt Service Reserve Account may be used only for deposit into the Interest Account, Principal Account and Bond Amortization Account when the other moneys available for such purpose are insufficient therefor. Each subaccount is available to cure deficiencies in the Sinking Fund only with respect to the Series of Bonds for which it was established. The Resolution also allows one or more Reserve Account Credit Facilities to be deposited in the Debt Service Reserve Account in lieu of funding it with cash.

Debt Service Reserve Requirement – The Resolution establishes the Debt Service Reserve Requirement for each subaccount in the Debt Service Reserve Account as an amount determined by the Director that does not exceed the lesser of (i) 125% of the average Annual Debt Service Requirement for the then current and succeeding Fiscal Years; (ii) the Maximum Annual Debt Service; (iii) 10% of the aggregate of the original proceeds received from the initial sale of all Outstanding Bonds; or (iv) the maximum debt service reserve permitted with respect to Tax-Exempt obligations under the Internal Revenue Code, as amended, with respect to the Bonds for which subaccount has been funded. The Debt Service Reserve Requirement may be zero. As such, the Division may issue Bonds that are not secured by a subaccount in the Debt Service Reserve Account.

Debt Service Reserve Subaccount Securing the 2012A through 2021B Bonds – The Outstanding 2012A through 2021B Bonds are secured by a subaccount in the Debt Service Reserve Account (the "Subaccount"). The Subaccount is currently funded by cash and U.S. Treasury investments in the amount of approximately \$158.3 million. As a result of the refunding of the Refunded Bonds and reduction in the Annual Debt Service Requirement, the Debt Service Reserve Requirement will be reduced to approximately \$142.4 million, or approximately \$16.0 million less than the current funding level. These excess funds will be withdrawn from the Subaccount and deposited to the Escrow Deposit Trust Fund. The Resolution permits, but does not require, the reduction of the Debt Service Reserve Requirement to zero on the 2018A through 2021B Bonds, at which time the Registered Owners of such Bonds would no longer have any claim on the Subaccount. At this time, there are no plans to reduce the Debt Service Reserve Requirement for the 2018A through 2021B Bonds.

Amounts for Fiscal Years 2018 through 2022 are actual. Projections for Fiscal Years 2023 through 2028 are based on the Revenue Estimating Conference estimates of STTF revenue, adjusted by the Department to reflect the statutory percentage reserved for public transportation projects, exempt revenues, the Department's share of documentary stamps, and interest earnings and miscellaneous revenues from the Department's cash forecast based on the Tentative Work Program Plan with August 2022 Revenue Estimating Conference estimates of the STTF.

Amounts for Fiscal Years 2018 through 2022 are actual. Projections for Fiscal Years 2023 through 2028 are based on the Department's cash forecast which is based on the Tentative Work Program Plan with August 2022 Revenue Estimating Conference estimates of the STTF. Prior Lien Obligations include debt service payments on Right-of-Way Acquisition and Bridge Construction Bonds, Federal Highway Reimbursement Revenue Bonds (Indirect GARVEEs), certain Seaport Bonds, Florida Department of Transportation Financing Corporation bonds, State Infrastructure Bank repayments pledged for debt service, Public-Private Partnership Concession Agreements and Design Build Finance Agreements, Authority Operations and Maintenance loans, Renewal and Replacement loans under Lease-Purchase Agreements, Transportation Infrastructure Finance and Innovation Act of 1998 (TIFIA) loan repayments, and Turnpike Enterprise Toll Facilities Revolving Trust Fund and Operation and Maintenance loans.

Amounts for Fiscal Years 2018 through 2022 are actual. Amounts for Fiscal Years 2023 through 2028 are projections from the Traffic and Earnings Report, attached hereto as Appendix A. In Fiscal Year 2021, the Enterprise advanced \$125 million to the STTF, which reduced its reimbursements to the STTF for payments made for Cost of Operation and Cost of Maintenance by \$25 million in Fiscal Years 2021 and 2022 and will reduce its reimbursements by \$25 million per year in each Fiscal Year from 2023 through 2025; such reductions discussed in "SECURITY FOR THE BONDS – Payment of Cost of Operation and Cost of Maintenance from the STTF" are not reflected in the table above.

The Subaccount is also funded by debt service surety bonds totaling \$190,879,187 issued by: Ambac Assurance Corporation ("Ambac") in the amount of \$84,763,631; MBIA Insurance Corporation ("MBIA") in the amount of \$59,394,551; Assured Guaranty Municipal Corp., formerly Financial Security Assurance, Inc. ("AG Muni"), in the amount of \$24,574,400; and Financial Guaranty Insurance Company ("FGIC") in the amount of \$22,146,605. MBIA has entered into a reinsurance agreement with National Public Finance Guarantee Corporation ("National") whereby National has reinsured all U.S. public finance transactions of MBIA. As a result of downgrades of these insurers, the Department was required to provide additional reserve funding. As a result, the Subaccount is now fully funded with cash and U.S. Treasury investments. See "MISCELLANEOUS – Bond Ratings" below for the current ratings of Ambac, MBIA, AG Muni, and FGIC.

2023A Bonds Not Secured by the Debt Service Reserve Account

The Debt Service Reserve Requirement for the 2023A Bonds has been determined by the Director to be zero. No deposit will be made to any subaccount in the Debt Service Reserve Account from the proceeds of the 2023A Bonds. The 2023A Bonds will not be secured by the Debt Service Reserve Account or any subaccount therein.

Turnpike Debt Management Policy

The Department has established debt management guidelines for the Enterprise designed to assure a sound financial decision-making process and affirm the future financial viability of the System. The guidelines provide that the Department will borrow only to fund capital requirements, not operating and maintenance costs, and that the final maturity of Bonds issued to finance System improvements may not exceed the useful lives of such improvements. The guidelines also call for the Department to adjust its capital plans in order to maintain annual debt coverage ratios of at least 1.5 times Net Revenue or 2.0 times Gross Revenue, and to periodically prepare cash forecasts and financial plans.

Junior Lien Obligations

The Division and Department covenant that until the Bonds are defeased, they will not issue any other obligations, except Additional Bonds, nor voluntarily create or cause to be created any other debt, lien, pledge, assignment, encumbrance, or other charge, having priority to or being on a parity with the lien of the Registered Owners of the Bonds upon the Net Revenues. Any such other obligations secured by the Net Revenues, other than the Bonds and Additional Bonds, will contain an express statement that such obligations are junior, inferior, and subordinate to the Bonds theretofore or thereafter issued, as to lien on and source and security for payment from the Net Revenues. The Resolution authorizes the Division to issue junior lien bonds which will ascend to parity status with the Bonds upon compliance with the requirements for Additional Bonds set forth above. The Department has also covenanted not to issue any obligations, or create, cause or permit to be created, any debt, lien, pledge, assignment, encumbrance, or any charge upon any of the properties of the System except as otherwise provided in the Resolution.

Subordinated Debt – The Enterprise periodically incurs debt due to the Department. The lien of this debt on the Net Revenues of the System is junior and subordinate to that of the Bonds. The subordinated debt is made up of loans and advances made by the Department to the Enterprise for the purpose of advancing improvement and expansion projects with repayments deferred until projects have been incorporated into the System operations. The Department has made loans to the Enterprise from the federally funded State Infrastructure Bank ("SIB") and the STTF. The Enterprise paid off its loan from the STTF in January 2020, and as of June 30, 2022, subordinated debt was outstanding in the amount of approximately \$16.5 million for the loans from the SIB. The following table shows the scheduled repayment of subordinated debt.

Scheduled Subordinated Debt Repayments as of June 30, 2022

(in thousands of dollars)

Fiscal Year	<u>2023</u>	<u>2024</u>	<u> 2025</u>	<u> 2026</u>	<u>2027-2034</u>	<u>Total</u>
SIB Loans	\$3,218	\$3,218	\$3,218	\$1,356	\$5,519	\$16,529

Source: Florida Turnpike Enterprise Finance Office.

ADDITIONAL BONDS

Issuance of Additional Bonds

Upon the request of the Department, the Division may issue Additional Bonds payable from Net Revenues on a parity with the Outstanding Bonds for the purpose of financing the cost of construction or acquisition of Turnpike Projects, or refunding Outstanding Bonds, but only under the following terms, limitations, and conditions:

- (a) The Board must approve the fiscal sufficiency of the Additional Bonds prior to the sale thereof;
- (b) Sufficient Revenues must have been collected and transferred to the Board to make all prior and current payments under the Resolution, and neither the Division nor the Department may be in default thereunder;
- (c) All principal of and interest on any Bonds which became due on or prior to the date of delivery of the Additional Bonds must be paid;
- (d) The Department must file a certificate with the Board and the Division signed by an Authorized Officer of the Department setting forth the Net Revenues collected during the immediately preceding Fiscal Year, or any 12 consecutive months selected by the Department out of the 15 months immediately preceding the date of such certificate:
- (e) The Department must file a certificate with the Board and the Division from the Traffic Engineer stating the estimated Net Revenues to be collected during the current Fiscal Year and each Fiscal Year thereafter, up to and including the third complete Fiscal Year after the Consulting Engineer's estimated date for completion and placing in operation of the Turnpike Projects to be financed by the proposed Additional Bonds, taking into account any revisions to the Tolls and other income in connection with the operation of the System which will become effective during such period; and
- (f) The Board and the Division must determine that:
 - (1) the amount of Net Revenues shown by the certificate described in paragraph (d) are at least 120% of the Annual Debt Service Requirement for the current Fiscal Year on account of all Bonds then Outstanding;
 - (2) the amount of Net Revenues shown by the certificate described in paragraph (e) for the current Fiscal Year and for each Fiscal Year thereafter, up to and including the first complete Fiscal Year immediately succeeding the estimated completion date of the Turnpike Projects to be financed by the Additional Bonds, are at least 120% of the Annual Debt Service Requirement for each such Fiscal Year on account of all Bonds then Outstanding and the proposed Additional Bonds; and
 - (3) the amount of Net Revenues shown by the certificate described in paragraph (e) for each of the three complete Fiscal Years after the estimated completion date of the Turnpike Projects to be financed by the Additional Bonds are at least 120% of the Maximum Annual Debt Service for each such Fiscal Year on account of all Bonds then Outstanding and the proposed Additional Bonds.

The Annual Debt Service Requirement of any Bonds to be refunded and defeased from the proceeds of the proposed Additional Bonds is excluded in making the determinations required in paragraph (f) above. Additionally, those Additional Bonds which are issued to refund Outstanding Bonds with debt service savings in each Fiscal Year are exempt from the provisions of paragraphs (d), (e), and (f) above. All of the applicable above terms, conditions and restrictions having been complied with, the 2023A Bonds will be issued on a parity with the Outstanding Bonds.

Planned Near-Term Bond Issues

The Department established a cash management policy allowing Bond issuance to be based on cash flow requirements over the construction period of the capital improvements undertaken by the Enterprise. The current Tentative Work Program for the System, which consists of the five-year period from Fiscal Years 2024 through 2028, includes approximately \$9.8 billion of capital projects of which approximately \$3.2 billion are anticipated to be funded through planned Bond issuances. See "THE TURNPIKE SYSTEM – Project Development Process" herein for a discussion of the annual development of the Department's Adopted Work Program, which includes all planned capital projects for the System. The Enterprise's statutory cap under Section 338.2275, Florida Statutes, limits the amount of Bonds that may be outstanding at any given time to \$10.0 billion.

The Department expects to issue Bonds annually, as needed, to fund the continuation of Turnpike Projects under construction and undertake new Turnpike Projects. Subsequent to the approval of the Adopted Work Program for Fiscal Years 2023 through 2027, the Department revised the planned near-term Bond issuances needed to finance the Turnpike Projects identified in the Adopted Work Program during Fiscal Year 2023 and does not anticipate needing proceeds from Additional Bonds to finance those Projects during the current Fiscal Year.

The following table shows the Department's anticipated new money Bond issuances for the next five years, as identified in the Tentative Work Program for Fiscal Year 2024 through 2028.

Planned Near-Term Bond Issues

(in millions of dollars)

Fiscal Year	<u>2024</u>	<u>2025</u>	<u>2026</u>	<u>2027</u>	<u>2028</u>	<u>Total</u>
Amount of Bonds	\$422	\$232	\$668	\$892	\$955	\$3,168

Source: Florida Turnpike Enterprise Finance Office.

The various Turnpike Projects that the Enterprise anticipates funding with the proceeds of these planned debt issuances in Fiscal Year 2024 through Fiscal Year 2028 include: the extension of the First Coast Expressway in Clay County and St. Johns County; widening the Sawgrass Expressway in Broward County; widening the Mainline in Lake County, Palm Beach County, Miami-Dade County, and Osceola County; widening the Seminole Expressway in Seminole County; the extension of the Central Polk Parkway in Polk County; interchange improvements on the Sawgrass Expressway in Broward County; interchange modifications on the Mainline in Osceola County; the construction of new tolled interchanges on the Mainline in Osceola County and Orange County; widening the Turnpike Extension in Miami-Dade County; and the construction of the Suncoast Parkway, primarily in Citrus County.

TOLLS

Toll Covenant

The Department has covenanted in the Resolution to fix, establish, and collect Tolls for the use of the System (except non-Toll roads) at such rates, and revise such Tolls from time to time whenever necessary so that the Revenues will be sufficient in each Fiscal Year to pay at least 100% of the Cost of Maintenance and Cost of Operation, and so that the Net Revenues will be sufficient in each Fiscal Year to pay at least 120% of the Annual Debt Service Requirement for the Bonds and at least 100% of all other payments required by the Resolution (the "Toll Covenant"). Excess Revenues collected in any Fiscal Year may not be credited against the foregoing requirements for any subsequent Fiscal Year. Additionally, State law requires the Department to fix, adjust, charge, and collect Tolls that are sufficient to pay the costs of operating and maintaining the System and to pay principal of and interest on the Bonds. The State has also pledged to Bondholders that the State will not limit or restrict the Department's ability to establish and collect sufficient Tolls and fulfill its covenants with Bondholders.

The Resolution provides that the Department may not reduce Toll rates or remove Tolls from all or any portion of the System so long as any of the Bonds are Outstanding unless the Traffic Engineers certify that the amount of Toll revenues to be produced after any such proposed Toll rate reduction or Toll removal will be sufficient to comply with the Toll Covenant in each Fiscal Year thereafter. From time to time, the Governor may declare a State of Emergency in response to a hurricane that temporarily suspends Toll collection on specified portions of the System in order to facilitate an orderly evacuation from and subsequent return to impacted areas. Historically, temporary suspensions of Toll collection during such times have had minimal impacts to System Revenues. See, "TURNPIKE SYSTEM FINANCIAL DATA – Impact of Hurricane Ian," herein.

Annually, on or before February 1, the Department reviews the financial condition of the System and the Bonds and estimates the Revenues for the following Fiscal Year to determine by resolution whether the estimated Revenues will be sufficient to comply with the Toll Covenant. The Department files such resolution and a certificate setting forth the pertinent financial information required by the Resolution with the Board. If the Department determines that the Revenues for the following Fiscal Year may not be sufficient to comply with the Toll Covenant, it will have the Traffic Engineers make a study and recommend a schedule of Tolls which will provide Revenues sufficient to comply with the Toll Covenant in such Fiscal Year and to restore any deficiency at the earliest practicable time; if there is a deficiency, the Department must implement the recommended schedule of Tolls as soon as practicable during such Fiscal Year.

Failure to comply with the Toll Covenant will not constitute a default under the Resolution if principal and interest on the Bonds is paid when due and the Department either (i) establishes a schedule of Tolls recommended by the Traffic Engineers which will comply with the Toll Covenant during such Fiscal Year; or (ii) if the Traffic Engineers certify that a Toll schedule which would comply with the Toll Covenant is impracticable at that time, establishes a schedule of Tolls recommended by the Traffic Engineers which will comply as nearly as practicable with the Toll Covenant.

Toll Rate Adjustments

Both the Resolution and State law require the Department to fix, adjust, charge, and collect Tolls on the System sufficient to pay the costs of the System and to pay debt service on the Bonds, as discussed in "TOLLS – Toll Covenant," above. The Department may increase Toll rates and may increase the number of toll gates at any time and from time to time upon the written recommendation of the Traffic Engineers. The Department may make any other adjustment or reclassification of Toll rates or establish special Toll rates (except for Toll rate reductions, which are subject to the provisions discussed in "TOLLS – Toll Covenant" above), provided that such action is recommended by the Traffic Engineers and will not result in a reduction in Net Revenues in any Fiscal Year. See Appendix A, "Traffic and Earnings Report" for a breakdown of the current Toll rates by vehicle classification and payment method for the various components of the System and a comparison of those Toll rates to the published rates of other toll roads in the State and with a cross-section of toll roads nationwide.

The Department follows the public notice requirements set forth in the State of Florida Administrative Procedures Act (the "APA") when fixing or adjusting Toll rates. The Department must send a notice of its intent to implement a revised Toll rate schedule to the Florida Department of State along with documentation regarding the purpose, intent, and economic impact of the proposed revision to the Toll rates, which is then published in the Florida Administrative Register ("FAR"). After public comment and a public hearing, if requested, the Department's final action will then be published in FAR. The APA process results in the public notice occurring close to the time the Toll rate is implemented for existing projects. For new Turnpike Projects, the Department is required by law to publish and adopt a Toll rate during the planning and project development phase.

From time to time, the Department may implement discount or rebate programs for SunPass customers on the System or portions thereof and on Department-owned or operated Toll facilities. In August 2022, the Governor announced a six-month discount program for certain customers using System and Department-owned toll roads called "SunPass Savings," which was subsequently reduced to four months following the adoption of legislation for the 2023 calendar year discussed below. From September 1, 2022, through December 31, 2022, certain customers with a SunPass account or other Florida-based interoperable accounts with 40 or more transactions per calendar month received a credit for 20% of their paid transactions through SunPass Savings, and those customers with 80 or more transactions per calendar month received a 25% SunPass Savings credit. The SunPass Savings program resulted in credits of approximately \$16.0 million to the eligible SunPass customers. The impact of SunPass Savings on Toll revenue is not included in financial projections for Fiscal Year 2023 shown in Appendix A, "Traffic and Earnings Report," or "TURNPIKE SYSTEM FINANCIAL DATA – Projected Revenues, Expenses, and Debt Service Coverage" herein.

In a special legislative session, the State Legislature adopted legislation, effective December 15, 2022, creating and funding a toll relief program for calendar year 2023. Under the program, certain customers with a SunPass account or other Florida-based interoperable accounts with 35 or more transactions in a calendar month will receive an account credit equal to 50% of the amount paid for those transactions. The State Legislature appropriated \$500 million to the STTF for the Department to reimburse the Enterprise and other toll authorities in the State for account credits issued under this toll relief program. The appropriated funds have been transferred to the STTF. The Enterprise will administer the toll relief program for SunPass account holders. On a monthly basis, the Enterprise will calculate the toll relief credit to be applied to SunPass account holders and will draw the funds down from the STTF to apply credits to SunPass accounts. The toll relief program will not have an impact on System Revenues.

Statutory Requirement to Index Tolls to Inflation – Section 338.165, Florida Statutes, requires the Department to index Toll rates on existing System facilities and other Department-owned toll facilities to the annual Consumer Price Index ("CPI") or similar inflation indicator. Toll rate adjustments for inflation may be made no more frequently than once a year and must be made no less frequently than once every five years. However, as part of the 2022 Legislative Session, the State Legislature suspended the Toll rate adjustment for inflation for Fiscal Year 2023. There can be no assurance that future legislation will not change the timing of future Toll rate adjustments or the manner by which such Toll rate adjustments are made.

Toll rates may be increased above inflation to comply with statutory Toll covenants and the Toll Covenant. Toll rates may also be adjusted above inflation if authorized by the Governing Board, or pursuant to Department administrative rule. The Department typically evaluates SunPass and TOLL-BY-PLATE Toll rates on an annual basis to determine whether the year-over-year change in CPI merits an adjustment and has adjusted the cash Toll rates every five years. The first indexing of Toll rates pursuant to this statutory requirement occurred in 2012. Following the initial indexing of Toll rates, SunPass and TOLL-BY-PLATE Toll rates were incrementally increased in Fiscal Years 2014, 2015, and 2016 and again in Fiscal Year 2018. See Appendix A, "Traffic and Earnings Report, Table 4 – Toll Increases and Toll Modifications" for additional information on the increases from each Toll rate indexing and other historical Toll rate modifications. The initial Systemwide indexing resulted in a slight decline in overall traffic (approximately 1.5%) from Fiscal Year 2012 to Fiscal Year 2013, and the relatively small increase in Toll rates resulting from indexing from Fiscal Years 2014 through 2018 did not negatively impact traffic. Overall

traffic on the System increased by over 36% from Fiscal Year 2013 through 2018. See "TOLLS – Historical Toll Transactions" herein for additional information on System traffic.

While Toll rates are evaluated annually, the Department has flexibility to select the timing of any Toll rate adjustments for inflation within the statutory one- to five-year adjustment period and decided to hold Toll rates constant in Fiscal Years 2019 through 2022, and as a result of the recent legislative action discussed above, will not adjust Toll rates during the 2023 Fiscal Year. All Toll revenue projections shown in the "TURNPIKE SYSTEM FINANCIAL DATA – Projected Revenues, Expenses, and Debt Service Coverage," which are as stated in Appendix A, "Traffic and Earnings Report," are based on the current Toll rate structure and do not include potential additional Toll revenues from increases in Toll rates.

Methods of Toll Collection

The primary method for Toll collection on System facilities is electronic toll collection ("ETC") and most of the System's facilities now use All-Electronic Tolling ("AET"). Under AET, conventional toll plazas are replaced with modern toll gantries that allow customers to pay tolls electronically at highway speeds. When using AET, Toll facilities customers must pay tolls electronically using a SunPass or other interoperable transponder, or through the TOLL-BY-PLATE program. Cash toll payments are no longer accepted on the System's AET facilities. The majority of System facilities have been converted to AET, including the Mainline, the Turnpike Extension, the Sawgrass Expressway, the Veterans Expressway, the Suncoast Parkway, and the Polk Parkway. A barrier/ramp (coin) system is used on non-AET components of the System. See "THE TURNPIKE SYSTEM – The Existing Turnpike System" for a description of the various components and sub-components of the System and the methods of Toll collection used thereon.

The Department has contracts with two private vendors for Toll revenue collection. The contract with TTEC Government Solutions, LLC, for Toll collectors runs through November 30, 2025. The contract with Conduent State and Local Solutions, Inc., for ETC processing and collection runs through November 15, 2024.

Electronic Toll Collection – ETC provides the ability to process nearly four times the volume of vehicles through a dedicated lane as compared to an automatic or manual lane. The majority of ETC transactions are collected via SunPass®, the ETC system operated by the Enterprise and available for use on System facilities as well as the Department-owned toll roads and bridges throughout the State.

Tolls for SunPass customers register automatically through the use of a transponder and are deducted from the SunPass customer's prepaid account. SunPass customers made up approximately 75% of System traffic in Fiscal Year 2022. See Appendix A, "Traffic and Earnings Report, Table 40 – Florida's Turnpike System FY 2022 SunPass Participation" for a breakdown of the percent of vehicles using SunPass by component of the System. SunPass transponders are interoperable with other ETC systems in the State including the Central Florida Expressway Authority's E-Pass system and Lee County's LeeWay system. SunPass is also accepted on the Miami-Dade Expressway Authority System, the Tampa Hillsborough Expressway Authority, and a number of local toll roads and bridges throughout the State. Additionally, the Enterprise has agreements with Georgia's State Road and Tollway Authority and the North Carolina Turnpike Authority which allows for interoperability between SunPass, Peach Pass, and NC Quick Pass transponders. In May 2021, the Enterprise achieved national interoperability and is now a full member of the Interagency Group, which allows for SunPass interoperability anywhere E-Z Pass is accepted and allows E-Z Pass transponders to be used to pay Tolls on all System and Department-owned or operated facilities in the State that use SunPass.

TOLL-BY-PLATE is an alternative image-based ETC system where a vehicle's license plate is captured by a camera for customer identification and billing. Vehicles that are not equipped with SunPass or another interoperable transponder traveling on System facilities that use AET will automatically be processed as a TOLL-BY-PLATE transaction. TOLL-BY-PLATE customers have the option to establish an account with a prepaid balance against which Tolls are debited at the SunPass Toll rate or pay upon receiving a monthly invoice reflecting the TOLL-BY-PLATE rates, which are higher than the SunPass Toll rates. TOLL-BY-PLATE customers without a prepaid account are assessed a flat administrative charge of \$2.50 on their monthly Toll enforcement invoice to recover the cost of administering this payment option.

Historical ETC Revenue – As shown in the following table, ETC Toll revenues comprise over 80% of total System Toll revenue. See Appendix A, "Traffic and Earnings Report" for additional information regarding the percent of ETC transactions for various components of the System. The following table provides a summary of ETC revenues for the System for the last ten Fiscal Years, during which time the Department has converted a number of System facilities to AET.

Historical ETC Revenue

(in thousands of dollars)

Fiscal Year	ETC Toll Revenue ¹	Total Toll Revenue	Percentage ETC Revenue
2013	\$578,278	\$755,542	76.5%
2014	624,064	796,301	78.4
2015	696,438	865,950	80.4
2016	772,090	955,930	80.8
2017	818,116	1,008,420	81.1
2018	837,189	1,017,303	82.3
2019	873,326	1,052,357	83.0
2020	770,198	956,260	80.5
2021	759,201	969,862	78.3
2022	905,706	1,099,797	82.4

Source: Appendix A – Traffic and Earnings Report and Florida Turnpike Enterprise Finance Office.

Nonpayment and Escalation – Toll invoices must be paid within 30 days. If a TOLL-BY-PLATE customer fails to pay a Toll invoice by the due date, a second invoice will be mailed, and the customer will be assessed an additional \$2.50 administrative charge. Failure to pay within 30 days after the second notice may result in the unpaid Tolls and administrative charges being assigned to a collection agency. Failure to pay Tolls, administrative charges, and fees that have been assigned to a collection agency may have additional consequences. The Department may request the Florida Department of Highway Safety and Motor Vehicles to place a hold on motor vehicle registration until the outstanding balance is resolved.

Historical Toll Transactions

The System serves a combination of commuters, recreational travelers, and commercial vehicles year-round. Nearly seven percent of the traffic on the Mainline consists of commercial vehicles with three or more axles. The System experienced consistent traffic growth following the Great Recession through February 2020, as a result of strong population and tourism growth coupled with low unemployment rates. Various components of the System in Central Florida benefited from record attendance at attractions, passenger cruises from Port Canaveral, and new hotels in the corridor; and components in both Central and South Florida benefited from significant residential and commercial development. Additionally, the opening of additional interchanges on the Mainline, which made the System more accessible for local users, also contributed to traffic growth during this period of time. As a result of the COVID-19 pandemic, traffic declined in Fiscal Years 2020 and 2021. The System experienced average traffic growth of 5.0% through the first eight months of Fiscal Year 2020, which was offset by a 31.7% decline during the last four months of the Fiscal Year, resulting in an overall decline in traffic of 7.6% compared to Fiscal Year 2019. Declines were greatest in April 2020, but traffic steadily improved thereafter and recovered during spring 2021, with increasing year-over-year traffic beginning in March 2021.

System traffic has consistently surpassed pre-pandemic levels since the end of Fiscal Year 2021, and Fiscal Year 2022. Toll transactions average approximately 32.2% higher than Fiscal Year 2021. A significant portion of the increase during Fiscal Year 2022 was on a portion of the Mainline, formerly known as the Ticket System, where Toll collection was changed from a ticket system to a barrier system, moving Toll collection from the ramps to the Mainline plazas. The opening of the 13-mile extension of Suncoast Parkway in late February 2022 also contributed to the year-over-year increase in Toll transactions. In addition, the remaining components of the System experienced annual traffic growth of approximately 16.2% in Fiscal Year 2022. See Appendix A, "Traffic and Earnings Report, Table 30 – Turnpike System Traffic Transactions FY 2013-2022" for a breakdown of traffic by component of the System from Fiscal Year 2013 through 2022.

The total Toll transactions for the System for the past five Fiscal Years, broken out by month for each Fiscal Year, are summarized in the following table.

(Remainder of page intentionally left blank)

¹ Excludes Toll administrative charges and ETC transaction fees charged to certain interoperable partners.

Historical Toll Transactions

(in thousands)

	Fiscal Year					
Transactions by Month	2018	<u>2019</u>	<u>2020</u>	<u>2021</u>	2022 ¹	
July	72,903	75,960	79,104	62,563	81,629	
August	75,212	78,472	80,359	64,275	79,504	
September	66,199	72,220	74,537	65,062	78,416	
October	77,358	79,020	83,024	70,515	84,855	
November	75,361	76,567	79,999	66,165	96,396	
December	77,328	77,523	82,566	72,160	103,730	
January	76,011	78,046	82,766	69,973	95,931	
February	72,600	74,055	80,081	68,239	96,167	
March	82,463	83,839	65,586	80,822	110,109	
April	77,240	79,704	38,794	79,186	106,186	
May	77,439	81,026	52,159	81,519	105,705	
June	<u>75,415</u>	75,298	61,594	80,583	99,408	
Total Transactions	905,530	931,730	860,569	861,062	1,138,036	
% Change in Transactions	3.7%	2.9%	(7.6%)	0.1%	32.2%	

Source: Florida Turnpike Enterprise Finance Office.

Historical Operating Revenue

The Mainline accounts for approximately 68% of Toll revenues. The Enterprise typically charges higher per-mile Toll rates on expansion Turnpike Projects than on the Mainline. As expansion projects continue to be added, the percentage of Toll revenues generated by expansion projects will continue to gradually increase while the percentage generated by the Mainline will gradually decrease. Toll revenues increased steadily from Fiscal Year 2013 through 2016 due to Systemwide traffic growth and annual Toll rate indexing. From Fiscal Year 2017 through 2019 Toll revenues exceeded \$1.0 billion annually due to continued Systemwide traffic growth. As a result of traffic declines due to the effects of the COVID-19 pandemic, Toll revenues decrease by approximately 9% in Fiscal Year 2020; thereafter, Toll revenues increased Fiscal Year 2021 and surpassed prepandemic levels in Fiscal Year 2022 as traffic levels improved. See "TURNPIKE SYSTEM FINANCIAL DATA" herein for additional information on Fiscal Year 2020 through 2022 Toll revenues.

Non-Toll operating revenues from Toll administrative charges and concessions and other revenues have generally increased over the last ten Fiscal Years. The steady increase in Toll administrative charges from Fiscal Year 2013 through 2018 was largely due to the increased percentage of System customers using TOLL-BY-PLATE instead of paying Tolls in cash. Toll administrative charges were lower in Fiscal Year 2019 as a result of the temporary waiver of the fees and administrative charges in connection with the System's transition to a new vendor for ETC, and in Fiscal Years 2020 and 2021, remained below Fiscal Year 2018 as a result of the continued impact of the COVID-19 pandemic. Administrative charges increased in Fiscal Year 2022 due to the conversion of the final portion of the Mainline, formerly known as the Ticket System, to AET and the opening of the 13-mile AET extension of the Suncoast Parkway. Concession revenues primarily consist of a fixed monthly rental payment or a percentage of revenues, whichever is greater, from the sale of food, fuel, and other items at the eight service plazas along the Mainline, and also includes advertisement revenues. Other revenues of the System include transaction fees charged to certain interoperable partners and rental car companies.

The total operating revenues, consisting of Toll revenues, Toll administrative charges, concession revenues, and other revenues for the System for the past ten Fiscal Years are summarized in the following table.

(Remainder of page intentionally left blank)

The increase in Toll transactions in Fiscal Year 2022 are due to the recovery from the pandemic, the conversion of a portion of the Mainline from a ticket system to a barrier system, and extension of the Suncoast Parkway.

Historical Operating Revenue

(in thousands of dollars)

_	Fiscal Year Ended June 30,									
Toll Revenue by Component ¹	2013	2014	<u>2015</u>	<u>2016</u>	<u>2017</u>	2018	2019	2020	2021	2022
Mainline	\$550,715	\$581,632	\$624,033	\$681,386	\$710,861	\$706,432	\$727,411	\$643,138	\$662,910	\$751,821
Sawgrass Expressway	66,579	69,768	72,614	80,510	85,417	86,650	88,747	80,244	76,395	85,674
Seminole Expressway	38,473	40,919	45,243	51,713	55,302	58,308	60,209	56,008	53,422	55,898
Veterans Expressway	41,616	39,925	41,111	45,721	51,645	53,670	56,582	53,781	51,896	59,566
Southern Conn. Extension	6,794	7,517	8,746	10,917	12,626	14,409	15,148	13,203	12,101	14,890
Polk Parkway	23,649	24,590	27,713	31,359	33,595	35,482	36,848	35,431	37,099	41,372
Suncoast Parkway	21,349	22,011	23,682	25,709	26,993	27,620	29,214	26,623	27,855	35,189
Western Beltway Part C	6,367	7,289	8,853	11,032	12,930	15,106	16,942	15,771	15,795	19,386
I-4 Connector	-	2,650	8,774	12,071	13,448	13,856	14,390	14,013	13,113	14,396
Beachline East Expressway	-	-	5,181	5,512	5,603	5,770	6,866	6,256	5,710	6,319
First Coast Expressway	<u>-</u>				<u>-</u>			11,792	13,566	15,286
Total Toll Revenues	\$755,542	\$796,301	\$865,950	\$955,930	\$1,008,420	\$1,017,303	\$1,052,357	\$956,260	\$969,862	\$1,099,797
Toll Administrative Charges ²	\$6,301	\$8,495	\$15,334	\$16,993	\$20,229	\$21,217	\$2,205	\$17,288	\$21,065	\$28,000
Concession Revenues	7,515	7,139	7,050	7,226	8,457	9,878	8,922	8,733	9,822	9,133
Other Revenues	4,928	4,934	6,255	7,000	7,424	15,331	14,610	13,568	11,290	16,450
Total Operating Revenue	$$767.985^{2}$	\$816,869	\$894,589	\$987,149	\$1,044,530	\$1,063,729	\$1,078,094	\$995,849	\$1,012,039	\$1,153,380

Source: Appendix A – Traffic and Earnings Report and Florida Turnpike Enterprise Finance Office.

THE TURNPIKE SYSTEM

The Existing Turnpike System

The Turnpike System consists of multiple components spanning more than 500 miles across the State, which are used by over 3 million customers per day. The System currently serves 20 of the State's 67 counties and, through the connecting interstate highways, provides service to most of the heavily populated areas of the State. The population of the counties served by the System represents nearly two-thirds of the State's total population.

The principal component of the System is the 320-mile Mainline, which extends in a north-south direction from I-75 at Wildwood in Sumter County to Florida City in southern Miami-Dade County, with an east-west segment intersecting at Orlando in Orange County. The Mainline consists of three different sub-components: (1) the Turnpike Extension (State Road 821), (2) the Turnpike Mainline (State Road 91), and (3) the Beachline West Expressway. In addition to the Mainline, the System includes the 18-mile Seminole Expressway in Seminole County; the 15-mile Veterans Expressway in Hillsborough County; the six-mile Southern Connector Extension in Orange and Osceola Counties; the 25-mile Polk Parkway in Polk County; the 55-mile Suncoast Parkway in Hillsborough, Pasco, Hernando, and Citrus Counties; the 23-mile Sawgrass Expressway in Broward County; the 11-mile Daniel Webster Western Beltway, Part C, in Orange and Osceola Counties; the one-mile I-4 Connector in Hillsborough County; the 22-mile Beachline East Expressway in Orange and Brevard Counties; and the 15-mile First Coast Expressway in Clay and Duval Counties. See Appendix A, "Traffic and Earnings Report" for a detailed description of the components of the System.

Projects

Recently Completed Projects – The Enterprise recently completed the widening of the Turnpike Extension from I-75 to the Miramar Plaza and Bird Road to State Road 836 in Miami-Dade County; the extension of the Suncoast Parkway from US Highway 98 to State Road 44 in Hernando and Citrus Counties; the Suntrax Connected/Automated Vehicle Test Facility in Polk County; and the completion of AET on the Mainline and Polk Parkway.

Projects Currently Under Construction – The Enterprise is currently widening the Mainline in Orange, Lake, and Palm Beach Counties, the Polk Parkway from milepost 18 to milepost 22, and the Turnpike Extension between State Road 836 and I-75 in Miami-Dade County. Additional projects under construction include the next phase of the First Coast Expressway from Blanding Boulevard to the St. Johns River in Clay County; and interchange improvements to the Atlantic Boulevard on the Sawgrass Expressway in Broward County.

Ongoing Maintenance and Other Improvements – The Enterprise maintains the System at the high standards established by the Department, allowing for future expansion and capacity improvements and System infrastructure remains in

Revenue is reflected from the date of the component's opening or acquisition by the Turnpike.

² Prior to Fiscal Year 2014, Toll Administrative Charges were not included in Operating Revenues for the System's financial statement reporting and were instead netted against Cost of Operation and Cost of Maintenance.

excellent condition. The Enterprise is responsible for managing and performing routine maintenance on System roadways, including highway repair, roadside upkeep, emergency response, maintaining signs, roadway striping, and keeping storm drains clear and structurally sound. The State Maintenance Engineer for the Department separately evaluates the maintenance condition of Department facilities, including the System, using the Maintenance Rating Program ("MRP") to evaluate the quality and effectiveness of routine maintenance in five broad categories: roadway, roadside, vegetation and aesthetics, traffic services, and drainage. The Department has used the MRP since 1985, which results in a maintenance rating of 1 to 100 for each category, as well as an overall rating for the System's routine maintenance performance. An MRP rating of 80 is considered satisfactory with a rating of 100 being the highest possible. The Department sets an overall rating standard at 80. In Fiscal Year 2022 the Department's rating for the System was 90, a two-point increase from Fiscal Year 2021. See "TREND DATA ON THE SYSTEM'S INFRASTRUCTURE CONDITION – Department Condition and Maintenance Programs" in Appendix C, "Audited Financial Statements of Florida's Turnpike System for Fiscal Years 2022 and 2021" for additional information on the condition of System roads and bridges.

Project Development Process

The Florida Turnpike Enterprise Law requires that proposed System projects must be developed in accordance with the Florida Transportation Plan, approved by the State Legislature, and determined to be economically feasible. Updated annually, the Florida Transportation Plan defines the State's transportation goals and objectives to be accomplished over a period of at least 20 years. System projects must also conform to the Department's Tentative Work Program guidelines.

Legislative Approval – Annually, the Department prepares a list of the transportation projects, including System projects, that are planned for each of the next five Fiscal Years (the "Tentative Work Program") in accordance with Section 339.135, Florida Statutes. The Tentative Work Program, after review by the Commission, is submitted to the Governor and forms the basis for the Governor's budget recommendation to the Legislature. The Department is required to adopt a final work program (the "Adopted Work Program") before the beginning of the Fiscal Year, which may include only those projects submitted as part of the Tentative Work Program, as such projects are amended by the General Appropriations Act or any other act containing appropriations, together with any additional projects that are separately identified by specific appropriation in the General Appropriations Act, and any roll forwards. The Department cannot undertake transportation projects unless they are listed in the Adopted Work Program. In developing the Tentative Work Program, the Department is required to program Toll and Bond-financed projects such that the ratio of projects in Miami-Dade, Broward, and Palm Beach Counties to total System projects is at least 90% of the ratio of net Toll revenues collected in those counties to total net Toll revenues collected on the System.

Economic Feasibility – Proposed System expansion projects must meet a statutory test for economic feasibility which requires the estimated net revenues of the project to be sufficient to pay at least (i) 50% of the debt service on any bonds issued to finance such project by the end of the 12th year of operation, and (ii) 100% of the debt service on such bonds by the end of the 30th year of operation. The test is designed to guard against an expansion project being unable to support its own debt and is applied only to the portion of the project cost funded by bond proceeds. The feasibility test is not applied to non-expansion projects such as interchanges and widenings, which are subject to established evaluation processes and strict needs tests.

Environmental Feasibility – The Florida Department of Environmental Protection ("DEP") reviews the environmental feasibility of proposed System expansion projects prior to their inclusion in the Tentative Work Program. Projects which impact a local transportation system must be included in the Transportation Improvement Plan of the affected metropolitan planning organization or county, as applicable.

Phases of Project Development – There are five phases of project development for all System projects: planning, project development and environment ("PD&E") study, design, right-of-way acquisition, and construction. First, projects are identified in the planning phase and planning-level corridor studies, such as feasibility studies, are conducted to determine the need for the project. Next, during the PD&E phase, the Enterprise and the Department evaluate the potential impacts that a project may have and develop solutions to the identified transportation needs that offer the greatest benefit with the least impact. Enterprise and the Department conduct (i) social and economic analyses to assess the sociocultural and the economic impacts and benefits of the project; (ii) cultural resource studies to determine the potential for a project's impacts on archaeological resources, historic sites, and historic architecture in the area; (iii) natural studies of wetlands and surface waters, protected species and habitat, floodplains, and waterways in the area; and (iv) physical studies on the effects project may have on traffic noise, air quality, and contamination to mitigate the impacts of a project as may be required by State or federal laws. Thereafter, the set of documents that are used to build the project are prepared during the design phase; this includes the development of construction plans, specifications, and final estimates. Additionally, permits are obtained during this phase. During the right-of-way acquisition phase, the Department purchases any property that it needs for the project. Finally, the construction phase is when the project is built.

Insurance on Turnpike System

The Enterprise has comprehensive insurance coverage on the System from a combination of the State Risk Management Trust Fund and the Department's Bridge, Property and Business Interruption Program.

Primary insurance with the State Risk Management Trust Fund is provided through a self-insurance program administered by the Department of Financial Services, Bureau of Property, which is offered to all state agencies and includes a private coinsurance rider to protect the State Risk Management Trust Fund against loss from major perils. Insurance under the State Risk Management Trust Fund covers physical loss to buildings and contents as a result of fire, flood, lightning, windstorm or hail, explosion and smoke. The State Risk Management Trust Fund provides a lower deductible than is provided with the Department's Bridge, Property, and Business Interruption Program.

Additional insurance with the Department's Bridge, Property and Business Interruption Program is provided through a state contract that the Department of Management Services ("DMS") maintains with insurance brokers that defines perils, hazards, and coverage for several toll road systems in the State. Coverage is extended to major bridges, overpasses and underpasses, toll revenue producing buildings and structures, and use and occupancy on system operations. Use and occupancy (business interruption) coverage is subject to a seven-day waiting period and must be directly related to the physical damage that creates the inability to collect Tolls. The waiving of Tolls for evacuation and recovery efforts is not covered under the policy.

As a component of the Department, the Enterprise participates in the Florida Casualty Insurance Risk Management Trust Fund, a self-insurance fund which provides insurance for State employee workers' compensation, general liability, fleet automotive liability, federal civil rights actions, and court-awarded attorney's fees. In addition, employees are covered by the State's Employee Health Insurance Fund.

The Resolution requires that insurance proceeds, other than use and occupancy insurance, be used to restore or replace damaged facilities, to redeem Bonds, or to reimburse the Department if it has advanced funds for restoration or replacement. Proceeds of use and occupancy insurance must be deposited in the Revenue Fund.

Competing Facilities

The use of the System can save motorists time traveling between cities in the southern and central portions of the State. See Appendix A, "Traffic and Earnings Report – Table 43 Travel Time Comparisons." Other transportation improvements have the potential to affect future System traffic to varying degrees. For example, I-95 has been progressively widened in Miami-Dade, Broward, and Palm Beach Counties to ease congestion. Although most of this widening has been completed, there are other I-95 widening projects in various stages of development. These projects are not expected to have a significant adverse impact on System traffic.

I-95, I-595, and I-75 Express Lanes – The Department and local transit partners are implementing a network of tolled Express Lanes on I-95 and other major roadways in South Florida. The I-95 Express project is being built in several phases. Phase 1, which extends for seven miles between the Golden Glades interchange and I-395 in Miami-Dade County opened to traffic in January 2010. Phase 2, which extended the I-95 Express Lanes an additional 15 miles into Broward County, opened to traffic in spring 2016. Phase 3 is under construction and is scheduled for completion in spring 2024, will extend the I-95 Express Lanes from Stirling Road in Broward County to Linton Boulevard in Palm Beach County and includes a plan to add new dual express lanes in segments. Tolls on these I-95 Express Lanes are collected using SunPass and are variably priced based on congestion levels. Another major expansion project was the 10-mile I-595 corridor that includes three tolled reversible express lanes, interchange improvements, auxiliary lanes, improvements to the I-595 connection with the System, and the implementation of bus rapid transit within the I-595 corridor which opened in March 2014. In March 2018, District 4 opened four tolled express lanes on I-75 in western Broward County and northwest Miami-Dade County (between I-595 and south of Miami Gardens Drive). Additionally, a separate project, in conjunction with District 6, extended these I-75 express lanes further south to, and along, State Road 826 (Palmetto Expressway) which opened to traffic in September 2019. These express lane projects have not and are not expected to have a significant adverse impact on System traffic.

I-4 Express – Another key infrastructure project in the central Florida area is the major improvement on I-4. Termed the I-4 Express, this 21-mile project added two new express lanes in each direction in the center of I-4 from west of Kirkman Road in Orange County to east of State Road 434 in Seminole County, as well as direct connections to and from the south on the Turnpike and to and from the east on the I-4 express lanes. The I-4 Express construction was completed and opened to traffic March 2022. Tolls have been initially set at static tolls but will eventually be converted to variably priced based on congestion levels. This project has not and is not expected to have an adverse impact on System traffic.

Rail Services – The Tri-County Commuter Rail system between Miami and West Palm Beach, which began operation in January 1989, provides a public transportation alternative to the Turnpike and I-95 in south Florida. To date, this service has not noticeably affected System traffic and it is not anticipated to affect System traffic in the future.

In December 2009, the State Legislature approved SunRail, a 61-mile commuter rail system operated by the Department in central Florida. Phase 1, a 32-mile section in Volusia and Orange Counties opened in April 2014, and Phase 2 South, a 17-mile expansion in Osceola County opened in July 2018. The proposed Phase 2 North, a 12-mile extension in Volusia County is in development and construction is expected to begin in the spring of 2023 and be completed in the Summer of 2024. SunRail is expected to have a negligible impact on System traffic.

Additionally, Brightline has commenced construction of a privately-operated intercity passenger rail service for business and leisure passengers. This rail project is a 235-mile service route that will run north-south for 195 miles along the eastern coast of the State from Miami to Cocoa, with 40 additional miles of new tracks along the Beachline Expressway that will connect eastern coast segments to central Florida with a station at the Orlando International Airport. Brightline is currently in the planning stages of an extension from the Orlando International Airport to Walt Disney World and Tampa. In 2018, Brightline commenced service between West Palm Beach and Miami. Construction from West Palm Beach to Orlando began in 2019. The Department has signed agreements with Brightline authorizing the use of the Beachline Expressway right-of-way for the portion of the project that will run between Cocoa Beach and the Orlando International Airport, which is expected to be completed in 2023. Brightline is expected to have a minimal impact on System traffic.

(Remainder of page intentionally left blank)

TURNPIKE SYSTEM FINANCIAL DATA

The following tables and their components should be read in conjunction the audited financial statements of the System for Fiscal Years 2022 and 2021, attached hereto as Appendix C. The System's financial statements are subject to audit procedures as part of the audit of Florida's Comprehensive Annual Financial Report and are independently audited as described in "INDEPENDENT AUDITORS" herein.

Historical Summary of Net Position Data

The following schedule summarizes the statement of net position data for the System. This schedule was derived from the financial statements included in the annual audited financial statements of the System.

Historical Summary of Net Position Data

(in thousands of dollars)

			As of June 30,	1	
Assets	2018	<u>2019</u>	2020	2021 ¹	2022
Current Assets					
Cash and Cash Equivalents	\$828,758	\$1,064,941	\$896,836	\$559,214	\$896,948
Accrued interest and accounts receivable	8,190	9,015	7,129	5,487	14,129
Due from Other Governments	81,809	77,340	48,512	68,822	79,133
Other Current Assets	6,779	5,927	8,252	32,134	33,160
Total Current Assets	\$925,536	\$1,157,223	\$960,729	\$665,657	\$1,023,370
Non-Current Assets					
Unrestricted Investments	-	-	-	50,613	57,507
Restricted Cash and Cash Equivalents	230,944	271,810	133,977	29,702	316,227
Restricted Investments	-	=	183,239	172,549	154,999
Non-Depreciable Capital Assets	10,507,915	10,999,824	11,725,630	12,475,062	12,971,932
Depreciable Capital Assets – Net	302,260	277,183	235,334	204,134	258,338
Service Concessionaire Arrangement Receivable	77,317	75,182	72,941	70,588	68,117
Operations and maintenance deposit	-	-	-	75,000	50,000
Other Noncurrent Assets	-	-	1,120	6,294	6,394
Total Noncurrent Assets	11,118,436	11,623,999	12,352,241	13,083,942	13,883,514
Total Assets	\$12,043,972	\$12,781,222	\$13,312,970	\$13,749,599	\$14,906,884
Deferred Outflows of Resources	26,492	27,553	25,304	21,281	15,452
Total Assets and Deferred Outflows of Resources	\$12,070,464	\$12,808,775	\$13,338,274	\$13,770,880	\$14,922,336
Liabilities, Deferred Inflows of Resources, and Net Position					
Current Liabilities					
Construction Contracts and Retainage Payable	\$72,719	\$71,694	\$93,750	\$73,467	\$65,101
Current Portion of Bonds Payable	141,130	134,200	143,320	135,595	142,125
Due to governmental agencies – Current Portion	34,099	38,393	34,910	39,407	47,222
Unearned Revenue and Other Current Liabilities	2,923	2,631	3,457	5,360	4,669
Total Current Liabilities	\$250,871	\$246,918	\$275,437	\$253,829	\$259,117
Noncurrent Liabilities					
Long-Term Portion of Bonds Payable, Net	2,433,370	2,589,925	2,611,330	2,653,967	3,180,475
Due to Governmental Agencies – Less Current Portion	27,682	22,964	19,747	16,529	13,311
Unearned Revs from Other Govts & Other Noncurrent Liabilities		302	252	203	153
Total Noncurrent Liabilities	2,461,403	2,613,191	2,631,329	2,670,699	3,193,939
Total Liabilities	\$2,712,274	\$2,860,109	\$2,906,766	\$2,924,528	\$3,453,056
Deferred Inflows of Resources	\$148,382	\$141,507	\$134,632	\$132,200	\$125,229
Net Position					
Net Investment in Capital Assets	\$8,202,492	\$8,561,567	\$9,227,642	\$9,810,026	\$10,138,379
Restricted for Debt Service and Renewal and Replacement	135,824	141,888	154,304	184,404	147,624
Unrestricted	871,492	1,103,704	914,930	719,722	1,058,048
Total Net Position	\$9,209,808	\$9,807,159	\$10,296,876	\$10,714,152	\$11,344,051
Total Liabilities, Deferred Inflows, and Net Position	\$12,070,464	\$12,808,775	\$13,338,274	\$13,770,880	\$14,922,336

As discussed in Appendix C, "Audited Financial Statements of Florida's Turnpike System for Fiscal Years 2022 and 2021 – Note 1," Fiscal Year 2021 balances have been restated.

Historical Summary of Revenues, Expenses and Changes in Net Position

The following schedule summarizes the revenues, expenses and changes in net position for the System. These schedules were derived from the financial statements included in the annual audited financial statements of the System.

Historical Summary of Revenues, Expenses and Changes in Net Position

(in thousands of dollars)

_	Fiscal Year Ended June 30					
Operating Revenues	<u>2018</u>	<u>2019</u>	<u> 2020</u>	2021^{1}	<u>2022</u>	
Toll Facilities ²	\$1,017,303	\$1,052,357	\$956,260	\$969,862	\$1,099,797	
Toll Administrative Charges ³	21,217	2,205	17,288	21,065	28,000	
Concessions and Other Revenue ⁴	25,209	23,532	22,301	21,112	25,583	
Total Operating Revenues	\$1,063,729	\$1,078,094	\$995,849	\$1,012,039	\$1,153,380	
Operating Expenses						
Operations and Maintenance	\$228,905	\$235,939	\$241,050	\$250,877	\$247,556	
Business Development and Marketing	4,115	2,405	1,832	1,614	4,311	
Renewals and Replacements	77,251	121,221	147,422	155,094	116,499	
Depreciation and Amortization	47,362	54,820	60,724	59,180	42,559	
Planning and Development	33,538	29,460	27,772	43,735	30,141	
Total Operating Expenses	\$391,171	<u>\$443,845</u>	\$478,800	<u>\$510,500</u>	<u>\$441,066</u>	
Operating Income	\$672,558	\$634,249	\$517,049	\$501,539	\$712,314	
Non-operating Revenues (Expenses)						
Investment Earnings	\$20,320	\$56,978	\$62,212	(\$17,496)	(\$42,442)	
Interest Subsidy	5,551	3,561	-	-	-	
Interest Expense	(97,798)	(94,415)	(92,139)	(86,486)	(93,853)	
Other Expenses, Net	(10,853)	(7,992)	(4,517)	(9,179)	(9,761)	
Total Non-operating Expenses, Net	<u>(\$82,780)</u>	<u>(\$41,868)</u>	<u>(\$34,444)</u>	<u>(\$113,161)</u>	<u>(\$146,056)</u>	
Income Before Contributions for Capital Projects						
and Contributions to Other Governments	\$589,778	\$592,381	\$482,605	\$388,378	\$566,258	
Contributions for Capital Projects	12,241	4,970	7,112	28,898	63,641	
Increase in Net Position	\$602,019	\$597,351	\$489,717	\$417,276	\$629,899	
Net Position						
Beginning of year	\$8,607,789	\$9,209,808	\$9,807,159	\$10,296,876	\$10,714,152	
End of year	\$9,209,808	\$9,807,159	<u>\$10,296,876</u>	\$10,714,152	\$11,344,051	

As discussed in Appendix C, "Audited Financial Statements of Florida's Turnpike System for Fiscal Years 2022 and 2021 – Note 1," Fiscal Year 2021 balances have been restated.

Discussion and Analysis for Fiscal Years 2021 and 2022

Operating Revenues – Total operating revenues were \$1.15 billion in Fiscal Year 2022, an increase of \$141 million, or 14.0% compared to Fiscal Year 2021. The increase was primarily due to a \$130 million Toll revenue increase resulting from strong growth in commuter and tourist traffic. Toll administrative charges also increased due to the final conversion of the Mainline to AET which generates an increase in TOLL-BY-PLATE transactions and related administrative charges.

Total operating revenues were \$1.01 billion in Fiscal Year 2021, an increase of \$16.8 million, or 1.7% compared to Fiscal Year 2020. The increase was primarily due to a \$13.6 million Toll revenue increase resulting from strong growth in higher-paying commercial traffic, as traffic and revenues rebounded from the impact of COVID-19. In addition, Toll administrative charges increased compared to the prior Fiscal Year, primarily from the resumption of Toll administrative charges assessed on TOLL-BY-PLATE transactions that were temporarily suspended during the prior Fiscal Year in response to COVID-19.

² Fiscal Year 2019 reflects an estimated \$12 million revenue loss as a result of the 5-day toll suspension on most Turnpike facilities to aid evacuation efforts from Hurricane Dorian.

³ Toll administrative charges decreased in Fiscal Year 2019 due to the temporary waiver of the fees and administrative charges.

⁴ Concessions and other revenues peaked in Fiscal Year 2018 due to certain one-time performance penalties collected from two System vendors. Other revenue also includes transaction fees charged to certain interoperable partners and rental car companies.

Operating Expenses – Total operating expenses decreased by \$69 million, or 13.6% in Fiscal Year 2022, as compared to Fiscal Year 2021. The decrease in operations and maintenance is due to a reduction in Toll operating contracts resulting from the AET conversion of the Mainline. Renewal and replacement costs also decreased during the year due to the completion of several of the System's resurfacing projects and the timing of new projects starting throughout the year, which accounted for over 55% of the total decrease in operating expenses. Depreciation and amortization costs decreased due to the initial cost of certain assets being fully amortized during the year. Planning and development costs also decreased due to fewer studies related to future projects performed throughout the year. The Enterprise spent \$199.3 million in Fiscal Year 2022 to maintain and preserve System infrastructure in connection with the Department's condition and maintenance programs. Additionally, the Enterprise invested over \$590 million in capital assets as a part of its ongoing capital program, with a primary focus on increasing capacity and access to the System.

Total operating expenses increased by 6.6% in Fiscal Year 2021, as compared to Fiscal Year 2020. The increase was primarily a result of an increase in planning and development activity, which is attributable to the System's continued traffic growth in the past several years, the related impact to System roadways, and the continued effort to provide mobility and connectivity to System customers, which accounted for 50% of the total increase in operating expenses. The Enterprise spent \$239.4 million in Fiscal Year 2021 to maintain and preserve System infrastructure and invested over \$700 million in capital assets as a part of its ongoing capital program.

Net Position – The System's unrestricted cash balance at June 30, 2021 was approximately \$559.2 million and approximately \$897 million at June 30, 2022. The increase in unrestricted net position at June 30, 2022 compared to the prior Fiscal Year is primarily due to stronger than forecast traffic and revenues and a decrease to the Debt Service Reserve Requirement. The decrease in unrestricted net position at June 30, 2021 compared to the prior Fiscal Year is due to funding certain capital projects with cash.

Historical Summary of Revenues, Expenses and Debt Service Coverage

The following schedule summarizes the historical operating revenues and expenses for the System. For comparative purposes, debt service coverage is shown based both on Net Revenue, which is calculated as Gross Revenue less Cost of Operation and Cost of Maintenance in accordance with the Resolution, and on Gross Revenue, which reflects debt service coverage consistent with the Department's Covenant as described in "SECURITY FOR THE BONDS – Payment of Cost of Operation and Cost of Maintenance from STTF" above.

Historical Summary of Revenue and Expense and Debt Service Coverage

(in thousands of dollars)

	Fiscal Year Ended June 30				
Gross Revenue	2018	<u>2019</u>	2020	2021	2022
Toll Facilities	\$1,017,303	\$1,052,357	\$956,260	\$969,862	\$1,099,797
Toll Administrative Charges	21,217	2,205	17,288	21,065	28,000
Concession and Other	25,209	23,532	22,301	21,112	25,583
Total Gross Revenue	\$1,063,729	\$1,078,094	\$995,849	\$1,012,039	\$1,153,380
Cost of Operation and Cost Maintenance ¹					
Operations and Maintenance Expenses	\$228,905	\$235,939	\$241,050	\$250,877	\$247,556
Business Development and Marketing Expenses	4,115	2,405	1,832	1,614	4,311
Total Cost of Operations and Cost of Maintenance ¹	<u>\$233,020</u>	\$238,344	<u>\$242,882</u>	<u>\$252,491</u>	\$251,867
Net Revenue	\$830,709	\$839,750	\$752,967	<u>\$759,548</u>	\$901,513
Annual Debt Service ²	\$256,514	\$258,980	\$251,895	\$257,795	\$262,948
Net Revenue Annual Debt Service Coverage	3.24x	3.24x	2.99x	2.95x	3.43x
Gross Revenue Annual Debt Service Coverage	4.15x	4.16x	3.95x	3.93x	4.39x
Maximum Annual Debt Service	\$256,514	\$258,980	\$253,422	\$257,795	\$266,967
Net Revenue Max Annual Debt Service Coverage	3.24x	3.24x	2.97x	2.95x	3.38x
Gross Revenue Max Annual Debt Service Coverage	4.15x	4.16x	3.93x	3.93x	4.32x

¹ Cost of Operation and Cost of Maintenance do not include other Operating Expenses, being Renewal and Replacement, Depreciation and Amortization, Pollution Remediation, and Planning and Development costs.

Annual debt service for Fiscal Years 2018 and 2019 is shown net of the federal subsidy on the Series 2009B Build America Bonds, which was approximately \$5.6 million for Fiscal Year 2018 and \$3.6 million for Fiscal Year 2019. The Series 2009B Build America Bonds were redeemed July 1, 2019.

Projected Revenues, Expenses, and Debt Service Coverage

The following tables of projected revenues, expenses, and debt service coverage were prepared by the Enterprise for internal purposes. The accompanying prospective financial information was not prepared with a view toward complying with the guidelines established by the American Institute of Certified Public Accountants with respect to prospective financial information, but, in the view of the Enterprise's management, was prepared on a reasonable basis, reflects the best currently available estimates and judgments, and presents, to the best of management's knowledge and belief, the expected course of action and the expected future financial performance of the System. Neither the Enterprise's independent auditors, nor any other independent accountants, have compiled, examined or performed any procedures with respect to the projected financial information contained in these tables.

The Department does not generally publish its business plans and strategies for the System or make external disclosures of its anticipated financial position or results of operations. Accordingly, the Department does not intend to update or otherwise revise the prospective financial information to reflect circumstances existing since its preparation or to reflect the occurrence of unanticipated events even in the event that any or all of the underlying assumptions are shown to be in error. Furthermore, the Department does not intend to update or revise the prospective financial information to reflect changes in general economic or industry conditions occurring after the date hereof.

Forecast Net Revenues – The following table sets forth the projections for Net Revenues, which are Gross Revenues less Cost of Operation and Cost of Maintenance. The Toll revenue projections are based on the current Toll rate structure and do not include any statutorily-required Toll rate indexing. The Gross and Net Revenue projections do not include other revenues of the System, such as transaction fees charged to certain interoperable partners and rental car companies. The projections for operation and maintenance expenses are also conservative and include the maximum expenditures that could occur in each Fiscal Year and do not incorporate the impact of the repayment of the advance to STTF, which will reduce the System's Cost of Operation and Cost of Maintenance in each of the Fiscal Years through 2025 discussed in "SECURITY FOR THE BONDS – Payment of Costs of Operation and Maintenance from the STTF" above. The revenue projections are based on the assumptions set forth in the Traffic and Earnings Report, which was prepared in September 2022. See Appendix A, "Traffic and Earnings Report" for a detailed discussion of the projection assumptions and forecasting tools and models employed in the revenue projections. These projections were based on the best information available when the estimates were made, which was believed to be accurate. Projections are statements of opinion and are subject to future events which may cause the actual results to differ materially from those set forth herein. Undue reliance should not be placed on these projections.

Forecast Net Revenues¹ (in thousands of dollars)

	Toll	Concession	Toll Admin.	Gross	O&M	Net
Fiscal Year	Revenue	Revenue	Charges	Revenue	Expenses ²	Revenue
2023^{3}	\$1,110,514	\$9,618	\$28,690	\$1,148,822	\$270,077	\$878,745
2024	1,167,583	9,813	29,063	1,206,459	275,588	930,871
2025	1,199,269	10,013	29,354	1,238,636	297,599	941,037
2026	1,230,196	10,217	29,618	1,270,031	304,359	965,672
2027	1,265,659	10,427	29,855	1,305,941	313,027	992,914
2028	1,295,935	10,642	30,064	1,336,641	321,954	1,014,687
2029	1,326,504	10,862	30,244	1,367,610	331,150	1,036,460
2030	1,357,380	11,088	30,395	1,398,863	340,621	1,058,242
2031	1,385,654	11,320	30,517	1,427,491	350,376	1,077,115
2032	1,408,614	11,557	30,609	1,450,780	360,423	1,090,357
2033	1,430,382	11,800	30,670	1,472,852	370,773	1,102,079

Projected revenues are as shown in Appendix A, "Traffic and Earnings Report." Projected Gross and Net Revenues do not include other revenues of the System, such as transaction fees charged to certain interoperable partners and rental car companies, which are included in the System's audited financial statements with Concession Revenue. Projected Toll revenues are based on the current Toll rate structure and do not include additional Toll revenues from future Toll rate increases.

Projected O&M Expenses are as shown in Appendix A, "Traffic and Earnings Report" and include business development and marketing expenses (collectively, the Cost of Operation and Cost of Maintenance), but do not incorporate the impact of the repayment of the advance to STTF in Fiscal Years 2022 through 2025.

Revenues for Fiscal Year 2023 reflect a Toll revenue loss of \$24.3 million as a result of the suspension of Tolls on various System facilities in response to Hurricane Ian but do not include the approximately \$16.0 million in credits to eligible SunPass customers from the four-month SunPass Savings program.

Projected Revenues, Expenses, and Debt Service Coverage – The following table shows the projected debt service coverage for Fiscal Years 2023 through 2027 based on the projected Gross and Net Revenues above. For comparative purposes, the projected debt service coverage is shown based both on Net Revenue, which is calculated as Gross Revenue less Cost of Operation and Cost of Maintenance in accordance with the Resolution, and on Gross Revenue, which reflects debt service coverage consistent with the Department's Covenant as described in "SECURITY FOR THE BONDS – Payment of Cost of Operation and Cost of Maintenance from STTF" above. These projections were based on the best information available when the estimates were made, which was believed to be accurate. Projections are statements of opinion and are subject to future events which may cause the actual results to differ materially from those set forth herein. Undue reliance should not be placed on these projections.

Projected Revenues, Expenses, and Debt Service Coverage

(in thousands of dollars)

	Fiscal Year Ending June 30,				
Gross Revenue ¹	2023 ²	2024	2025	<u>2026</u>	2027
Toll Facilities	\$1,110,514	\$1,167,583	\$1,199,269	\$1,230,196	\$1,265,659
Toll Administrative Charges	28,690	29,063	29,354	29,618	29,855
Concession Revenue	9,618	9,813	10,013	10,217	10,217
Total Gross Revenue	\$1,148,822	\$1,206,459	\$1,238,636	\$1,270,031	\$1,305,941
Cost of Operation and Cost Maintenance ³	<u>\$270,077</u>	<u>\$275,588</u>	<u>\$297,599</u>	<u>\$304,359</u>	\$313,027
Net Revenue ¹	<u>\$878,745</u>	<u>\$930,871</u>	<u>\$941,037</u>	<u>\$965,672</u>	<u>\$992,914</u>
Annual Debt Service	\$273,544	\$273,180	\$272,681	\$253,870	\$254,641
Net Revenue Annual Debt Service Coverage	3.21x	3.41x	3.45x	3.80x	3.90x
Gross Revenue Annual Debt Service Coverage	4.20x	4.42x	4.54x	5.00x	5.13x
Maximum Annual Debt Service ⁴	\$273,544	\$273,180	\$272,681	\$254,641	\$254,641
Net Revenue MADS Coverage	3.21x	3.41x	3.45x	3.79x	3.90x
Gross Revenue MADS Coverage	4.20x	4.42x	4.54x	4.99x	5.13x

Projected Revenues are as shown in in Appendix A, "Traffic and Earnings Report." Projected Gross and Net Revenues do not include other revenues of the System, such as transaction fees charged to certain interoperable partners and rental car companies. Projected Toll revenues are based on the current Toll rate structure and do not include additional Toll revenues from future Toll rate increases.

Impact of Hurricane Ian

Hurricane Ian made landfall as a Category 4 storm in Florida on September 28, 2022. In advance of the storm, the Governor declared a state of emergency, and Toll collection was suspended on September 26, 2022, for the I-4 Connector, Polk Parkway, Suncoast Parkway, Veterans Expressway, and various Department-owned and -operated toll facilities across the State. The suspension of Toll collection was expanded on September 27, 2022, to additional toll facilities in Central Florida, including the Mainline from Osceola Parkway to I-75, Beachline Expressway, Seminole Expressway, Southern Connector Extension, and Western Beltway Part C. Toll collections resumed on a majority of toll facilities across the State, including the affected System facilities, on October 15, 2022. System facilities and revenues were not materially impacted by the storm and resulting Toll revenue losses for Fiscal Year 2023 were approximately \$24.3 million, or 2% of annual System revenues. The impact of Hurricane Ian on Toll revenue is not included in financial projections for Fiscal Year 2023 shown in Appendix A, "Traffic and Earnings Report."

(Remainder of page intentionally left blank)

Revenues for Fiscal Year 2023 reflect a Toll revenue loss of approximately \$24.3 million as a result of the suspension of Tolls on various System facilities in response to Hurricane Ian but do not include the approximately 16.0 million in credits to eligible SunPass customers from the four-month SunPass Savings program.

Reflects the projected Operating Maintenance Expenses, inclusive of business development and marketing expense, provided in Appendix A, "Traffic and Earnings Report," and does not incorporate the impact of the repayment of the advance to STTF in Fiscal Years 2023 through 2025.

⁴ Maximum Annual Debt Service occurs in Fiscal Year 2024 and declines thereafter.

SCHEDULE OF DEBT SERVICE

The following table shows the debt service on the Outstanding Bonds, the debt service on the 2023A Bonds, and the total debt service. Payments due on July 1 are deemed to accrue in the preceding Fiscal Year.

Fiscal	Outstanding	Debt S	Total		
Year	Debt Service ¹	Principal	Interest	Total	Debt Service
2023^{2}	\$271,669,695		\$1,874,122	\$1,874,122	\$273,543,817
2024	236,191,128	\$28,555,000	8,433,550	36,988,550	273,179,678
2025	235,610,378	30,065,000	7,005,800	37,070,800	272,681,178
2026	235,592,128	12,775,000	5,502,550	18,277,550	253,869,678
2027	245,776,978	4,000,000	4,863,800	8,863,800	254,640,778
2028	219,697,269	4,200,000	4,663,800	8,863,800	228,561,069
2029	214,282,069	4,430,000	4,432,800	8,862,800	223,144,869
2030	209,851,363	4,650,000	4,211,300	8,861,300	218,712,663
2031	207,375,063	4,880,000	3,978,800	8,858,800	216,233,863
2032	207,354,850	5,125,000	3,734,800	8,859,800	216,214,650
2033	207,366,750	5,385,000	3,478,550	8,863,550	216,230,300
2034	198,005,650	5,650,000	3,209,300	8,859,300	206,864,950
2035	182,479,388	5,935,000	2,926,800	8,861,800	191,341,188
2036	182,480,163	6,235,000	2,630,050	8,865,050	191,345,213
2037	152,771,513	6,545,000	2,318,300	8,863,300	161,634,813
2038	141,809,413	6,870,000	1,991,050	8,861,050	150,670,463
2039	141,736,363	7,215,000	1,647,550	8,862,550	150,598,913
2040	124,594,125	7,575,000	1,286,800	8,861,800	133,455,925
2041	112,166,469	7,880,000	983,800	8,863,800	121,030,269
2042	106,985,163	8,195,000	668,600	8,863,600	115,848,763
2043	100,678,825	8,520,000	340,800	8,860,800	109,539,625
2044	100,683,863	-	-	-	100,683,863
2045	93,909,888	-	-	-	93,909,888
2046	83,868,250	-	-	-	83,868,250
2047	83,866,400	-	-	-	83,866,400
2048	83,873,950	-	-	-	83,873,950
2049	65,764,275	-	-	-	65,764,275
2050	56,222,188	-	-	-	56,222,188
2051	46,969,888	-	-	-	46,969,888
2052	20,892,250	-	-	-	20,892,250
<u>Total</u>	<u>\$4,570,525,686</u>	<u>\$174,685,000</u>	<u>\$70,182,922</u>	<u>\$244,867,922</u>	<u>\$4,815,393,608</u>

Excludes debt service on the Refunded Bonds, which will be redeemed on July 1, 2023.

PROVISIONS OF STATE LAW

Bonds Legal Investment for Fiduciaries

The State Bond Act provides that all bonds issued by the Division are legal investments for state, county, municipal or other public funds, and for banks, savings banks, insurance companies, executors, administrators, trustees, and all other fiduciaries and also are securities eligible as collateral deposits for all state, county, municipal, or other public funds.

Negotiability

The 2023A Bonds will have all the qualities and incidents of negotiable instruments under the Uniform Commercial Code – Investment Securities Law of the State.

TAX MATTERS

Opinion of Bond Counsel

In the opinion of Bond Counsel, assuming continuing compliance by the Division, the Board, and the Department with the tax covenant referred to below and the accuracy of certain representations and certifications of the State as to current

² Includes approximately \$2.4 million in Fiscal Year 2023 of accrued debt service on the Refunded Bonds.

compliance with the requirements of the Internal Revenue Code of 1986, as amended (the "Code)", under existing statutes, regulations, rulings and court decisions interest on the 2023A Bonds is excluded from gross income for federal income tax purposes, and interest on the 2023A Bonds is not an item of tax preference for purposes of the federal alternative minimum tax imposed on individuals. In the case of the alternative minimum tax imposed by Section 55(b)(2) of the Code on applicable corporations (as defined in Section 59(k) of the Code), interest on the 2023A Bonds is not excluded from the determination of adjusted financial statement income. Bond Counsel is further of the opinion that the 2023A Bonds and the income thereon are not subject to taxation under the laws of the State of Florida, except as to estate taxes and taxes imposed by Chapter 220, Florida Statutes, on interest, income or profits on debt obligations owned by corporations, as defined therein.

Except as described herein, Bond Counsel will express no opinion regarding the federal income tax consequences resulting from the ownership of, receipt or accrual of interest on, or disposition of the 2023A Bonds. Prospective purchasers of 2023A Bonds should be aware that the ownership of 2023A Bonds may result in collateral federal income tax consequences, including (i) the denial of a deduction for interest on indebtedness incurred or continued to purchase or carry 2023A Bonds or, in the case of a financial institution, that portion of the owner's interest expense allocable to interest on a 2023A Bond, (ii) the reduction of loss reserve deduction for property and casualty insurance companies by the applicable statutory percentage of certain items, including interest on the 2023A Bonds, (iii) the inclusion of interest on the 2023A Bonds in the effectively connected earnings and profits (with adjustments) of certain foreign corporations doing business in the United States for purposes of a branch profits tax, (iv) the inclusion of interest on the 2023A Bonds in the passive income subject to federal income taxation of certain Subchapter S corporations with Subchapter C earnings and profits at the close of the taxable year, and (v) the inclusion of interest on the 2023A Bonds in the determination of the taxability of certain Social Security and Railroad Retirement benefits to certain recipients of such benefits.

Federal Tax Requirements

The Code includes requirements which the Division, the Board, and the Department must continue to meet after the issuance of the 2023A Bonds in order that interest on the 2023A Bonds not be included in gross income for federal income tax purposes. The failure by the Division, the Board, or the Department to meet these requirements may cause interest on the 2023A Bonds to be included in gross income for federal income tax purposes retroactive to their date of issuance. The Division, the Board, and the Department have covenanted in the Resolution to comply with the requirements of the Code in order to maintain the exclusion of interest on the 2023A Bonds from gross income for federal income tax purposes.

From time to time, there are legislative proposals pending in Congress that, if enacted into law, could alter or amend one or more of the federal tax matters described above including, without limitation, the excludability from gross income of interest on the 2023A Bonds, adversely affect the market price or marketability of the 2023A Bonds, or otherwise prevent the holders from realizing the full current benefit of the status of the interest thereon. It cannot be predicted whether or in what form any such proposal may be enacted, or whether, if enacted, any such proposal would apply to the 2023A Bonds.

On August 16, 2022, President Biden signed the Inflation Reduction Act of 2022 (H.R. 5376) into law. For tax years beginning after 2022, this legislation will impose a minimum tax of 15 percent on the adjusted financial statement income of applicable corporations as defined in Section 59(k) of the Code (which is primarily designed to impose a minimum tax on certain large corporations). For this purpose, adjusted financial statement income is not reduced for interest earned on tax-exempt obligations. Prospective purchasers that could be subject to this minimum tax should consult with their own tax advisors regarding the potential consequences of owning the 2023 A Bonds.

Original Issue Premium and Discount

The 2023A Bonds maturing in years 2024 through 2042, both inclusive (the "Premium Bonds") were offered and sold to the public at a price in excess of their stated redemption price (the principal amount) at maturity (or earlier for certain Premium Bonds callable prior to maturity). That excess constitutes bond premium. For federal income tax purposes, bond premium is amortized over the period to maturity of a Premium Bond, based on the yield to maturity of that Premium Bond (or, in the case of a Premium Bond callable prior to its stated maturity, the amortization period and yield may be required to be determined on the basis of an earlier call date that results in the lowest yield on that Premium Bond), compounded semiannually (or over a shorter permitted compounding interval selected by the owner). No portion of that bond premium is deductible by the owner of a Premium Bond. For purposes of determining the owner's gain or loss on the sale, redemption (including redemption at maturity) or other disposition of a Premium Bond, the owner's tax basis in the Premium Bond is reduced by the amount of bond premium that accrues during the period of ownership. As a result, an owner may realize taxable gain for federal income tax purposes from the sale or other disposition of a Premium Bond for an amount equal to or less than the amount paid by the owner for that Premium Bond.

The 2023A Bonds maturing in 2043 (the "Discount Bonds") were offered and sold to the public at an original issue discount ("OID"). OID is the excess of the stated redemption price at maturity (the principal amount) over the "issue price" of a Discount Bond determined under Code Section 1273 or 1274 (i.e., for obligations issued for money in a public offering, the initial offering price to the public (other than to bond houses and brokers) at which a substantial amount of the obligation of the same maturity is sold pursuant to that offering). For federal income tax purposes, OID accrues to the owner of a Discount Bond over the period to maturity based on the constant yield method, compounded semiannually (or over a shorter permitted compounding interval selected by the owner). The portion of OID that accrues during the period of ownership of a Discount Bond (i) is interest excludable from the owner's gross income for federal income tax purposes to the same extent, and subject to the same considerations discussed above, as other interest on the Certain of the 2023A Bonds, and (ii) is added to the owner's tax basis for purposes of determining gain or loss on the maturity, redemption, prior sale or other disposition of that Discount Bond.

Owners of Discount Bonds and Premium Bonds should consult with their tax advisors regarding the determination for U.S. federal income tax purposes of the amount of OID or bond premium properly accruable in any period with respect to the Discount Bonds of Premium bonds, other U.S. federal tax consequences regarding OID and bond premium, and the treatment of OID and bond premium for purposes of state and local taxes on, or based on, income.

Information Reporting and Backup Withholding

Interest paid on tax-exempt bonds such as the 2023A Bonds is subject to information reporting to the Internal Revenue Service in a manner similar to interest paid on taxable obligations. This reporting requirement does not affect the excludability of interest on the 2023A Bonds from gross income for federal income tax purposes. However, in conjunction with that information reporting requirement, the Code subjects certain non-corporate owners of the 2023A Bonds, under certain circumstances, to "backup withholding" at the rates set forth in the Code, with respect to payments on the 2023A Bonds and proceeds from the sale of the 2023A Bonds. Any amount so withheld would be refunded or allowed as a credit against the federal income tax of such owner of the 2023A Bonds. This withholding generally applies if the owner of the 2023A Bonds (i) fails to furnish the payor such owner's social security number or other taxpayer identification number ("TIN"), (ii) furnished the payor an incorrect TIN, (iii) fails to properly report interest, dividends, or other "reportable payments" as defined in the Code, or (iv) under certain circumstances, fails to provide the payor or such owner's securities broker with a certified statement, signed under penalty of perjury, that the TIN provided is correct and that such owner is not subject to backup withholding. Prospective purchasers of the 2023A Bonds may also wish to consult with their tax advisors with respect to the need to furnish certain taxpayer information in order to avoid backup withholding.

State Taxes

The 2023A Bonds and the income thereon are not subject to taxation under the laws of the State of Florida, except estate taxes and taxes under Chapter 220, Florida Statutes, on interest, income, or profits on debt obligations owned by corporations, as defined therein. Florida laws governing the imposition of estate taxes do not provide for an exclusion of state or local bonds from the calculation of the value of the gross estate for tax purposes. Florida's estate tax is generally calculated on the basis of the otherwise unused portion of the federal credit allowed for state estate taxes. Under Chapter 198, Florida Statutes, all values for state estate tax purposes are as finally determined for federal estate tax purposes. Since state and local bonds are included in the valuation of the gross estate for federal tax purposes, such obligations would be included in such calculation for Florida estate tax purposes. Prospective owners of the 2023A Bonds should consult their own attorneys and advisors for the treatment of the ownership of the 2023A Bonds for estate tax purposes. The 2023A Bonds and the income thereon are subject to the tax imposed by Chapter 220, Florida Statutes, on interest, income, or profits on debt obligations owned by corporations and other specified entities.

INDEPENDENT AUDITORS

The Enterprise's financial statements as of and for the year ended June 30, 2022, have been audited by RSM US LLP, independent auditors, as stated in their report dated December 7, 2022, appearing therein. Their opinion was unmodified with respect thereto. RSM US LLP has not been engaged to perform and has not performed, since the date of its report, included herein, any procedures on the financial statements addressed in that report. A copy of the Enterprise's audited financial statements for Fiscal Years 2022 and 2021 is attached hereto as Appendix C.

MISCELLANEOUS

Variable Rate Debt and Derivatives

The Division does not generally issue variable rate debt or enter into derivative contracts in connection with its bond issues. The Division does not have any outstanding variable rate debt and has not entered into any derivative transactions on behalf of the State or any of its agencies.

Verification of Mathematical Calculations

The arithmetical accuracy of the mathematical computations supporting the adequacy of the maturing principal amounts of, and interest earned on, the investments purchased with funds deposited in the Escrow Deposit Trust Fund pursuant to the Escrow Deposit Agreement to pay the principal of and interest on the Refunded Bonds will be verified by Causey Demgen & Moore, P.C., Certified Public Accountants, as a condition of the delivery of the 2023A Bonds.

Investment of Funds

All State funds are invested by either the State's Chief Financial Officer or the Board. At closing, the proceeds of the 2023A Bonds, net of issuance costs, will be deposited in the Escrow Deposit Trust Fund and invested by the Board, as Escrow Agent, pursuant to the Escrow Deposit Agreement, as described under the heading "THE REFUNDING PROGRAM" above.

Funds Held Pursuant to the Resolution – The Resolution directs the manner in which funds held in the various funds and accounts for the Bonds may be invested. The Board manages the funds created pursuant to the Resolution, except for the Turnpike Plan Construction Fund, the Renewal and Replacement Fund, and the General Reserve Fund, which are held in the State Treasury. Moneys in the funds and accounts may generally be invested and reinvested in Permitted Investments as defined in the Resolution, except that the Renewal and Replacement Fund and the General Reserve Fund may be invested as provided by law. All investments must mature not later than the dates on which moneys are needed for their authorized purposes. Income and interest received upon any investments of the moneys is deposited in the Revenue Fund and used in the same manner and order of priority as other moneys on deposit therein, unless otherwise provided by the Resolution; provided that investment earnings on moneys in the Rebate Fund and the Turnpike Plan Construction Fund are deposited therein, respectively.

Investment by the Chief Financial Officer – Funds held in the State Treasury are invested by internal and external investment managers. As of June 30, 2022, the ratio was approximately 61% internally managed funds, 33% externally managed funds, and 6% in an externally managed Security Lending program. The total portfolio market value on June 30, 2022, was \$57.199 billion.

Under State law, the State Treasury is charged with investing funds of each State agency and the judicial branch. As of June 30, 2022, \$50.431 billion of the investments in the Treasury consisted of accounts held by State agencies that are required by law to maintain their investments in the State Treasury; additionally, \$6.769 billion as of this date consisted of moneys held by certain boards, associations, or entities created by the Florida Constitution or State law that are not required to maintain their investments with the State Treasury and are permitted to withdraw these funds from the State Treasury.

As provided by State law, the State Treasury must be able to timely meet all disbursement needs of the State. Accordingly, the State Treasury allocates its investments to provide for estimated disbursements plus a cushion for liquidity in instances of greater than expected disbursement demand. To this end, a portion of State Treasury's investments are managed for short term liquidity and preservation of principal. The remainder is managed to obtain maximum yield, given the safety parameters of State law and State Treasury's Comprehensive Investment Policy. Investments managed for short term liquidity and preservation of principal are managed "internally" by State Treasury personnel. The majority of investments managed for a maximum return are managed by "external" investment companies hired by the State.

The Externally Managed Investment Program provides long term value while limiting risk appropriately and provides a backup source of liquidity. External investment strategy focuses on medium term and long-term fixed income securities, rather than money market instruments, in order to take advantage of higher returns historically achieved by such securities. Portfolio managers are hired to actively manage funds. These funds may be invested in U.S. Treasury government agency obligations, investment grade corporate debt, municipal debt, mortgage-backed securities, asset backed securities, and U.S. dollar denominated investment grade foreign bonds that are registered with the Securities and Exchange Commission. The managers may also use leveraging techniques such as forward purchase commitments, and interest rate futures.

Investment by the Board – The Board manages investment of assets on behalf of the members of the Florida Retirement System (the "FRS") Defined Benefit Plan. It also acts as sinking fund trustee for most State bond issues and oversees the

management of FRS Investment Plan investment options, Florida Hurricane Catastrophe Fund moneys, a short-term investment pool for local governments, and smaller trust accounts on behalf of third-party beneficiaries.

The Board adopts specific investment policy guidelines for the management of its funds which reflect the long-term risk, yield, and diversification requirements necessary to meet its fiduciary obligations. As of June 30, 2022, the Board directed the investment/administration of 27 funds.

As of June 30, 2022, the total market value of the FRS (Defined Benefit) Trust Fund was approximately \$180 billion. The Board an investment strategy which allocates assets to different investment types. The long-term objective is to meet liability needs as determined by actuarial assumptions. Asset allocation levels are determined by the liquidity and cash flow requirements of the FRS, absolute and relative valuations of the asset class investments, and opportunities within those asset classes. Funds are invested internally and externally under a Defined Benefit Plan Investment Policy Statement.

The Board uses a variety of derivative products as part of its overall investment strategy. These products are used to manage risk or to execute strategies more efficiently or more cost effectively than could be done in the cash markets. They are not used to speculate in the expectation of earning extremely high returns. Any of the products used must be within investment policy guidelines designed to control the overall risk of the portfolio.

The Board invests assets in 26 designated funds other than the FRS (Defined Benefit) Trust Fund. As of June 30, 2022, the total market value of these funds equaled approximately \$48.092 billion. Each fund is independently managed by the Board in accordance with the applicable documents, legal requirements, and investment plans. Liquidity and preservation of capital are preeminent investment objectives for most of these funds, so investments for these are restricted to high quality money market instruments (e.g., cash, short term treasury securities, certificates of deposit, banker's acceptances, and commercial paper). The term of these investments is generally short but may vary depending upon the requirements of each trust and its investment plan.

Bond Ratings

Fitch Ratings ("Fitch"), Moody's Investors Service ("Moody's), and S&P Global Ratings ("S&P") (collectively, the "Rating Agencies"), have assigned their municipal bond ratings of AA (stable outlook), Aa2 (stable outlook), and AA (stable outlook), respectively to the 2023A Bonds. Such ratings reflect only the respective views of such Rating Agencies at the time such ratings were issued, and an explanation of the significance of such ratings may be obtained from any of the respective Rating Agencies.

The Division and the Department furnished to such Rating Agencies certain information and materials in respect to the State and the 2023A Bonds. Generally, Rating Agencies base their ratings on such information and materials and on investigations, studies and assumptions made by the Rating Agencies. There is no assurance that such ratings will be maintained for any given period of time or that they may not be lowered, suspended or withdrawn entirely by the Rating Agencies, or any of them, if in their or its judgment, circumstances warrant. Any such downward change in, suspension of or withdrawal of such ratings may have an adverse effect on the market price of the 2023A Bonds.

Certain companies provide either bond insurance or reserve account surety bonds on various series of Outstanding Bonds. Currently, AG Muni is rated AA (stable outlook) and A1 (stable outlook) by S&P and Moody's, respectively; and MBIA and National, which has reinsured all of MBIA's US public finance transactions, are rated Caa1 (stable outlook) and Baa2 (stable outlook), respectively by Moody's. The Rating Agencies have all withdrawn their ratings for Ambac and FGIC; additionally, Fitch has withdrawn its ratings for AG Muni and MBIA, and S&P has withdrawn its ratings for MBIA and National. Potential investors are directed to the Rating Agencies for additional information on these financial guarantors.

Environmental Risk Factors

With more than 2,000 linear miles of coastline and relatively low elevations, the State's weather and natural resources affect its economy in a variety of ways. Economic activity attributable to in-migration and tourism represents a significant part of the State's economy, and the State's warm weather and beaches are responsible for attracting seasonal and permanent residents and tourists to the State. In addition, a majority of the State's residents live and work in coastal counties. Because of the State's reliance on its natural resources to generate business and sustain in-migration, its economy and financial condition may be vulnerable to the impacts of environmental events, including hurricanes and inland and coastal flooding, as well as long-term environmental risks associated with climate change, such as sea level rise.

The State has effectively responded to past environmental events because of its financial resources, emergency response system, and dedicated leadership and regulatory programs focused on addressing environmental risks. However, the

frequency of environmental events, such as hurricanes, may increase on an annual basis according to models and forecasts. The State's demographic and economic growth have steadily increased the value of property at risk from any single environmental event even as improvements in building codes and innovations in construction have reduced disaster mortality. Consequently, the magnitude of the impact on the State's operations, economy, or financial condition from environmental risks is indeterminate and is unpredictable for future environmental events. There can be no assurance that such risks will not have an adverse effect on the operations, economy, or financial condition of the State.

Resources – The State has a variety of resources available to respond to damage caused by environmental events. The State has financial reserves available to cover response-related expenditures, and, in most cases, the State can request reimbursement from federal relief funds to pay for a portion of such expenditures. Further, upon a declaration of a state of emergency, State law provides the Governor broad spending authority to meet financial needs resulting from a disaster, including access to a \$500 million Emergency Preparedness and Response Fund. Notwithstanding multiple hurricanes, State finances and the economy have only experienced temporary economic disruption. In addition, the State has improved its resiliency to the threat of environmental risks through the establishment of the Florida Hurricane Catastrophe Fund and the Citizens Property Insurance Corporation to stabilize the property insurance market in the State.

Emergency Response – The State can respond to the impacts of environmental events through its robust emergency response system. The Division of Emergency Management ("DEM") was established as part of the State's structure to plan for and respond to both natural and manmade disasters. In addition to coordinating disaster response activities, DEM prepares and implements a statewide Comprehensive Emergency Management Plan and routinely conducts extensive exercises to test State and county emergency response capabilities.

Leadership – The State's response to environmental risks includes the creation of State-level leadership positions to help coordinate resilience efforts through the State's 67 counties and over 400 cities. Although a portion of environmental resiliency efforts in each county or city falls on its respective local government leadership, State-level leadership provides valuable resources and support to the State's local governments. Statewide resiliency efforts are directed and coordinated by Statewide Office of Resilience within the Executive Office of the Governor. The office was created in law in 2022 and is led by the Chief Resilience Officer, a position that was created by the Governor in 2019, to, in part, develop and coordinate the implementation of a comprehensive statewide resilience plan with goals designed to adapt to the environmental challenges facing the State's communities. Also in 2019, the Governor created the Office of Environmental Accountability and Transparency within DEP, led by the State's Chief Science Officer, to conduct scientific research that focuses on current and emerging environmental concerns most pressing to Floridians. The Chief Science Officer is charged with coordinating and prioritizing scientific data, research, monitoring, and analysis needs to ensure alignment with current and emerging environmental concerns most pressing to the State.

Regulatory Programs and Planning – State level:

Building and Development: The State's resilience to environmental risks has been enhanced through state law restrictions and targeted regulatory programs. Coastal construction is regulated by DEP in various ways in order to protect Florida's beaches and dunes from imprudent construction. For example, under the Coastal Zone Protection Act, Florida law imposes strict construction standards for most activities within the "coastal building zone", which covers over 1,500 feet from the coastline. Further, the Office of Resilience and Coastal Protection was created within DEP to focus time, energy, and resources into resiliency issues. DEP regulations include a prohibition on most construction within 50 feet of the mean highwater line, known as the 50-foot setback. Also, DEP requires new construction in the coastal areas with higher risks of environmental impacts to meet more stringent standards and demonstrate that the proposed project will not result in a significant adverse impact. Additionally, for coastal areas that are further inland, DEP makes 30-year erosion projections and generally will not issue construction permits for areas projected to be within the erosion projection. In lieu of meeting State law restrictions, local governments may establish coastal construction zoning and building codes as long as they are preapproved by DEP. In addition, entities must conduct and submit to DEP a sea level impact projection (SLIP) study prior to commencing construction designs that minimize future flood risk, and DEP and the Chief Science Officer review the SLIP studies to help inform policies and guidance to address sea level rise issues that may arise on a statewide basis.

Clean Water: In 2020, the State enacted the Clean Waterways Act that strengthens regulatory requirements and provides a wide range of water-quality protection provisions aimed at minimizing the impact of known sources of nutrient pollution, including stormwater-related pollution. The Clean Waterways Act directed DEP and the State's water management districts (the "WMDs") to update stormwater design and operation regulations using the latest scientific information. To reach this objective, DEP created the Clean Waterways Act Technical Advisory Committee to develop and provide consensus on stormwater rulemaking recommendations for DEP and the WMDs. The Committee's recommendations were finalized in 2022 and will be used to strengthen stormwater design and operation regulations in the Florida Administrative Code.

Flooding and Sea level Rise: In 2021, the State enacted a law that requires DEP to develop a Comprehensive Statewide Flood Vulnerability and Sea Level Rise Data Set and Assessment, including statewide sea level rise projections, containing information necessary to determine the risks of flooding and sea level rise to inland and coastal communities. The law also directed DEP to develop the Statewide Flooding and Sea Level Rise Resilience Plan consisting of ranked projects addressing the risks of flooding and sea-level rise to communities in the state. DEP selected, and the Legislature funded 76 projects statewide totaling more than \$270 million, for the first annual plan. The State also provided DEP with supplemental Resilient Florida funding for 189 additional implementation projects totaling over \$404 million in state matching funds. In addition to the Statewide Resilience Plan, in 2022, the Legislature has directed the Department of Transportation to develop a resilience action plan for the State Highway System based on current conditions and forecasted future events. In order to support the development of standardized statewide sea level rise and flood projections, the legislature created the Florida Flood Hub for Applied Research and Innovation within the University of South Florida ("USF") College of Marine Science. USF's College of Marine Science will serve as the lead institution to coordinate efforts to inform local governments of potential flood risks and support applied research and innovation to address flooding and sea-level rise in the State.

Regulatory Programs and Planning – Local Level:

DEP implements programs related to sea-level rise and coastal issues that offer technical assistance and funding to communities to address coastal flooding, erosion, and ecosystem changes, including the Beach Management Funding Assistance Program and the Florida Resilient Coastlines Program. Further, the Resilient Florida Grant Program was created in 2021 to provide grants to counties and municipalities for community resiliency planning, such as vulnerability assessments, plan development, and projects to adapt critical assets in those communities. The Resilient Florida Grant Program is available to both coastal and inland communities to address current and projected sea-level rise and flooding risks.

On a regional level, Broward, Miami-Dade, Monroe, and Palm Beach Counties formed a collaboration, the Southeast Florida Regional Climate Change Compact (the "Compact"), to address climate change. The Compact's work includes developing a Regional Climate Action Plan and developing a Unified Sea-Level Rise Projection. Many local governments in southeast Florida have since incorporated the Compact's projections into their planning documents and policies. Other collaborative resilience partnerships are forming in other regions to provide regional support to local governments, often times in conjunction with the State's regional planning councils, and funded, in part, by regional resilience entity grants from DEP. Local governments in coastal areas are required to have a "Perils of Flood" coastal management element in their comprehensive plans that uses principles to reduce flood risk and eliminate unsafe development in coastal areas. In certain coastal areas, local governments are authorized to establish an "adaptation action area" designation in their comprehensive plan to develop policies and funding priorities that improve coastal resilience and plan for sea-level rise.

For a discussion of the environmental feasibility studies and other evaluations of the potential impacts to the State's environment, as well as mitigation of such impacts, that the Department conducts prior to the construction of new Turnpike Projects, see "THE TURNPIKE SYSTEM – Project Development Process" above.

Information Technology Security

Similar to other large organizations, the State relies on electronic systems and information technologies ("IT") to conduct operations. Protecting the State's IT infrastructure and data is essential to delivering government services. The State maintains a security posture designed to protect data, deter attacks on IT infrastructure, and respond to security incidents to minimize the impact on operations. The State has also historically maintained reserve funds and a liquidity position that provide the ability to respond to potential incidents.

The State has defended against cyber-attacks in the past, and cyber-attacks are an on-going risk to the State's IT infrastructure and data. Despite the State's robust cybersecurity policies and procedures designed to protect their data and IT infrastructure, no assurance is given that such security measures will prevent cyber-attacks, nor can any assurance be given that any cyber-attacks, if successful, will not have a material impact on State operations.

The Florida Digital Service ("FDS"), created within DMS, is the lead entity for cybersecurity for the State and is led by the State Chief Information Officer who is charged with implementing the State's comprehensive framework for addressing cybersecurity and establishing standards and processes consistent with best practices for IT security across all State agencies. The FDS is responsible for assessing cybersecurity risks and determining appropriate security measures for State agencies and local governments; creating and annually updating the statewide cybersecurity strategic plan, including security goals and objectives and performance monitoring; and annually reviewing each State agency's IT security plans. FDS is also responsible for maintaining the framework used by State agencies and local governments to conduct risk assessments and reporting of security incidents. State law requires State agencies to annually review and consider upgrades to computing and software applications to help mitigate against potential breaches. Within Florida's emergency response capabilities through DEM, FDS

established a Cybersecurity Operation Center ("CSOC") that creates a centralized threat clearinghouse and site for incident response coordination. The CSOC is staffed by cybersecurity experts that help to monitor threats and vulnerabilities faced by state agencies and local governments during emergency and regular operations. The Florida Cybersecurity Advisory Council, comprised of cybersecurity experts from outside of State government, serves as an additional resource to assist State agencies and local governments by reviewing cybersecurity policies, assessing ongoing and potential risks, assisting the FDS in developing cybersecurity best practice and examining inconsistencies between state and federal law regarding cybersecurity.

Additionally, the Department has policies and procedures in place to protect its data, IT infrastructure, and electronic systems; such policies and procedures incorporate protections for Toll operations, including the collection and disbursement of Toll revenues. The Office of Information Technology and the Security Risk and Compliance Office within the Enterprise are designed to protect data, information, and critical resources related to the Enterprise's Toll operations and systems, including SunPass, from a wide range of threats in order to ensure business continuity and minimize business risk to Toll operations and related systems. The Department protects such Toll operations and related systems through the establishment and implementation of a suitable set of controls, including policies, processes, procedures, organizational structures, and software and hardware functions. This set of controls includes measures which govern the acquisition, privacy, security, and confidentiality of data, especially highly sensitive data, and the responsibilities of offices and individuals for such data to protect data and information, and IT infrastructure, electronic systems, and assets, and to preserve privacy. This set of controls is monitored, reviewed, and improved, where necessary, to ensure that the specific security and business objectives of the Enterprise's Toll operations activities are met.

The Board acts as the fiscal agent for the bonds issued by the Division on behalf of the State and its agencies, including the Department. As trustee for the Division's bond programs, the Board protects its data and IT infrastructure, including data and information related to bond programs, through a multifaceted cybersecurity strategy. The Board's cybersecurity strategy includes a comprehensive set of security policies and procedures, which are designed to guide staff in their cybersecurity responsibilities; a security awareness program, which educates staff on active cybersecurity threats and security best practices; a risk-based threat and vulnerability management program; and a managed threat detection and incident response service which is continuously monitored by a third-party service provider. Additionally, the Board has implemented access and authentication protocols, which include multi-factor authentication and industry standard encryption to protect data in transit and at rest. As a further precaution, the Board's cybersecurity program is subjected to routine internal audits to evaluate the effectiveness of the program, as well as annual external audits and penetration testing to identify opportunities to improve its security posture. The Board's cybersecurity strategy is supported by administrative and technical controls, which assist in identifying potential threats and preventing attacks that may target the Board's data and IT systems. In the event a cybersecurity issue arises, the Board has an incident response capability to quickly address such issues, including comprehensive plans and external services to assist with incident response, crisis communication, and breach notification management.

Litigation

There is no litigation pending, or to the knowledge of the Department or the Division, threatened, which if successful would have the effect of restraining or enjoining the issuance or delivery of the 2023A Bonds or questioning or affecting the validity of the 2023A Bonds or the proceedings and authority under which the 2023A Bonds are to be issued. The Department and the Division from time to time engage in certain routine litigation the outcome of which would not be expected to have any material adverse effect on the issuance and delivery of the 2023A Bonds or the Turnpike System.

Legal Matters

The legal opinion of Greenberg Traurig, P.A., Miami, Florida, approving certain legal matters, will be provided on the date of delivery of the 2023A Bonds, as well as a certificate, executed by appropriate State officials, to the effect that to the best of their knowledge the Official Statement, as of its date and as of the date of delivery of the 2023A Bonds, does not contain an untrue statement of a material fact or omit to state a material fact which should be included herein for the purpose for which the Official Statement is intended to be used, or which is necessary to make the statements contained herein, in the light of the circumstances under which they were made, not misleading. A proposed form of the legal opinion of Bond Counsel is attached hereto as Appendix H.

Continuing Disclosure

The Department will undertake, for the benefit of the beneficial owners and the Registered Owners of the 2023A Bonds, to provide, or cause to be provided, certain annual financial information and operating data and to provide notices of certain material events. Such annual financial information and operating data will be transmitted to the Municipal Securities Rulemaking Board (the "MSRB") using its Electronic Municipal Market Access System ("EMMA"). Any notice of material events will also be transmitted to the MSRB using EMMA. This undertaking is being made in order to assist the underwriters

in complying with Rule 15c2-12 of the Securities and Exchange Commission (the "Rule"). The form of the undertaking is set forth in Appendix I, "Form of Continuing Disclosure Agreement." The Division has policies and procedures in place to assist the Department in complying with disclosure undertakings. Neither the Department nor the Division has failed, in the previous five years, to comply in all material aspects with any prior disclosure undertakings.

From time to time, the Department may voluntarily submit additional information that is not required by any of the Department's continuing disclosure undertakings on EMMA or the Division's website at https://www.sbafla.com/bond/. Information specific to the Turnpike System may be found on various pages of the Division's website, including https://www.sbafla.com/bond/Bond-Programs/Toll-Facilities-Turnpike; however, the information on the Division's website is not incorporated by reference into this Official Statement and the Division is not obligated to provide or update such information at any time in the future. Additionally, the Division may independently provide periodic information about the financial and operating performance of the State and its agencies on its website. In such instances, neither the Department nor the Division will have any obligation to update such information or include it in any future submission.

Underwriting

Morgan Stanley & Co, LLC (the "Underwriter") has agreed to purchase the 2023A Bonds at an aggregate purchase price of \$190,308,035.10 (which represents the par amount of the 2023A Bonds plus a net original issue premium of \$15,873,557.85 and minus the Underwriter's discount of \$250,522.75). The Underwriter may offer and sell the 2023A Bonds to certain dealers (including dealers depositing bonds into investment trusts, including trusts managed by the Underwriter) at prices lower than the offering prices. The offering prices or yields on the 2023A Bonds set forth on the inside front cover may be changed after the initial offering by the Underwriter.

The Underwriter has entered into a distribution agreement with its affiliate, Morgan Stanley Smith Barney LLC. As part of the distribution arrangement, the Underwriter may distribute municipal securities to retail investors through the financial advisor network of Morgan Stanley Smith Barney LLC. As part of this arrangement, the Underwriter may compensate Morgan Stanley Smith Barney LLC for its selling efforts with respect to the 2023A Bonds.

Execution of Official Statement

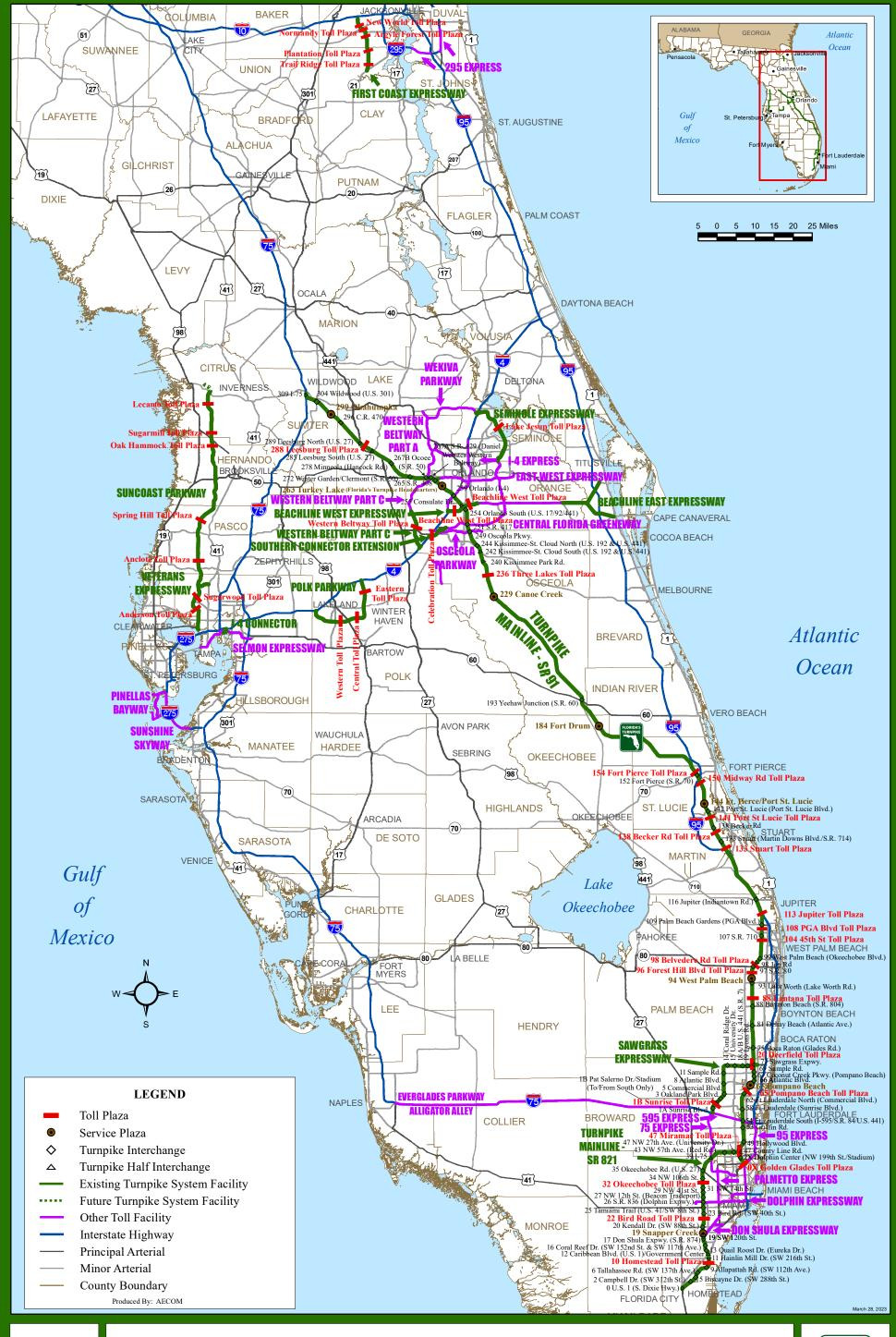
The execution and delivery of this Official Statement have been duly authorized by the Department and the Division.

STATE OF FLORIDA
DEPARTMENT OF TRANSPORTATION

JARED W. PERDUE, P.E. Secretary

DIVISION OF BOND FINANCE of the STATE BOARD OF ADMINISTRATION

J. BEN WATKINS III Director









TRAFFIC AND EARNINGS REPORT FOR FLORIDA'S TURNPIKE SYSTEM

September 2022

Prepared for the

Florida Department of Transportation

By

AECOM Technical Services, Inc.

[This page intentionally left blank]

TABLE OF CONTENTS

PAGE

1.	Int	roduction – Florida's Transportation Infrastructure	1
	1.1	Florida's Turnpike System	
	1.1.1 1.1.2	Mainline	
	1.1.2	Sawgrass Expressway	
	1.1.3	Veterans Expressway	
	1.1.5	Southern Connector Extension	
	1.1.6	Polk Parkway	
	1.1.7	Suncoast Parkway	
	1.1.8	Daniel Webster Western Beltway, Part C	
	1.1.9	I-4 Connector	
	1.1.10		
	1.1.11	1	
	1.2	Other Transportation Facilities	
2.	Tol	Il Collection and Historical Traffic Devanue and Ermanaea	11
۷.		Il Collection and Historical Traffic, Revenue and Expenses	
	2.1	Existing Turnpike System	11
	2.1.1	Mainline-SR 821 – Florida City-Miramar	15
	2.1.2	Mainline-SR 91 – Golden Glades/Miramar-Wildwood	16
		2.1.2.1 Mainline-SR 91 (MP 0X to MP 88) – Golden Glades/Miramar-Boynton Beach	16
		2.1.2.2 Mainline-SR 91 (MP 88 to MP 236) – Boynton Beach-Kissimmee	18
		2.1.2.3 Mainline-SR 91 (MP 236 to MP 309) – Kissimmee-Wildwood	18
	2.1.3	Mainline-Beachline West Expressway (SR 528) – Orlando	
	2.1.4	Total Mainline – Traffic and Revenue	
	2.1.5	Sawgrass Expressway	
	2.1.6	Seminole Expressway	
	2.1.7	Veterans Expressway	
	2.1.8	Southern Connector Extension	
	2.1.9	Polk Parkway	
	2.1.10	•	
	2.1.11	• •	
	2.1.12		
	2.1.13	· · · · · · · · · · · · · · · · · · ·	
	2.1.14	1 ,	
	2.1.15 2.2	Total Traffic Transactions and Toll Revenue Concession Revenue	
	2.2	Concession Revenue	37
	2.3	Operations and Maintenance Expenses	39
	2.4	Net Revenue	40
3.	Pro	ojected Traffic, Revenue and Expenses	40
	3.1	Factors Affecting Turnpike System Traffic and Revenue	40
	3.1.1	COVID-19 Impact	41

3.1.2	Recessionary Impacts	41
3.1.3	Socioeconomic Indicators	43
3.1.4	Fuel Prices	46
3.1.5	Turnpike Improvements	47
3.1.6	Other Transportation Improvements	49
3.1.7	Historical and Planned Toll Changes	50
3.1.8	Toll Elasticity	51
3.1.9	Travel Time Comparisons	51
3.2	Summary of Assumptions	52
3.3	Forecasting Methodology	53
3.4	Traffic and Toll Revenue Forecasts	54
3.4.1	Mainline	55
3.4.2	Sawgrass Expressway	55
3.4.3	Seminole Expressway	56
3.4.4	Veterans Expressway	56
3.4.5	Southern Connector Extension	57
3.4.6	Polk Parkway	58
3.4.7	Suncoast Parkway	58
3.4.8	Daniel Webster Western Beltway, Part C	59
3.4.9	I-4 Connector	59
3.4.10	0 Beachline East Expressway	60
3.4.11	1 First Coast Expressway	61
3.4.12	2 Total Traffic Transactions and Toll Revenue Forecasts	61
3.5	Concession Revenue Forecasts	63
3.6	Operations and Maintenance Expense Forecast	63
3.7	Net Revenue	64
3.8	Conclusion	65

LIST OF TABLES	PAGE
Table 1 Turnpike Revenue Bond History Since 1989	2
Table 2 Mainline Interchanges and Service Areas	5
Table 3 Mainline Capacity Improvements	6
Table 4 Toll Increases and Toll Modifications	13
Table 5 Comparative Passenger Car Tolls	14
Table 6 Mainline-SR 821 Tolls by Vehicle Class	15
Table 7 Mainline-SR 91 Tolls by Vehicle Class	17
Table 8 Mainline-Beachline West Expressway Tolls by Vehicle Class	19
Table 9 Mainline Traffic Transactions and Toll Revenue FY 2013-2022	19
Table 10 Mainline Interchanges Opened Since 1990	21
Table 11 Sawgrass Expressway Tolls by Vehicle Class	
Table 12 Sawgrass Expressway Traffic Transactions and Toll Revenue FY 2013-2022	23
Table 13 Seminole Expressway Tolls by Vehicle Class	24
Table 14 Seminole Expressway Traffic Transactions and Toll Revenue FY 2013-2022	24
Table 15 Veterans Expressway Tolls by Vehicle Class	
Table 16 Veterans Expressway Traffic Transactions and Toll Revenue FY 2013-2022	26
Table 17 Southern Connector Extension Tolls by Vehicle Class	27
Table 18 Southern Connector Extension Traffic Transactions and Toll Revenue FY 2013-2022.	28
Table 19 Polk Parkway Tolls by Vehicle Class	
Table 20 Polk Parkway Traffic Transactions and Toll Revenue FY 2013-2022	29
Table 21 Suncoast Parkway Tolls by Vehicle Class	30
Table 22 Suncoast Parkway Traffic Transactions and Toll Revenue FY 2013-2022	31
Table 23 Daniel Webster Western Beltway, Part C Tolls by Vehicle Class	31
Table 24 Daniel Webster Western Beltway, Part C Traffic Transactions and Toll Revenue FY 2	
Table 25 I-4 Connector Tolls by Vehicle Class	33
Table 26 I-4 Connector, Traffic Transactions and Toll Revenue FY 2014-2022	
Table 27 Beachline East Expressway, Traffic Transactions and Toll Revenue FY 2015-2022	34
Table 28 First Coast Expressway Tolls by Vehicle Class	
Table 29 First Coast Expressway, Traffic Transactions and Toll Revenue FY 2020-2022	35
Table 30 Turnpike System Traffic Transactions FY 2013-2022	
Table 31 Turnpike System Toll Revenue FY 2012-2022	
Table 32 Concession Revenue FY 2013-2022	38
Table 33 Operations and Maintenance Expenses FY 2013-2022	39
Table 34 Revenue and Expense Summary FY 2013-2022	40
Table 35 Florida Population, 1950-2020	
Table 36 Turnpike Service Area Population by County 1980-2021	44
Table 37 State and County Population 1990-2030 Forecast	45
Table 38 Comparison of Home Ownership, Housing Units and Households Among Five Most F	Populous
States	45
Table 39 Comparison of Growth Indices 1980-2021	46
Table 40 Florida's Turnpike System FY 2022 SunPass® Participation	
Table 41 Florida's Turnpike System Number of SunPass® Lanes	49
Table 42 Illustrative Tolls vs. Consumer Price Index	
Table 43 Travel Time Comparisons	52
Table 44 Travel Demand Models Used for Forecasting Turnpike Traffic	
Table 45 Mainline Traffic and Toll Revenue FY 2023-2033 Forecast	
Table 46 Sawgrass Expressway Traffic and Toll Revenue FY 2023-2033 Forecast	55
Table 47 Seminole Expressway Traffic and Toll Revenue FY 2023-2033 Forecast	
Table 48 Veterans Expressway Traffic and Toll Revenue FY 2023-2033 Forecast	

Table 49 Southern Connector Extension Traffic and Toll Revenue FY 2023-2033 Forecast	57
Table 50 Polk Parkway Traffic and Toll Revenue FY 2023-2033 Forecast	58
Table 51 Suncoast Parkway Traffic and Toll Revenue FY 2023-2033 Forecast	58
Table 52 Daniel Webster Western Beltway, Part C Traffic and Toll Revenue FY 2023-2033 Forecast	59
Table 53 I-4 Connector Traffic and Toll Revenue FY 2023-2033 Forecast	60
Table 54 Beachline East Expressway Traffic Transactions and Toll Revenue FY 2023-2033 Forecast	60
Table 55 First Coast Expressway Traffic Transactions and Toll Revenue FY 2023-2033 Forecast	61
Table 56 Existing Turnpike System Traffic Transactions FY 2023-2033 Forecast	62
Table 57 Existing Turnpike System Toll Revenue FY 2023-2033 Forecast	62
Table 58 Turnpike System Concession Revenues FY 2023-2033 Forecast	63
Table 59 Turnpike System Operations and Maintenance Expenses FY 2023-2033 Forecast	64
Table 60 Turnpike System Net Revenues FY 2023-2033 Forecast	64

LIST OF FIGURES	PAGE
Figure 1 Unemployment Rate	42
Figure 2 Weekly Florida Gas Prices (Average of All Grades)	46

This page intentionally left blank]



September 23, 2022

Ms. Nicola Liquori, CPA Executive Director and Chief Executive Officer – Florida's Turnpike Enterprise Milepost 263, Florida's Turnpike, Bldg. 5315, Turkey Lake Service Plaza Ocoee, FL 34761

Dear Ms. Liquori:

As requested, we have prepared this Traffic and Earnings (T&E) Report based on information and assumptions provided to us as set forth herein and developed projections of toll traffic and revenue for Florida's Turnpike System⁽¹⁾ for the fiscal years 2023 through 2033. Our analyses are based solely on the traffic and revenue engineering aspects of Florida's Turnpike.

This report contains forward-looking statements, traffic and revenue projections and statements of engineering opinion based upon certain information and assumptions provided to us. These forward-looking and opinion statements and projections include statements relating to preexisting conditions not caused or created by AECOM and external conditions beyond our control. We caution that a variety of factors could cause the actual revenue associated with Florida's Turnpike to differ from that expressed or implied in this report. These factors include, but are not limited to, those discussed in Section 3.2 Summary of **Assumptions**. We assume no obligation with respect to the differences between this report and the actual performance of Florida's Turnpike. This report was prepared for the use of Florida's Turnpike that commissioned it. Florida's Turnpike is responsible for all cash flow modeling efforts and the preparation of the Turnpike Finance Plan. This report was also prepared for the Division of Bond Finance of the State Board of Administration of Florida that will structure and issue the 2022C Series Revenue Bonds ("2022C Bonds"). We have had no role in advising any parties to the manner, size, terms, timing, structure, and all other financial aspects of the offering of the 2022C Bonds. Except as otherwise expressly noted herein, all information and assumptions set forth herein have been provided to us by you. In particular, and without limiting the foregoing, all current and historical information and data presented herein regarding Florida's Turnpike (including but not limited to information and data related to the operation, maintenance and improvements to the System and the service plaza restaurants and service stations located thereon, as well as vehicular toll rates) is based upon information and documentation obtained by us from Florida's Turnpike or from other sources to which Turnpike management has directed us.

1. INTRODUCTION - FLORIDA'S TRANSPORTATION INFRASTRUCTURE

In 1988, the Florida Transportation Commission (FTC) approved a financing plan for Turnpike improvements and expansion projects. Subsequently, a program of new projects was authorized for the Turnpike by the Florida Legislature. To finance these projects, the Division of Bond Finance of the State Board of Administration of Florida issued, on behalf of and in the name of the Florida Department of Transportation⁽²⁾, Turnpike Revenue Bonds beginning in 1989.

All information and data regarding (i) the prior, current, or future use of any bond proceeds and (ii) future improvements, toll charges and other plans and developments with respect to Florida's Turnpike has been provided to us by Turnpike management and/or FDOT. **Table 1** provides a history of all the bond issuances and a brief explanation of their individual purpose as stated in the historical bond documents.

⁽¹⁾ Interchangeably referred to in this report as Florida's Turnpike, Turnpike, Enterprise, and System.

⁽²⁾ Interchangeably referred to in this report as Florida Department of Transportation, FDOT, and Department. SunPass® and TOLL-BY-PLATE® are registered service marks of the Florida Department of Transportation.

Table 1 Turnpike Revenue Bond History Since 1989

Turnpike Revenue Bond Series	Purpose				
1989A	Improvements to Turnpike System including new interchanges, widening, and the upgrade of toll collection equipment and safety enhancements.				
1991A and 1992A Construction of the Seminole Expressway-Project 1 in the Orlando Area and the Veterans Expressway in the Tampa Area.					
1993A and 1997A	Refinance portions of the 1989A, 1991A and 1992A Bonds.				
1995A	Construction of the Polk Parkway between I-4 west of Lakeland and US 92 on the east side of Lakeland.				
1998A	Complete construction of the Polk Parkway between US 92 to a connection with I-4 northeast of Lakeland. Also funded acquisition of right-of-way and initial construction of Suncoast Parkway 1.				
1998B	Complete construction of the Suncoast Parkway 1.				
1999A	Reimburse certain prior expenditures for the Suncoast Parkway 1 and fund improvements to the existing Turnpike System.				
2000A	Fund widening improvements on existing system and Suncoast Parkway costs related to toll equipment and reimbursement of preliminary engineering costs.				
2000B	Fund existing system widening, interchange modifications and right-of-way acquisition, bridge replacement and to complete the defeasance of the Broward County Expressway Authority Bonds ("Sawgrass Expressway Bonds").				
2003A and B	Refinance portions of the 1993A and 1995A Bonds.				
2003C	Fund system improvements and a portion of the Daniel Webster Western Beltway - Part C expansion project.				
2004A	Continue construction of the Daniel Webster Western Beltway - Part C, several widening projects and SR 408 interchange modification.				
2005A	Refinance portions of the 2000A Bonds.				
2006A	Complete construction of the Daniel Webster Western Beltway - Part C, fund several widening projects, open road tolling capacity improvements, new interchanges, interchange modifications and various Intelligent Transportation System (ITS) improvements. Also refund a portion of the 1998B Bonds.				
2007A	Continue construction of several widening projects, open road tolling capacity improvements, new interchanges, interchange modifications, various ITS improvements, Beachline West toll plaza express lanes, construct a new Traffic Management Center and widening of the Mainline in Orange County.				
2008A	Continue financing ongoing projects including widening projects, open road tolling and traffic management improvements, new interchanges and capacity improvements. Also used for new interchange on the Suncoast Parkway, Polk Parkway SunPass® lanes, and a widening of the Mainline in Orange County. Also used to refund the 1997A Bonds.				
2009A and B	Continue construction of several widenings, interchanges, toll plaza renovations and traffic management improvements, fund new projects including widening and ITS improvements on the Beachline West, open road tolling improvements on the Seminole Expressway, canal protection on the Sawgrass Expressway, widening of the Mainline in Orange and Broward Counties, a new interchange and widening at Pace Road on the Polk Parkway, and electronic tolling improvements on the Mainline (SR 821).				
2010A and B	Continue financing ongoing projects including several widening projects, capacity improvements, open road tolling improvements, a new interchange, new projects including widening of the Mainline in Broward County, canal protection on the Mainline in Indian River County and partial funding of the I-4 Connector in Tampa. Several completed projects were also reimbursed from the proceeds. Also used to refund a portion of the 1998A, 1999A, and 2000B Bonds.				
2011A	Fund ongoing projects including widening projects on the Mainline in Orange and Broward counties, widening and completion of an interchange on the Polk Parkway, open road tolling improvement on the Seminole Expressway, a canal protection on the Mainline in Indian River County, continuation of canal protection on the Mainline in Osceola County, a ramp bridge improvement on the Mainline in Palm Beach County (Indiantown Road), and reconstruction of service plazas along the Mainline. Also used to refund a portion of the 2003C Bonds.				
2012A	Construct the I-4 Connector, fund initial widening of the Veterans Expressway from Memorial Highway to Gunn Highway, a canal protection project on the Mainline in Lake County, a ramp bridge improvement on the Mainline in Palm Beach County (PGA Boulevard) and refund a portion of the 1998A and 1999A Bonds.				
2013A and B	Refinance all the outstanding 2003A and 2003B Bonds.				
2013C	Fund widening of Veterans Expressway in Hillsborough County from Memorial Highway to Gunn Highway, widening Mainline (SR 821) in Miami-Dade County from Hainlin Mill Drive (SW 216th Street) to south of Killian Parkway, a Canal Protection				

Traffic and Earnings Report for Florida's Turnpike

	Project in Sumter County between MP 298 and MP 309, and construction of First Coast Expressway, a Turnpike expansion project in Clay and Duval Counties from Blanding Boulevard to Interstate 10.				
2014A	Finance continuation of capital improvements to the Turnpike System, including widening the Veterans Expressway in Hillsborough County, construction of the First Coast Expressway in Clay and Duval counties, widening of Mainline (SR 821) in Miami-Dade County, canal protection in Okeechobee County from MP 181 to 189, and refund all outstanding FDOT Turnpike Revenue Bonds, Series 2004A.				
2015A	Finance continuation of widening of Mainline (SR 821) from Hainlin Mill Drive (SW 216th Street) to SR 836 in Miami-Dade County, widening of Veterans Expressway from Memorial Highway to Gunn Highway in Hillsborough County, and construction of the First Coast Expressway in Clay and Duval counties.				
2015B	Refinance portions of the 2007A Bonds.				
2016A and B	Refinance portions of the 2006A Bonds.				
2016C	Refinance portions of the 2008A Bonds.				
2017A	Refinance portions of the 2008A and 2010A Bonds.				
2018A	Finance continuation of widening of Veterans Expressway, construction of the First Coast Expressway, widening of Mainline (SR 821) and construction of an extension of the Suncoast Parkway in Hernando and Citrus Counties.				
2019A	Refinance portions of the 2009B Bonds.				
2019B	Finance continuation of widening of Mainline-SR 821 from SW 216th Street to SR 836 in Miami-Dade County, construction of Suncoast Parkway from US 98 to SR 44 in Hernando and Citrus Counties, and construction of the First Coast Expressway (Phase One Extension) from Blanding Boulevard to the St. Johns River in Clay County.				
2020A	Refinance portions of the 2006A and 2010B Bonds.				
2020B	Finance the continuation of widening of Mainline-SR 821 from SW 216th Street to south of Killian Parkway and from Killian Parkway to SR 836 in Miami-Dade County.				
2021A	Refinance portions of the 2011A Bonds.				
2021B	Finance the continuation of widening of Mainline-SR 821 from south of Killian Parkway to SR 836 and from SR 836 to I-75, construction of Suncoast Parkway from US 98 to SR 44, construction of First Coast Expressway Phase One Extension from Blanding Boulevard to east of CR 209, and the widening of Polk Parkway from Old Dixie Highway to South of Pace Road.				
2021C	Finance the continuation of SR 821 widening to ten lanes in Miami-Dade County, construction of First Coast Expressway Phase One from Blanding Boulevard to east of CR 209, widening of Polk Parkway from Old Dixie Highway to South of Pace Road, and the widening of Mainline-SR 91 from Clermont to Minneola.				
2022A	Refinance portions of the 2012A Bonds.				
2022B	Finance the continuation of Mainline-SR 821 widening to ten lanes in Miami-Dade County, construction of Suncoast Parkway from US 98 to SR 44, construction of First Coast Expressway Phase One from Blanding Boulevard to east of CR 209, widening of Polk Parkway from Old Dixie Highway to South of Pace Road, and the widening of Mainline-SR 91 from Clermont to Minneola.				

1.1 Florida's Turnpike System

Florida's Turnpike System consists of several components. The Mainline extends in a north-south direction from I-75 at Wildwood in Sumter County to Florida City in southern Miami-Dade County, with an east-west segment that provides a travel connection between the Mainline and the metro area of Orlando in Orange County. Within the Mainline are three sub-components: SR 821, SR 91, and Beachline West Expressway.

The Turnpike System also includes the Sawgrass Expressway in Broward County, Seminole Expressway in Seminole County, Veterans Expressway and I-4 Connector in Hillsborough County, Southern Connector Extension in Orange and Osceola counties, Polk Parkway in Polk County, Suncoast Parkway in Hillsborough, Pasco, Hernando, and Citrus counties, Western Beltway, Part C in Orange and Osceola counties, Beachline East Expressway in Orange and Brevard counties, and the First Coast Expressway in Duval and Clay counties.

1.1.1 Mainline

The Mainline of Florida's Turnpike System is 320 miles long. It consists of the 265-mile SR 91 between Wildwood/I-75 in central Florida and Miami (Golden Glades), the 47-mile SR 821 in Miami-Dade County and the eight-mile Beachline West Expressway in Orlando. The interchange numbering system, based on mileposts (MP), starts at "0" in Florida City and ends with the I-75 junction at MP 309. The Turnpike Mainline serves all major east coast communities between Miami and Fort Pierce. North of Fort Pierce, the Mainline turns inland passing south and west of Orlando in the vicinity of Walt Disney World, and joins I-75 north of Wildwood. Opened in stages between 1957 and 1974, the north-south portion of the Turnpike Mainline currently has access at 69 interchanges. With the conversion of the Turnpike Mainline between Lantana (MP 88) and Three Lakes (MP 236) in November 2021, the entire Mainline is now AET.

Fuel and restaurant facilities are provided at all eight conveniently spaced service plazas, albeit the Snapper Creek Service Plaza provides limited food service. The Mainline interchanges and service areas and the principal cities served by the Turnpike Mainline (excluding the Beachline West Expressway) are shown in **Table 2**, listed from south to north.

The eight-mile Beachline West Expressway (designated SR 528), opened in 1973, extends from I-4 just east of Walt Disney World to the vicinity of the Orlando International Airport, where it connects directly to the Central Florida Expressway Authority (CFX) Beachline Expressway. The CFX facility provides a connection to Orlando International Airport and, via the continuation of SR 528, to Cape Canaveral and the Kennedy Space Center. The Beachline West Expressway has five intermediate entrances and exits, including an interchange for Sea World. At its midpoint, it connects with the rest of the Turnpike Mainline and US 17/92/441 at the Orlando-South interchange at MP 254.

Table 2 **Mainline Interchanges and Service Areas**

Milepost No.	Designation	Area Served
1-19	11 SR 821 Interchanges	Southwest Miami-Dade County
*	Snapper Creek Service Plaza	-
20-47	11 SR 821 Interchanges	West/North Miami-Dade County
0X	Golden Glades	Miami, Metropolitan Miami-Dade County
2X	Dolphin Center	Hard Rock Stadium, North Miami-Dade County
47	SR 821 Junction/Miramar	Miramar, West/South Miami-Dade County
47	NW 27 th Avenue	Miramar, Carol City
47	County Line Road	Miramar, East Miami-Dade County
49	Hollywood Boulevard	Hollywood, Hallandale
53	Griffin Road	Dania, Davie
54	I-595/SR 84	Fort Lauderdale, Port Everglades
58	Sunrise Boulevard	Fort Lauderdale, Sunrise, Plantation
62	Commercial Boulevard	Fort Lauderdale, Tamarac
*	Pompano Service Plaza	-
66	Atlantic Boulevard	Pompano Beach, Margate, Coconut Creek
67	Coconut Creek Parkway	Pompano Beach, Margate, Coconut Creek
69	Sample Road	Coral Springs
71	Sawgrass Expressway	Deerfield Beach, Coral Springs
75	Boca Raton	Boca Raton
81	Delray Beach	Delray Beach
86	Boynton Beach	Boynton Beach
93	Lake Worth	Lake Worth
*	West Palm Service Plaza	-
97	SR 80	West Palm Beach
*98	Jog Road	West Palm Beach
99	West Palm Beach (Okeechobee Boulevard)	West Palm Beach
107	SR 710	West Palm Beach
109	PGA Boulevard	Palm Beach Gardens
116	Jupiter	Jupiter Jupiter
133	Stuart	Stuart
138	Becker Road	Stuart
142	Port St. Lucie	Port St. Lucie
*	Fort Pierce Service Plaza	-
152	Fort Pierce	Fort Pierce, I-95 North
*	Fort Drum Service Plaza	-
193	Yeehaw Junction	Tampa via SR 60, Vero Beach
*	Canoe Creek Service Plaza	-
**240	Kissimmee Park Road	Kissimmee, St. Cloud
***242	Kissimmee/St. Cloud (South)	Kissimmee, Walt Disney World
***244	Kissimmee/St. Cloud (North)	Kissimmee, Walt Disney World
249	Osceola Parkway	Kissimmee, Walt Disney World
251	SR 417	East Orlando Region
254 **255	Orlando-South/Beachline Expressway	Orlando, Cape Canaveral, Walt Disney World
**255 259	Consulate Drive I-4/Orlando	Orlando Orlando, Walt Disney World
239 *	Turkey Lake Service Plaza	Oriando, wait Disney world
265	Holland East-West Expressway	Orlando
267A	SR 429	Ocoee, Winter Garden, Apopka, Mount Dora
267B	Orlando-West/Ocoee	Orlando, Ocoee, Winter Garden, Apopka
207B 272	SR 50/Clermont	Clermont, Lake County
272	Minneola (Hancock Road)	Minneola, Leesburg, Clermont, Lake County
***285	Leesburg (US 27 South)	Leesburg, Clermont, Lake County
***289		
296	Leesburg (US 27 North) CR 470	Leesburg, Tavares, Lake County Lake and Sumter Counties
296 *	Okahumpka Service Plaza	Lake and Sumer Coulities
	-	Wildwood
304 309	Wildwood I-75	Wildwood Ocala and North
309	1-13	Ocard and Ivorui

^{**} Partial interchange to and from the south only.

*** Partial interchange to and from the north only.

*** Split interchange ramps, the total of which serve all traffic movements.

Florida's Turnpike has informed us that the widening projects identified in **Table 3** will increase capacity to the Mainline.

Table 3
Mainline Capacity Improvements

Segment	Widening	From	То	Direction	
Mainline-SR 821	3 to 5 Lanes (Each Direction)	SR 836 (Milepost 26)	I-75 (Milepost 39)	Northbound and Southbound	
	3 to 4 Lanes (Each Direction) 3 to 4 Lanes	Mainline-SR 821 (Milepost 47) Sawgrass Expressway	Griffin Road (Milepost 53) Boca Raton		
	(Each Direction)	(Milepost 71)	(Milepost 75)		
M. H. GD of	2 to 4 Lanes (Each Direction)	Boynton Beach (Milepost 86)	Lake Worth (Milepost 93)	Northbound and	
Mainline-SR 91	2 to 4 Lanes (Each Direction)	West Palm Beach Service Plaza (Milepost 94)	SR 710 (Milepost 107)	Southbound	
	2 to 4 Lanes (Each Direction)	Kissimmee Park Road (Milepost 240)	Osceola Parkway (Milepost 249)		
	2 to 4 Lanes (Each Direction)	SR 50/Clermont (Milepost 272)	Leesburg (US 27 North) (Milepost 289)		

In addition to widening projects, various other improvements, such as new interchanges and modifications, and plaza conversions to SunPass® dedicated lanes, are under construction or planned. Turnpike management has determined that all of these improvements are viable and needed transportation projects that will enable the System to accommodate future growth in ridership.

1.1.2 Sawgrass Expressway

Originally constructed by the Broward County Expressway Authority and opened to traffic in 1986, the Sawgrass Expressway was authorized by Section 338.2275(4), Florida Statutes (1990) to be acquired by the FDOT and is now operated under the management of the Florida's Turnpike Enterprise.

The Sawgrass Expressway extends westward from Powerline Road to the Turnpike at MP 71 and then southward to the junction of I-75/595, a distance of 23 miles. I-75 connects with Mainline-SR 821 further south in Miami-Dade County. With nine intermediate interchanges, the Sawgrass Expressway serves Broward County communities (e.g., Coral Springs, Tamarac, Sunrise, Plantation, and Weston) as well as the developing areas in western Broward County. It is also a feeder route from these communities to the Gulf Coast via I-75 north (Alligator Alley), Miami via I-75 south, and Key West via I-75 and SR 821. The Sawgrass Expressway provides access to the BB&T Center.

Since its acquisition in 1990, the Sawgrass Expressway has experienced significant traffic growth. As such, the facility was widened from four to six lanes. Opening in FY 2031, additional projects have been programmed to widen the Sawgrass Expressway to ten lanes from south of NW 8th Street to SR 7. In April 2014, this facility was converted to All-Electronic Tolling (AET). As such, only SunPass® or TOLL-BY-PLATE® are accepted for toll payment.

1.1.3 Seminole Expressway

The Seminole Expressway (designated SR 417) is an 18-mile extension of the Central Florida GreeneWay (a major four-lane divided highway) from the Orange County line to a connection with I-4 and International Parkway west of Sanford. The southerly half-mile of the facility, which opened in FY 1989, was acquired from the Seminole County Expressway Authority in 1990. The next 11.5 miles north of the four-lane facility opened to traffic in stages between January and June 1994 and includes a two-mile bridge over Lake Jesup, which previously had been an impediment to mobility in central Seminole County. In 2002, the six-mile extension of the Seminole Expressway north to its terminus with I-4 was completed. Opening in FY 2029, a project to widen this facility from Aloma Avenue to SR 434 has been programmed. Seminole Expressway now serves the fastest growing areas of Seminole County by connecting them directly to Sanford, Orlando, and the regional highway network.

1.1.4 Veterans Expressway

The Veterans Expressway opened in October 1994 and extends 15 miles from Independence Parkway (near SR 60/Courtney Campbell Causeway west of Tampa International Airport) to SR 597/Dale Mabry Highway in northern Hillsborough County. The facility is fed on the south end by the two-mile expressway connecting with I-275 in the commercially developed Westshore area of Hillsborough County. The Veterans Expressway provides an alternate to the congested Dale Mabry Highway and the north-south section of I-275. In order to provide better access to/from the facility, the segment of SR 60 leading to the Veterans Expressway from I-275 was widened in 2004. The facility was recently widened in both directions from Memorial Highway to Van Dyke Road.

As with the Sawgrass Expressway, this facility was converted to All-Electronic Tolling in phases starting from June 2014 through September 2014. As such, only SunPass® or TOLL-BY-PLATE® are now accepted for toll payment.

1.1.5 Southern Connector Extension

The Southern Connector Extension is a six-mile, four-lane expressway that opened to traffic in FY 1996. This facility connects the Central Florida GreeneWay, designated SR 417, to I-4 in Osceola County. There are interchanges with US 192 via Celebration Avenue and Osceola Parkway. In addition to providing an alternate to congested I-4 in the Walt Disney World area, the Southern Connector Extension provides direct access to World Drive and to the City of Celebration.

1.1.6 Polk Parkway

The Polk Parkway (designated SR 570) is a 25-mile limited-access expressway in Polk County. The facility, which was completed in December 1999, provides a beltway around the southern and eastern perimeters of the City of Lakeland. Initially, the heavier traffic volumes on the western and central sections of the facility required four lanes while the lighter traffic volumes on the eastern side of Lakeland were served by two lanes. In November 2011, the facility added a new full interchange at Pace Road and widened the roadway to four lanes from Pace Road to the I-4 interchange. The two-lane section of Polk Parkway is currently being widened from CR 546 / Old Dixie Highway to Pace Road. This planned widening includes the construction of a full interchange at Braddock Road with tolls to/from north and is scheduled to be open to traffic in FY 2025. In conjunction with the new interchange at Braddock Road, a new Eastern Mainline Plaza is being constructed south of Braddock Road. Conversion of the Polk Parkway to AET is expected to be completed in the first half of FY 2023. As such, only SunPass® or TOLL-BY-PLATE® will be accepted for toll payment at that time.

1.1.7 Suncoast Parkway

The Suncoast Parkway (also designated SR 589) is a 55-mile, four-lane, limited-access expressway extending north from the Veterans Expressway near Van Dyke Road in Hillsborough County through Pasco County to SR 44 in Citrus County. A 13-mile extension of Suncoast Parkway opened to traffic on February 28, 2022, from US 98 in Hernando County to SR 44 in Citrus County. In addition, the Ridge Road interchange partially opened (ramps to and from the south only) to traffic on December 31, 2021 with all movements open to traffic on March 17, 2022. Due to the Suncoast Parkway's connection with the Veterans Expressway, customers in Hillsborough, Pasco, Hernando, and Citrus counties have access to the 70-mile connected facility.

The Suncoast Parkway provides an alternate to congested US 19, US 41, and I-75 in this corridor. The facility initially opened in August 2001. Conversion of the Suncoast Parkway to AET was completed in FY 2020. As such, only SunPass® or TOLL-BY-PLATE® are now accepted for toll payment.

1.1.8 Daniel Webster Western Beltway, Part C

The Daniel Webster Western Beltway, Part C is a 22-mile, four-lane facility (designated SR 429) and was constructed by the Turnpike and CFX. The Turnpike owns and operates the southernmost 11 miles of this facility, which extends from I-4 in Osceola County to Seidel Road in Orange County. It is comprised of approximately 5 miles from Seidel Road to US 192 which opened to traffic in December 2005. The remaining 6 miles to I-4 opened to traffic in December 2006. This toll facility provides an alternate north-south route to the Turnpike Mainline in Ocoee (west of Orlando) and I-4 south of Walt Disney World.

1.1.9 I-4 Connector

Opened to traffic in January 2014, this 1-mile, AET elevated facility connects Interstate 4 and the Lee Roy Selmon Crosstown Expressway in Hillsborough County providing a limited access alternate route to and from Tampa. This facility features a complex set of elevated directional ramps with three distinct movements that serve I-4, Selmon Expressway and the Port of Tampa.

1.1.10 Beachline East Expressway

On July 1, 2014, the Turnpike purchased the eastern end of the SR 528, Beachline East Expressway, a 22-mile facility, from the Florida Department of Transportation. The Beachline East extends east from SR 520 in Orange County and into Brevard County where it splits into two branches. This facility serves as a regional connector to Florida's east coast, connecting Orlando to the Brevard County attractions of the John F. Kennedy Space Center, Port Canaveral and Atlantic Ocean beaches. The facility opened to traffic in 1974.

1.1.11 First Coast Expressway

The First Coast Expressway (SR 23) is a four lane, AET, limited access toll facility that, once all segments are completed, will cross parts of Duval, Clay, and St. Johns counties. The first segment extends 15 miles from I-10 and US 90 in Duval County to SR 21 in Clay County. The total length of the proposed roadway after the completion of all segments is approximately 46 miles. Toll collection on the first segment of the First Coast Expressway began July 2019.

1.2 Other Transportation Facilities

In addition to the Turnpike System, FDOT operates, directly or through lease-purchase agreements or other agreements with local expressway authorities, numerous other toll facilities throughout the state. The Department-operated facilities that do not connect to the Turnpike are the Pinellas Bayway System, Sunshine Skyway Bridge, 295 Express and Wekiva Parkway. The Department-operated facilities that connect to the Turnpike are the Alligator Alley, 95 Express, 595 Express and 75 Express/Palmetto Express. The I-75 Express/Alligator Alley connects just south of the Sawgrass Expressway in Broward County. The 95 Express connects to the beginning of the Mainline-SR 91 in Miami-Dade County, while the 595 Express connects to the Turnpike Mainline at Ft. Lauderdale in Broward County.

Additionally, in Orange County, the mid-sections of the Beachline Expressway, Central Florida GreeneWay, and Western Beltway, as well as the entirety of the Holland East-West Expressway, which connect with the Turnpike, are operated by CFX. Likewise, the Dolphin Expressway and Don Shula Expressway in Miami-Dade County, which also connect with the Turnpike, are both operated by the Miami-Dade Expressway Authority (MDX).

All of Florida's four major interstate highways connect with the Turnpike:

- I-10 connects into the northern end of First Coast Expressway in Duval County, just west of downtown Jacksonville. In addition to Jacksonville commuting traffic, it serves east-west travel across north Florida into the adjacent Gulf coast states.
- I-75 feeds traffic into the Turnpike's northern end via a high-speed direct interchange (MP 309) north of Wildwood. Turnpike traffic to and from I-75 is generated from north Florida, the Florida "panhandle" and Gulf states via I-10, Atlanta, and the Midwest states as far north as Michigan and Canada. I-75 then proceeds southwesterly, serving Florida's southern Gulf coast before rejoining (via Alligator Alley) the Mainline-SR 821 in Miami-Dade County at MP 39.
- I-95 brings traffic from as far north as Canada and the New England states into the Mainline-SR 91 at SR 70 near Fort Pierce in St. Lucie County. From this interchange, I-95 parallels the Turnpike for a distance of 109 miles in southeast Florida, serving the older ocean-front communities throughout Broward and Miami Dade Counties. In addition to its role as the first long-distance highway facility serving Florida's southeast coast, both I-95 and the Turnpike have evolved into major commuter roads for the other communities to the west, such as Margate, Plantation, Sunrise, Tamarac, Coral Springs, Wellington, the Acreage, and Royal Palm Beach.
- I-4 traverses Florida between I-95 in Daytona Beach and I-75/275 in Tampa in a northeast to southwest direction, connecting with the Southern Connector Extension, the Turnpike Mainline at MP 259, the Beachline West Expressway between Orlando and Walt Disney World, the Polk Parkway, the Daniel Webster Western Beltway, Part C, and the Seminole Expressway to the west of Sanford.

The other major highways in central and south Florida, among others, are US 1, which parallels I-95, US 27 from Miami up through the middle of the State to Tallahassee and into Georgia, US 41 generally paralleling I-75, and US 19 from St. Petersburg and Clearwater northward through Levy County. The major east-west routes serving as feeder routes to the Turnpike are US 41 (Naples-Miami), SR 80/US 441 (Fort Myers-West Palm Beach), SR 70 (Sarasota-Fort Pierce), SR 60 (Clearwater-Vero Beach) and SR 50 (Weeki Wachee-Titusville). These cross-state routes connect with the Turnpike at Miami (MP 25 via US 41), West Palm Beach (MP 97 via SR 80), Fort Pierce (MP 152 via SR 70), Yeehaw Junction (MP 193 via SR 60), and Orlando-West and Clermont (MP 267 and 272 via SR 50).

International airports in the vicinity of the Turnpike System include Miami, Fort Lauderdale, West Palm Beach, Orlando, Sanford, and Tampa. In addition, extensive bus service is provided throughout the state. Of Florida's 14 deep-water Seaports, eight are in the vicinity of the Turnpike System and include Tampa, St. Petersburg, Miami, Palm Beach, Fort Pierce, Key West, Everglades, and Canaveral. According to the Florida Department of Transportation and Florida Ports Council, three of these ports – Miami, Canaveral, and Everglades – are the top three multi-day cruise ports in the world. These sources also ranked Florida among the nation's top exporting states.

The South Florida Regional Transportation Authority's (SFRTA) Tri-County Commuter Rail operates local service between Miami-Dade County and Palm Beach County. This service was instituted in 1989 to help relieve congestion on parallel I-95. For FY 2022, SFRTA reported total annual ridership of 2.7 million or approximately 9,500 riders per weekday. Prior to the COVID-19 pandemic, average weekday ridership was 15,000 riders. Tri-Rail is currently operating at full train service, with 50 weekday trains and 30 weekend trains. Compared to traffic volumes reported by Turnpike, there has been no noticeable change in traffic on the Turnpike since the inception of the Tri-Rail service.

Additional intercity passenger rail service is available through the Central and South Florida Amtrak facilities in the vicinity of the Turnpike System. Amtrak stations are located in Miami, Hollywood, Ft. Lauderdale, Deerfield Beach, Delray Beach, West Palm Beach, Okeechobee, Sebring, Winter Haven, Lakeland, Kissimmee, Orlando, Winter Park, Sanford, Deland, Tampa, St. Petersburg, Wildwood, Palatka, and Waldo (Gainesville area). Intercity rail service is provided by Amtrak to and from Miami, Fort Lauderdale, and West Palm Beach, via Orlando, and via Tampa, from Jacksonville, the Carolinas and the northeast. The Amtrak service between Miami and Orlando, with its frequent stops makes the trip a five-hour journey.

Brightline, a company owned and operated by Fortress Investment Group, is developing a privately operated intercity passenger rail service. The new passenger rail will provide service along the existing 195-mile Florida East Coast Corridor between Miami and the Space Coast (Cocoa), as well as 40 additional route miles of new track along the Beachline Expressway into Central Florida. Per FDOT, the Department has signed agreements with Brightline authorizing the use of the Beachline Expressway right-of-way for this project. These agreements will facilitate the proposed railway that will run between Cocoa Beach and the Orlando International Airport.

In January 2018, Brightline commenced its service between Fort Lauderdale and West Palm Beach, and extended its service further to Miami in May 2018. Construction to connect to Orlando International Airport began in May 2019. The passenger service will offer frequent, regularly scheduled service throughout the day with a travel time for a one-way trip between Miami and Orlando of about three hours. Although the final ticket price for the Miami to Orlando trip is yet to be determined, it is expected to be competitive with other travel options along the routes served. Brightline is currently in the planning stages of an extension to Walt Disney World and Tampa from the Orlando International Airport.

WSP Global, Inc., formerly the Louis Berger Group, Inc., completed a ridership and revenue study with an independent peer review for Brightline in 2015. Conclusions from their study reveal that the proposed passenger rail service will not affect freight capacity in the rail corridor. Further, their analysis also estimates an immaterial impact upon Turnpike traffic as the result of auto diversion to this rail service. Based on route and fare assumptions outlined in the study, AECOM also estimated the impact of ridership on the Turnpike System to be minimal. Prior to the impacts of the COVID-19 pandemic, Brightline released its results through November 2019. Ridership for 2019 was less than 900,000 riders, with November 2019 the highest month on record, at 100,000 riders or about 3,000 riders each day. On March 25, 2020, Brightline suspended service in reaction to the COVID-19 pandemic. Brightline returned to full service on November 8, 2021.

FDOT operates the SunRail commuter rail line in Central Florida. SunRail is a 61-mile planned commuter rail project traversing four counties in Central Florida (Volusia, Seminole, Orange, and Osceola). Phase 1, a 32-mile segment between DeBary in Volusia County and Southeast Orlando in Orange County that include 12 stations, began operations in April 2014. In September 2015, a federal grant was approved for the 17-mile southern extension to the Poinciana area, including four new stations (Phase 2 South). In July 2018, this extension commenced operations, expanding the rail system south through the City of Kissimmee to the Poinciana area in Osceola County. The proposed 12-mile SunRail Phase 2 North extension from DeBary to Deland in Volusia County remains under development and is

expected to start construction in spring of 2023, with an expected opening in summer of 2024. Based on SunRail's north-south rail alignment, and its station locations as compared to the northwest to southeast alignment of the Turnpike Mainline through Central Florida, it is determined that the geographic area served by the two different transportation modes is sufficiently separated to result in negligible traffic impacts along the Turnpike Mainline.

2. TOLL COLLECTION AND HISTORICAL TRAFFIC, REVENUE AND EXPENSES

Florida's Turnpike System utilizes several methods of toll collection and typically collects a higher toll rate on the expansion projects. Furthermore, for multi-axle vehicles, the Turnpike applies "N minus 1" toll calculation methodology. Using this method, the multi-axle vehicle toll equals the passenger car toll multiplied by the number of axles minus one. This structure is used on all System segments of the Turnpike System, except on the Mainline-SR 91 (MP 88 to MP 236). Previously, the Ticket System portion of SR 91 utilized a multi-axle toll structure based on a straight per-axle basis, and with the implementation of AET on that portion of Mainline-SR 91 in November 2021, the straight per-axle toll structure was retained for that section between Lantana and Three Lakes. The Turnpike has the authority to raise tolls through administrative rulemaking under Chapter 120, Florida Statutes. The procedure includes a rule development phase which involves a published notice and an optional rule development workshop; a rulemaking phase which involves a published notice and an optional rulemaking hearing unless requested; and the filing of the proposed rule with the Secretary of State, with an effective date at least 20 days after filing. In addition, the Turnpike has a legislative authorization to index tolls based on the Consumer Price index (CPI).

2.1 Existing Turnpike System

With the AET conversion of the Mainline-SR 91 between Boynton Beach and Kissimmee, the barrier/ramp system is now used on all existing Turnpike segments and expansion projects. Under legislative mandate to equalize the per-mile toll rates on the Turnpike System and to partially fund the Turnpike improvement and expansion programs, Turnpike increased tolls on the Mainline in 1989, 1991, 1993, and 1995. The combined impact of these toll adjustments (referred to as Stages I, II, III-A, and III-B) was a doubling of the average toll rate per mile from three cents to six cents. Subsequent to the July 1995 increase, toll rates remained unchanged until March 2004.

In March 2004, tolls were increased on the Mainline, Sawgrass Expressway, Seminole Expressway, Veterans Expressway and Southern Connector Extension. This toll rate increase was for cash customers only, at approximately 25 percent rounded to the quarter. The toll for SunPass® customers remained the same, effectively giving these customers a discount and contributing to an increase in SunPass® participation levels. A toll rate increase was not implemented on the Polk Parkway and Suncoast Parkway expansion projects in order to allow traffic to continue to ramp-up on these newer facilities. Additionally, a ten percent SunPass® frequent-user discount had also been in effect on all sections of the Turnpike since the implementation of SunPass®. Given the reduced toll rates for SunPass® transactions as compared to cash transactions, beginning with the toll increase in March 2004, this ten percent discount program was discontinued on all sections of the Turnpike System.

For subsequent years, the SunPass® and TOLL-BY-PLATE® toll rates are adjusted annually based on year-over-year actual change in CPI and rounded to the nearest penny. The cash toll rate is adjusted every five years by the change in CPI over the previous five years and adjusted to the next higher quarter.

Accordingly, FY 2018 cash toll rates were adjusted by 6.6 percent and rounded to the next higher quarter. For FY 2019 through FY 2021, all toll rates were held constant (i.e., no application of CPI) due to the implementation of a new back office and the impacts of the COVID-19 pandemic. With the last toll rate indexing for all payment methods (SunPass®, TOLL-BY-PLATE and Cash) being implemented on October 29, 2017, the next indexing five years later would have been on October 28, 2022. However, the 2022-2023 General Appropriations Act (HB 5003) deferred indexing until July 1, 2023. These changes along with other historical toll modifications and new interchanges are shown in **Table 4**. For historical reporting purposes, the Mainline subsection names in Table 4 reflect the system components at the time of the toll

increases and toll modifications. Starting in FY 2022, the Mainline-SR 91 system subsections have been renamed as discussed in Section 2.1.2.

A new interchange that serves to/from south traffic on the Turnpike from/to SR 417 northbound opened in January 2015. The tolled "to" the north ramp, from southbound SR 417, opened to traffic in May 2016. The final three movements to/from SR 417 in both directions opened in May 2021. These ramps provide full direct access between these two major roadways for the first time. These ramps improve access to the Orlando International Airport (OIA) and the Lake Nona "Medical City" area for residents of southern Orange and Osceola counties. Additionally, a new interchange opened to traffic in June 2017 (FY 2017) north of MP 272 - SR 50 and south of MP 285 - US 27 near the City of Minneola in Lake County. The full interchange improves safety and provides relief on sections of SR 50 and US 27, as well as increases access to the Mainline-SR 91 within a 13-mile segment between existing interchanges with tolling to/from the south.

Three additional full interchanges are programmed on the Turnpike Mainline. A new interchange will be added to Mainline-SR 91 at Sand Lake Road with tolling to/from the north. It will be located north of MP 255 - Consulate Drive and south of MP 259 – Orlando (I-4) in Orange County. The interchange is expected to improve access to the many tourist attractions and shopping areas along Sand Lake Road, as well as provide alternative access to the Orlando International Airport (OIA). A second new full interchange will be constructed at Nolte Road in Osceola County, replacing the existing partial interchange at MP 240 – Kissimmee Park Road. The third new full interchange is being added to the Mainline-SR 821 at NW 170th Street in Miami-Dade County. It will be located north of MP 35 – Okeechobee Road and south of MP 39 – I-75. This interchange will provide access to a growing mixed use development area in northwest Miami-Dade County which will include a regional retail center, distribution centers and residential communities. Interchange modifications at two existing partial interchanges, MP 98 – Jog Road and MP 285 – Leesburg South, will add new ramps to provide full access to all movements.

Table 5 compares the various sections of Florida's Turnpike System with the published rates of other Florida toll roads and with a cross-section of toll roads nationwide (the facilities in the table are listed in descending order based on per-mile rate). The toll rates below for the Turnpike facilities reflect the most recent toll rate adjustment. The toll levels on the Turnpike's ten expansion projects are higher than the Mainline, as originally planned.

Table 4 Toll Increases and Toll Modifications

Toll Stage	Date of Implementation	Approx. Toll Increase	Turnpike Section	Remarks and Other Toll Changes	
	February 1989	75%	SR 821	_	
I		150%	Beachline West	_	
1	April 1989	40%	SR 91	Ticket System	
	August 1990	-	SR 91	Golden Glades – Lantana (Southern Coin Conversion)	
II	July 1991	30%	SR 91	Lantana – Wildwood (Ticket System)	
III-A	July 1993	50%	SR 91	Golden Glades – Lantana (Southern Coin System)	
		30%	SR 91	Lantana – Wildwood (Ticket System)	
III-B	July 1995	50%	SR 821	Delayed from July 1993 due to legislative action (due to Hurricane Andrew)	
	July 1995	-	Beachline West	Beachline West ("N minus 1" truck tolls)	
	August 1995	-	SR 91	Kissimmee – Wildwood (Northern Coin Conversion) Osceola Parkway interchange	
	January 1996	-	SR 91	One-year Demonstration Project: reduced tolls for large trucks only (5 or more axles) on the Southern Coin System and Ticket System (Lantana to Fort Pierce)	
l	November 1996	-	SR 821	Ramp tolls added at the Biscayne Drive, Allapattah Road and Coral Reef Drive interchanges	
	December 1996	-	SR 91	Reinstatement of normal tolls for large trucks following the Demonstration Project	
	May 1999	-	Turnpike System	A ten percent discount offered to frequent SunPass® users	
	July 1999	-	SR 821	Ramp tolls added at the Bird Road interchange after relocation of the Tamiami Plaza	
	June 2001	-	SR 821	Ramp and tolls added at Campbell Drive interchange	
	June 2002	-	SR 821	Ramp tolls added to Okeechobee Road (US 27) interchange	
	September 2002	-	SR 91	New interchange at SR 80	
	March 2004	25%	Turnpike System (excluding Polk and Suncoast)	Cash customers only (rounded to the quarter). No increase for SunPass® users	
	March 2004	-	Turnpike System	Removal of ten percent SunPass® frequent-user discount	
	January 2005	-	SR 91	New interchange at CR 470	
Post	July 2006	-	SR 91	New interchange at SR 710 (SunPass®-only interchange)	
Stage	January 2007	-	SR 91	New interchange at Kissimmee Park Road (SunPass®-only partial interchange)	
III	May 2007	-	SR 91	New interchange at Becker Road (SunPass®-only interchange)	
	September 2007	-	SR 91	New interchange at Jog Road (SunPass®-only partial interchange)	
	April 2010	-	SR 821	New interchange at NW 74th Street (SunPass®-only interchange)	
	February 2011	-	SR 821	Conversion to All-Electronic Tolling (TOLL-BY-PLATE® rates \$0.25 higher than SunPass® rates at 9 toll plazas)	
	June 2012	34%	Turnpike System	Increase in cash, TOLL-BY-PLATE® and SunPass® toll rates as required by the Legislature. Casl and TOLL-BY-PLATE® toll rates indexed by 11.7% rounded to the next higher quarter. SunPass toll rates set \$0.25 less than cash toll rates. No increase in SunPass® toll rates on Suncoast, Polk Parkway and Western Beltway, Part C	
	July 2013	2.1%	Turnpike System	No adjustment in cash tolls. TOLL-BY-PLATE® and SunPass® toll rates indexed by 2.1% as required by the Legislature	
	July 2014	1.5%	Turnpike System	No adjustment in cash tolls. TOLL-BY-PLATE® and SunPass® toll rates indexed by 1.5% as required by the Legislature	
	July 2015	1.6%	Turnpike System	No adjustment in cash tolls. TOLL-BY-PLATE® and SunPass® toll rates indexed by 1.6% as required by the Legislature	
	May 2016	-	SR 91	New interchange at SR 417 (SunPass® and TOLL-BY-PLATE® only interchange)	
	June 2017	-	SR 91	New interchange at Minneola (Hancock Road) (SunPass® and TOLL-BY-PLATE® only interchange)	
	October 2017	3.4%	Turnpike System	TOLL-BY-PLATE® and SunPass® toll rates indexed by 1.3%, and cash rates indexed by 6.6% and rounded to the next higher quarter.	
	November 2021	-	SR 91	Conversion to All-Electronic Tolling on the Ticket System of SR 91*	

^{*} With the November 2021 AET conversion, the legacy Northern Coin, Ticket, and Southern Coin sections of Turnpike Mainline are now consolidated into the Mainline-SR 91.

Table 5 **Comparative Passenger Car Tolls**

Toll Facility	Full-Length Distance (miles)	Passenger Car Toll (A)	Per-Mile Rate (cents)
Florida's Turnpike/I-4 Connector (B)	1	\$0.53-\$1.05	53.0-105.0
Delaware Turnpike (I-95)	11	4.00	36.4
Tampa Lee Roy Selmon Crosstown Expressway	17	4.26	25.1
CFX Apopka Expressway	6	1.23	20.5
CFX East-West Expressway	22	4.30	19.5
Dallas North Tollway	32	6.06	18.9
Miami Gratigny Parkway	5	0.94	18.8
Sam Houston Tollway (C)	70	12.00	17.1
Hardy Toll Road (Texas)	25	4.20	16.8
Miami Airport Expressway	4	0.66	16.5
New Jersey Turnpike (D)	118	19.43	16.5
Miami Dolphin Expressway	14	2.26	16.1
CFX Western Beltway	30	4.79	16.0
Miami Snapper Creek Expressway	3	0.46	15.3
CFX Central Florida GreeneWay	33	4.92	14.9
Florida's Turnpike/First Coast Expressway	15	2.20	14.7
Pennsylvania Turnpike (Mainline Only) (E)	359	48.70	13.6
Miami Don Shula Expressway	7	0.93	13.3
Florida's Turnpike/Southern Connector Extension	6	0.80	13.3
Atlantic City Expressway	44	5.75	13.1
Florida's Turnpike/Polk Parkway	25	3.21	12.8
Florida's Turnpike/Veterans Expressway	15	1.87	12.5
CFX Beachline Main and Airport Sections	23	2.78	12.1
Florida's Turnpike/Seminole Expressway	18	2.13	11.8
Florida's Turnpike/Daniel Webster Western Beltway, Part C	11	1.07	9.7
Florida's Turnpike/Sawgrass Expressway	23	2.14	9.3
West Virginia Turnpike (F)	88	8.19	9.3
Florida's Turnpike/Suncoast Parkway	55	5.08	9.2
New Hampshire Turnpike (Blue Star) (G)	16	1.40	8.8
Indiana Toll Road	157	13.50	8.6
Florida's Turnpike (H)	320	22.71	7.1
Garden State Parkway (I)	173	10.78	6.2
Maine Turnpike	109	6.70	6.1
Ohio Turnpike and Infrastructure Commission	241	14.25	5.9
Maryland JFK Memorial Highway (J)	50	2.80	5.6
Kansas Turnpike (K)	236	11.35	4.8
New York Thruway (Mainline: New York - Buffalo)	426	18.62	4.4
Alligator Alley	78	2.94	3.8
Massachusetts Turnpike (Western Turnpike – Interchanges 1 – 14)	120	4.25	3.5
Florida's Turnpike/Beachline East Expressway	15	0.26	1.7

Notes:

- (A) Electronic toll collection rates unless otherwise indicated, cash toll amounts may be higher.
- (B) I-4 Connector is an elevated one-mile facility with higher toll rates that opened to traffic in January 2014.
- Includes the Houston Ship Channel Bridge toll of \$1.50.
- Peak period and weekend toll rates. Length reflects travel from exit 1 to exit 18.
- Ticket system plus one-way toll collection at Gateway (EB) and Delaware River Bridge (WB) mainline toll plazas. Toll shown reflects roundtrip toll divided by 2. Toll discount available only to West Virginia E-Z Pass holders. Others pay \$12.75 toll.

 Toll discount available only to New Hampshire E-Z Pass holders. Others pay \$2.00 toll.

- Florida City to Wildwood/I-75 (includes Beachline West and Golden Glades). One-way toll collection at select mainline plazas. Toll shown reflects roundtrip toll divided by 2.
- Toll shown for Maryland E-Z Pass holders with commuter discounts and reflects roundtrip toll divided by 2. Others pay \$6.00.
- (K) Includes 33 percent K-TAG discount.

2.1.1 Mainline-SR 821 – Florida City-Miramar

The SR 821 portion of the Mainline extends north from US 1 at Florida City – the gateway to the Florida Keys – to the junction at Miramar. While forming a beltway around Miami and other older coastal cities, such as Hialeah and Coral Gables, county development has, since its opening to traffic, extended westward to and beyond SR 821. The road has become an urban commuting facility as well as a long-distance intercity highway serving commercial and recreational traffic.

Starting at the south end of the Mainline at Florida City, tolls are collected with across-the-road toll gantries designated at Homestead, Bird Road and Okeechobee; a connection to the Golden Glades-Wildwood Mainline-SR 91 segment through the Miramar Plaza (MP 47); and ramp tolls at Campbell Drive, Biscayne Drive, Allapattah Road, Coral Reef Drive, SW 120 Street, Kendall Drive, Bird Road/SW 40 Street, US 41, NW 12 Street, NW 41 Street, NW 74 Street, NW 106 Street, Okeechobee Road, NW 57 Avenue, and NW 27 Avenue. As previously mentioned, a toll rate adjustment was implemented in FY 2018 on the Mainline-SR 821. **Table 6** shows the Mainline-SR 821 tolls currently in effect by vehicle classification and payment method.

Table 6
Mainline-SR 821 Tolls
by Vehicle Class

			Ramps	
No. of Axles Barriers		Allapattah Rd NW 27th Ave NW 74th St	Campbell Dr, Coral Reef Dr, NW 12th St, US 41, NW 41st St, Okeechobee Rd, NW 57th Ave, Biscayne Dr, SW 120th St, N. Kendall Dr, SW 40th St, NW 106th St	
		SunPass®		
2	\$1.07	\$0.80	\$0.54	
3	2.14	1.60	1.08	
4	3.21	2.40	1.62	
5	4.28	3.20	2.16	
add'l	1.07	0.80	0.54	
	TOLL-BY-PLATE®			
2	\$1.34	\$1.07	\$0.80	
3	2.68	2.14	1.60	
4	4.02	3.21	2.40	
5	5.36	4.28	3.20	
add'l	1.34	1.07	0.80	

On the northern half of Mainline-SR 821, between the Bird Road Toll Plaza and the Mainline-SR 91, the combination of barrier and ramp tolls comprise essentially a closed system, with no toll-free use of the Turnpike. The southern half of Mainline-SR 821 presently permits some toll-free usage for local, short-distance movements on the north side of the Homestead Toll Plaza, which has been the case ever since the facility opened in 1974. The tolling of the ramps (to/from north) at the Bird Road interchange and the relocation of the Bird Road Toll Plaza south of Bird Road has significantly decreased the toll-free movements.

The Mainline-SR 821 was the first facility on Florida's Turnpike to be converted to All-Electronic Tolling (AET) beginning on February 19, 2011. As such, cash toll payments are not accepted on this facility. Customers must pay their tolls electronically using a SunPass® transponder or through the TOLL-BY-PLATE® program, which is based on the identification of the registered owner of the vehicle after a license plate image is captured in the lane. TOLL-BY-PLATE® customers receive a monthly invoice reflecting the TOLL-BY-PLATE® rates, which are higher than SunPass® toll rates. TOLL-BY-PLATE® customers are assessed a flat administrative charge of \$2.50 on their monthly invoice to recover the cost of administering this payment option. The TOLL-BY-PLATE® administrative charge is authorized by Florida Statute 338.231 (3) (b). The Statute authorizes the Turnpike to fix, adjust, charge, and collect such amounts needed to recover the cost associated with administering various toll collection payment methods, including video billing.

2.1.2 Mainline-SR 91 – Golden Glades/Miramar-Wildwood

The SR 91 section of the Mainline extends from the Golden Glades interchange with I-95 in Miami-Dade County to I-75 near Wildwood in Sumter County. With the conversion of the Ticket System portion of SR 91 to All-Electronic tolling in November 2021, the entire 265-mile Mainline-SR 91 is now cashless. As a result, the Mainline-SR 91 traffic and revenue is now summarized together in its entirety instead of the three legacy Mainline-SR 91 subsections (Southern Coin, Ticket System, and Northern Coin) referred to in previous Turnpike System documents. When a distinction between subsections of SR 91 is needed due to geographic boundaries or traffic characteristics, the designations will be made using the mileposts. The milepost designations will match up with the previous legacy subsection boundaries for consistency with historical documents. As such, when necessary, the new subsections Mainline-SR 91 (MP 0X to MP 88), Mainline-SR 91 (MP 88 to MP 236), and Mainline-SR 91 (MP 236 to 309) will be used instead of Southern Coin, Ticket System, and Northern Coin, respectively. **Table 7** shows the current Mainline-SR 91 toll rates by vehicle classification and payment type.

2.1.2.1 Mainline-SR 91 (MP 0X to MP 88) - Golden Glades/Miramar-Boynton Beach

The Mainline-SR 91 (MP 0X to MP 88) between Golden Glades and Boynton Beach (Lantana) was converted from the ticket to the coin method of toll collection in August 1990 to better integrate the Turnpike into the urban highway network of Miami-Dade, Broward and Palm Beach counties; to improve operating conditions at the ticket plazas; and to provide free-flow conditions at the I-595 interchange (MP 54), where, under coin toll collection, no ramp tolls are required. Under this system, the Golden Glades Toll Plaza (MP 0X) and SR 821-Miramar Toll Plaza (MP 47) were converted to coin operation. In addition, a new barrier plaza was constructed at Cypress Creek, midway between the interchanges at Commercial Boulevard (MP 62) and Coconut Creek Parkway (MP 67); and a new southern ticket terminus plaza was constructed at Lantana, "sealing off" the Ticket System north of that point. All of the intermediate interchanges between Golden Glades and Lantana were converted to ramp coin operation. The Mainline-SR 91 (MP 0X to MP 88) is a completely closed toll system (i.e., no one can use it without paying a toll).

In January 2014, the Golden Glades Toll Plaza, the southernmost tolling location on this facility, was converted to AET. Then, in August 2015, Hollywood Boulevard and Griffin Road ramps were converted to AET. With the conversion of the Dolphin Center interchange to AET in August 2017, the southern section of the Mainline-SR 91 (MP 0X to MP 88) from Golden Glades to I-595 was converted to AET. The remaining northern section of the Mainline-SR 91 (MP 0X to MP 88) was converted to AET in FY 2020.

Table 7 Mainline-SR 91 Tolls by Vehicle Class

296 - CR 470 \$1.07 \$2.14 289 - US 27 / Leesburg North \$1.34 \$2.68 288 - Leesburg Plaza* \$2.94 \$5.88 285 - US 27 / Leesburg South \$1.34 \$2.68 278 - Minneola (Hancock Rd.) \$0.80 \$1.60 272 - Winter Garden/Clermont (SR 50) \$0.54 \$1.08 259 - Orlando (I-4) \$0.54 \$1.08 255 - Consulate Drive \$0.80 \$1.60 254 - Orlando South (US 17/92/441) \$0.80 \$1.60 251 - SR 417 \$0.80 \$1.60 249 - Osceola Parkway (Dart Blvd.) \$1.07 \$2.14 244 - Kissimmee-St. Cloud North \$1.34 \$2.68	\$3.21 \$4.02 \$8.82 \$4.02 \$2.40 \$1.62 \$2.40 \$2.40 \$2.40 \$3.21 \$4.02 \$4.02 \$7.64	\$4.28 \$5.36 \$11.76 \$5.36 \$3.20 \$2.16 \$2.16 \$3.20 \$3.20 \$3.20 \$4.28 \$5.36	\$1.07 \$1.34 \$2.94 \$1.34 \$0.80 \$0.54 \$0.54 \$0.80 \$0.80 \$1.07	2 axle \$1.34 \$1.59 \$3.20 \$1.59 \$1.07 \$0.80 \$0.80 \$1.07 \$1.07	3 axle \$2.68 \$3.18 \$6.40 \$3.18 \$2.14 \$1.60 \$1.60 \$2.14 \$2.14	4 axle \$4.02 \$4.77 \$9.60 \$4.77 \$3.21 \$2.40 \$3.21	5 axle \$5.36 \$6.36 \$12.80 \$6.36 \$4.28 \$3.20 \$3.20 \$4.28	**Add'l axles \$1.34 \$1.59 \$3.20 \$1.59 \$1.07 \$0.80 \$0.80 \$1.07
296 - CR 470 \$1.07 \$2.14 289 - US 27 / Leesburg North \$1.34 \$2.68 288 - Leesburg Plaza* \$2.94 \$5.88 285 - US 27 / Leesburg South \$1.34 \$2.68 278 - Minneola (Hancock Rd.) \$0.80 \$1.60 272 - Winter Garden/Clermont (SR 50) \$0.54 \$1.08 259 - Orlando (I-4) \$0.54 \$1.08 255 - Consulate Drive \$0.80 \$1.60 254 - Orlando South (US 17/92/441) \$0.80 \$1.60 251 - SR 417 \$0.80 \$1.60 249 - Osceola Parkway (Dart Blvd.) \$1.07 \$2.14 244 - Kissimmee-St. Cloud North \$1.34 \$2.68	\$3.21 \$4.02 \$8.82 \$4.02 \$2.40 \$1.62 \$2.40 \$2.40 \$2.40 \$3.21 \$4.02	\$4.28 \$5.36 \$11.76 \$5.36 \$3.20 \$2.16 \$2.16 \$3.20 \$3.20 \$3.20 \$4.28	\$1.07 \$1.34 \$2.94 \$1.34 \$0.80 \$0.54 \$0.54 \$0.80 \$0.80	\$1.34 \$1.59 \$3.20 \$1.59 \$1.07 \$0.80 \$0.80 \$1.07	\$2.68 \$3.18 \$6.40 \$3.18 \$2.14 \$1.60 \$1.60 \$2.14	\$4.02 \$4.77 \$9.60 \$4.77 \$3.21 \$2.40 \$2.40 \$3.21	\$5.36 \$6.36 \$12.80 \$6.36 \$4.28 \$3.20 \$3.20	\$1.34 \$1.59 \$3.20 \$1.59 \$1.07 \$0.80 \$0.80
289 - US 27 / Leesburg North \$1.34 \$2.68 288 - Leesburg Plaza* \$2.94 \$5.88 285 - US 27 / Leesburg South \$1.34 \$2.68 278 - Minneola (Hancock Rd.) \$0.80 \$1.60 272 - Winter Garden/Clermont (SR 50) \$0.54 \$1.08 259 - Orlando (I-4) \$0.54 \$1.08 255 - Consulate Drive \$0.80 \$1.60 254 - Orlando South (US 17/92/441) \$0.80 \$1.60 251 - SR 417 \$0.80 \$1.60 249 - Osceola Parkway (Dart Blvd.) \$1.07 \$2.14 244 - Kissimmee-St. Cloud North \$1.34 \$2.68	\$4.02 \$8.82 \$4.02 \$2.40 \$1.62 \$1.62 \$2.40 \$2.40 \$3.21 \$4.02 \$4.02	\$5.36 \$11.76 \$5.36 \$3.20 \$2.16 \$2.16 \$3.20 \$3.20 \$3.20 \$4.28	\$1.34 \$2.94 \$1.34 \$0.80 \$0.54 \$0.54 \$0.80 \$0.80	\$1.59 \$3.20 \$1.59 \$1.07 \$0.80 \$0.80 \$1.07 \$1.07	\$3.18 \$6.40 \$3.18 \$2.14 \$1.60 \$1.60 \$2.14	\$4.77 \$9.60 \$4.77 \$3.21 \$2.40 \$2.40 \$3.21	\$6.36 \$12.80 \$6.36 \$4.28 \$3.20 \$3.20	\$1.59 \$3.20 \$1.59 \$1.07 \$0.80 \$0.80
288 - Leesburg Plaza* \$2.94 \$5.88 285 - US 27 / Leesburg South \$1.34 \$2.68 278 - Minneola (Hancock Rd.) \$0.80 \$1.60 272 - Winter Garden/Clermont (SR 50) \$0.54 \$1.08 259 - Orlando (I-4) \$0.54 \$1.08 255 - Consulate Drive \$0.80 \$1.60 254 - Orlando South (US 17/92/441) \$0.80 \$1.60 251 - SR 417 \$0.80 \$1.60 249 - Osceola Parkway (Dart Blvd.) \$1.07 \$2.14 244 - Kissimmee-St. Cloud North \$1.34 \$2.68	\$8.82 \$4.02 \$2.40 \$1.62 \$1.62 \$2.40 \$2.40 \$3.21 \$4.02 \$4.02	\$11.76 \$5.36 \$3.20 \$2.16 \$2.16 \$3.20 \$3.20 \$3.20 \$4.28	\$2.94 \$1.34 \$0.80 \$0.54 \$0.54 \$0.80 \$0.80	\$3.20 \$1.59 \$1.07 \$0.80 \$0.80 \$1.07 \$1.07	\$6.40 \$3.18 \$2.14 \$1.60 \$1.60 \$2.14	\$9.60 \$4.77 \$3.21 \$2.40 \$2.40 \$3.21	\$12.80 \$6.36 \$4.28 \$3.20 \$3.20	\$3.20 \$1.59 \$1.07 \$0.80 \$0.80
285 - US 27 / Leesburg South \$1.34 \$2.68 278 - Minneola (Hancock Rd.) \$0.80 \$1.60 272 - Winter Garden/Clermont (SR 50) \$0.54 \$1.08 259 - Orlando (I-4) \$0.54 \$1.08 255 - Consulate Drive \$0.80 \$1.60 254 - Orlando South (US 17/92/441) \$0.80 \$1.60 251 - SR 417 \$0.80 \$1.60 249 - Osceola Parkway (Dart Blvd.) \$1.07 \$2.14 244 - Kissimmee-St. Cloud North \$1.34 \$2.68	\$4.02 \$2.40 \$1.62 \$1.62 \$2.40 \$2.40 \$3.21 \$4.02 \$4.02	\$5.36 \$3.20 \$2.16 \$2.16 \$3.20 \$3.20 \$3.20 \$4.28	\$1.34 \$0.80 \$0.54 \$0.54 \$0.80 \$0.80	\$1.59 \$1.07 \$0.80 \$0.80 \$1.07 \$1.07	\$3.18 \$2.14 \$1.60 \$1.60 \$2.14	\$4.77 \$3.21 \$2.40 \$2.40 \$3.21	\$6.36 \$4.28 \$3.20 \$3.20	\$1.59 \$1.07 \$0.80 \$0.80
278 - Minneola (Hancock Rd.) \$0.80 \$1.60 272 - Winter Garden/Clermont (SR 50) \$0.54 \$1.08 259 - Orlando (I-4) \$0.54 \$1.08 255 - Consulate Drive \$0.80 \$1.60 254 - Orlando South (US 17/92/441) \$0.80 \$1.60 251 - SR 417 \$0.80 \$1.60 249 - Osceola Parkway (Dart Blvd.) \$1.07 \$2.14 244 - Kissimmee-St. Cloud North \$1.34 \$2.68	\$2.40 \$1.62 \$1.62 \$2.40 \$2.40 \$2.40 \$3.21 \$4.02	\$3.20 \$2.16 \$2.16 \$3.20 \$3.20 \$3.20 \$4.28	\$0.80 \$0.54 \$0.54 \$0.80 \$0.80	\$1.07 \$0.80 \$0.80 \$1.07 \$1.07	\$2.14 \$1.60 \$1.60 \$2.14	\$3.21 \$2.40 \$2.40 \$3.21	\$4.28 \$3.20 \$3.20	\$1.07 \$0.80 \$0.80
272 - Winter Garden/Clermont (SR 50) \$0.54 \$1.08 259 - Orlando (I-4) \$0.54 \$1.08 255 - Consulate Drive \$0.80 \$1.60 254 - Orlando South (US 17/92/441) \$0.80 \$1.60 251 - SR 417 \$0.80 \$1.60 249 - Osceola Parkway (Dart Blvd.) \$1.07 \$2.14 244 - Kissimmee-St. Cloud North \$1.34 \$2.68	\$1.62 \$1.62 \$2.40 \$2.40 \$2.40 \$3.21 \$4.02 \$4.02	\$2.16 \$2.16 \$3.20 \$3.20 \$3.20 \$4.28	\$0.54 \$0.54 \$0.80 \$0.80 \$0.80	\$0.80 \$0.80 \$1.07 \$1.07	\$1.60 \$1.60 \$2.14	\$2.40 \$2.40 \$3.21	\$3.20 \$3.20	\$0.80 \$0.80
259 - Orlando (I-4) \$0.54 \$1.08 255 - Consulate Drive \$0.80 \$1.60 254 - Orlando South (US 17/92/441) \$0.80 \$1.60 251 - SR 417 \$0.80 \$1.60 249 - Osceola Parkway (Dart Blvd.) \$1.07 \$2.14 244 - Kissimmee-St. Cloud North \$1.34 \$2.68	\$1.62 \$2.40 \$2.40 \$2.40 \$3.21 \$4.02 \$4.02	\$2.16 \$3.20 \$3.20 \$3.20 \$4.28	\$0.54 \$0.80 \$0.80 \$0.80	\$0.80 \$1.07 \$1.07	\$1.60 \$2.14	\$2.40 \$3.21	\$3.20	\$0.80
255 - Consulate Drive \$0.80 \$1.60 254 - Orlando South (US 17/92/441) \$0.80 \$1.60 251 - SR 417 \$0.80 \$1.60 249 - Osceola Parkway (Dart Blvd.) \$1.07 \$2.14 244 - Kissimmee-St. Cloud North \$1.34 \$2.68	\$2.40 \$2.40 \$2.40 \$3.21 \$4.02 \$4.02	\$3.20 \$3.20 \$3.20 \$4.28	\$0.80 \$0.80 \$0.80	\$1.07 \$1.07	\$2.14	\$3.21		
254 - Orlando South (US 17/92/441) \$0.80 \$1.60 251 - SR 417 \$0.80 \$1.60 249 - Osceola Parkway (Dart Blvd.) \$1.07 \$2.14 244 - Kissimmee-St. Cloud North \$1.34 \$2.68	\$2.40 \$2.40 \$3.21 \$4.02 \$4.02	\$3.20 \$3.20 \$4.28	\$0.80 \$0.80	\$1.07	·		\$4.28	\$1.07
251 - SR 417 \$0.80 \$1.60 249 - Osceola Parkway (Dart Blvd.) \$1.07 \$2.14 244 - Kissimmee-St. Cloud North \$1.34 \$2.68	\$2.40 \$3.21 \$4.02 \$4.02	\$3.20 \$4.28	\$0.80		\$2.14			φ1.07
249 - Osceola Parkway (Dart Blvd.) \$1.07 \$2.14 244 - Kissimmee-St. Cloud North \$1.34 \$2.68	\$3.21 \$4.02 \$4.02	\$4.28		\$1.07		\$3.21	\$4.28	\$1.07
244 - Kissimmee-St. Cloud North \$1.34 \$2.68	\$4.02 \$4.02		\$1.07		\$2.14	\$3.21	\$4.28	\$1.07
	\$4.02	\$5.36		\$1.34	\$2.68	\$4.02	\$5.36	\$1.34
240 Vissimmes Dork Bood 61.24 62.60			\$1.34	\$1.59	\$3.18	\$4.77	\$6.36	\$1.59
240 - Kissimmee Park Road \$1.34 \$2.68	\$7.64	\$5.36	\$1.34	\$1.59	\$3.18	\$4.77	\$6.36	\$1.59
236 – Three Lakes Plaza* \$3.82 \$5.73		\$9.55	\$1.91	\$4.80	\$7.20	\$9.60	\$12.00	\$2.40
154 – Ft. Pierce Plaza* \$3.27 \$4.92	\$6.56	\$8.20	\$1.64	\$4.10	\$6.15	\$8.20	\$10.25	\$2.05
150 – Midway Road Plaza* \$0.80 \$1.20	\$1.60	\$2.00	\$0.40	\$1.00	\$1.50	\$2.00	\$2.50	\$0.50
141 – Port St. Lucie Plaza* \$0.32 \$0.48	\$0.64	\$0.80	\$0.16	\$0.50	\$0.75	\$1.00	\$1.25	\$0.25
138 – Becker Road Plaza* \$0.40 \$0.60	\$0.80	\$1.00	\$0.20	\$0.50	\$0.75	\$1.00	\$1.25	\$0.25
133 – Stuart Plaza* \$1.36 \$2.04	\$2.72	\$3.40	\$0.68	\$1.70	\$2.55	\$3.40	\$4.25	\$0.85
113 – Jupiter Plaza* \$0.56 \$0.84	\$1.12	\$1.40	\$0.28	\$0.70	\$1.05	\$1.40	\$1.75	\$0.35
108 – PGA Blvd Plaza* \$0.25 \$0.39	\$0.52	\$0.65	\$0.13	\$0.50	\$0.75	\$1.00	\$1.25	\$0.25
104 – 45th Street Plaza* \$0.64 \$0.96	\$1.28	\$1.60	\$0.32	\$0.80	\$1.20	\$1.60	\$2.00	\$0.40
98 – Belvedere Plaza* \$0.25 \$0.39	\$0.52	\$0.65	\$0.13	\$0.50	\$0.75	\$1.00	\$1.25	\$0.25
96 – Forest Blvd Plaza* \$0.32 \$0.48	\$0.64	\$0.80	\$0.16	\$0.50	\$0.75	\$1.00	\$1.25	\$0.25
88 – Lantana Plaza* \$0.56 \$0.84	\$1.12	\$1.40	\$0.28	\$0.70	\$1.05	\$1.40	\$1.75	\$0.35
86 - Boynton Beach \$0.80 \$1.60	\$2.40	\$3.20	\$0.80	\$1.07	\$2.14	\$3.21	\$4.28	\$1.07
81 - Delray Beach \$0.54 \$1.08	\$1.62	\$2.16	\$0.54	\$0.80	\$1.60	\$2.40	\$3.20	\$0.80
75 - Boca Raton \$0.26 \$0.52	\$0.78	\$1.04	\$0.26	\$0.54	\$1.08	\$1.62	\$2.16	\$0.54
69 - Sample Road \$0.26 \$0.52	\$0.78	\$1.04	\$0.26	\$0.54	\$1.08	\$1.62	\$2.16	\$0.54
67 - Coconut Creek Pkwy. \$0.54 \$1.08	\$1.62	\$2.16	\$0.54	\$0.80	\$1.60	\$2.40	\$3.20	\$0.80
65 – Pompano Beach Plaza* \$1.07 \$2.14	\$3.21	\$4.28	\$1.07	\$1.34	\$2.68	\$4.02	\$5.36	\$1.34
62 - Commercial Boulevard \$0.80 \$1.60	\$2.40	\$3.20	\$0.80	\$1.07	\$2.14	\$3.21	\$4.28	\$1.07
58 - Sunrise Boulevard \$0.54 \$1.08	\$1.62	\$2.16	\$0.54	\$0.80	\$1.60	\$2.40	\$3.20	\$0.80
53 - Griffin Road \$0.26 \$0.52	\$0.78	\$1.04	\$0.26	\$0.54	\$1.08	\$1.62	\$2.16	\$0.54
49 - Hollywood \$0.54 \$1.08	\$1.62	\$2.16	\$0.54	\$0.80	\$1.60	\$2.40	\$3.20	\$0.80
47 - County Line Road/NW 27th Ave Ramp \$0.80 \$1.60	\$2.40	\$3.20	\$0.80	\$1.07	\$2.14	\$3.21	\$4.28	\$1.07
47 – Miramar Plaza* \$1.07 \$2.14	\$3.21	\$4.28	\$1.07	\$1.34	\$2.68	\$4.02	\$5.36	\$1.34
2X - Dolphin Center \$0.80 \$1.60	\$2.40	\$3.20	\$0.80	\$1.07	\$2.14	\$3.21	\$4.28	\$1.07
0X – Golden Glades Plaza* \$1.07 \$2.14	\$3.21	\$4.28	\$1.07	\$1.34	\$2.68	ī		

^{*} Mainline barrier plaza.

2.1.2.2 Mainline-SR 91 (MP 88 to MP 236) – Boynton Beach-Kissimmee

Tolls on the Mainline-SR 91 (MP 88 to MP 236) just north of the Boynton Beach interchange (MP 86) and just south of the Kissimmee South interchange (MP 242) were converted to AET in November 2021. Before this time, tolls were collected through the use of entry-exit tickets (except for SunPass® customers), whereby each motorist who enters the Mainline-SR 91 (MP 88 to MP 236) at the Lantana or Three Lakes (south of Kissimmee) toll plazas, or any of the interchanges in between, was given a toll card with the encoded vehicle class and interchange designation. When leaving the Turnpike, the motorist surrendered the card and paid a toll proportional to the distance traveled. On November 8, 2021, in conjunction with the AET conversion of the Mainline-SR 91 (MP 88 to MP 236), toll collection on this facility was moved from the ramps to the mainline plazas. Prior to this change, one trip on this facility represented one toll transaction. After the change, the same trip may incur multiple transactions at more than one mainline plaza, contributing to a higher number of transactions at similar toll rates in effect prior to the change. Before the AET conversion, the Mainline-SR 91 (MP 88 to MP 236) had two Mainline plazas and 12 tolled interchanges. After the AET conversion, there are twelve Mainline plazas.

2.1.2.3 Mainline-SR 91 (MP 236 to MP 309) - Kissimmee-Wildwood

Having converted the Golden Glades-Boynton Beach section of the Mainline from the ticket to the coin method of toll collection in 1990, the Department initiated plans in 1991 to convert the northern section of the Turnpike, from Kissimmee to Wildwood, from ticket to coin tolls to better integrate the Turnpike into the expanding Orlando regional area (designated the Northern Improvement Project). The conversion was made in August 1995 and the old ticket plaza in Wildwood was replaced with a Mainline toll plaza at Leesburg (MP 288). The Three Lakes Plaza (MP 236) "seals off" the Ticket System south of that point. The Northern Improvement Project permitted the Turnpike/Holland East-West Expressway interchange (MP 265) to operate under free-flow conditions and enabled the Department to open the northerly ramps at the SR 50/Clermont interchange (MP 272). With the opening of the Western Beltway interchange (MP 267A) in Orange County, free-flow traffic movements are also provided to and from the Beltway. The conversion of the Mainline-SR 91 (MP 236 to MP 309) to AET was completed in FY 2021.

2.1.3 Mainline-Beachline West Expressway (SR 528) - Orlando

Tolls on the Beachline West Expressway are collected at a single toll plaza located between the Turnpike Mainline and Orlando International Airport, where the facility feeds into the Beachline Expressway operated by the CFX. In FY 2016, to enhance safety and customer convenience, Turnpike management consolidated the Beachline West Mainline tolls with the tolls collected at the CFX owned Airport Mainline Plaza which was subsequently demolished. **Table 8** shows the Turnpike and the CFX portions, and the total consolidated tolls at Beachline West Expressway Mainline currently in effect by vehicle classification. There are no ramp toll plazas at the interchanges between the Turnpike Mainline and I-4. This permits toll-free use of the Beachline West Expressway for local movements in this area, a condition that has existed since the facility opened.

Table 8 **Mainline-Beachline West Expressway Tolls** by Vehicle Class

No. of Axles	No. of Axles Barrier						
SunPass®							
	Turnpike Portion	CFX Portion	Total				
2	\$0.80	\$1.23	\$2.03				
3	1.60	1.86	3.46				
4	2.40	2.15	4.55				
5	3.20	2.78	5.98				
add'l	0.80	-	0.80				
	Cash/ Vio	leo Rate*					
	Turnpike Portion	CFX Portion	Total				
2	\$1.25 / N/A	\$1.50 / 2.46	\$2.75 / 3.71				
3	2.50 / N/A	2.25 / 3.72	4.75 / 6.22				
4	3.75 / N/A	2.50 / 4.30	6.25 / 8.05				
5	5.00 / N/A	3.25 / 5.56	8.25 / 10.56				
add'l	1.25 / N/A	-/-	1.25 / -				

^{*} Video Rate refers to CFX's "Pay By Plate" toll rate effective July 1, 2022. The Video Rate does not apply to the Turnpike portion of the toll rates described in this table.

2.1.4 Total Mainline - Traffic and Revenue

Total Mainline traffic and toll revenues over the past ten years are shown in **Table 9**. The table also summarizes SunPass® participation since FY 2013.

Table 9 **Mainline Traffic Transactions and Toll Revenue** FY 2013-2022

	Traffic Transactions			Toll F		
Fiscal Year	Transactions (000)	Percent Change	SunPass® Participation	Amount (000)	Percent Change	Average Toll
2013	442,857	+0.6	81.5	\$550,715	+25.2*	\$1.244
2014	459,759	+3.8	81.7	581,632	+5.6**	1.265
2015	493,114	+7.3	81.4	624,033	+7.3**	1.265
2016	529,318	+7.3	81.6	681,386	+9.2**	1.287
2017	547,119	+3.4	82.4	710,861	+4.3	1.299
2018	558,047	+2.0	83.0	706,432	-0.6*	1.266
2019	568,215	+1.8	84.1	727,411	+3.0	1.280
2020	507,863	-10.6	76.0	643,138	-11.6	1.266
2021	514,044	+1.2	74.0	662,910	+3.1	1.290
2022***	733,556	+42.7	74.6	751,318	+13.3	1.024

^{*} Includes the impact of SunPass®, TOLL-BY-PLATE® and cash toll rate increase.

** Includes the impact of SunPass® and TOLL-BY-PLATE® annual toll rate index.

*** Unaudited. Increase in transactions due in the change in the toll collection from the ramps to the mainlines as part to the AET conversion of the Mainline-SR 91 (MP 88 to MP 236).

The SunPass®, TOLL-BY-PLATE® and Cash toll rate CPI index adjustment implemented in June 2012 is reflected in the 25.2 percent increase in toll revenue in FY 2013. The continued overall improvement in the economy contributed to nearly four percent traffic growth in FY 2014. This normal growth combined with the annual CPI index on SunPass® and TOLL-BY-PLATE® toll rates led to 5.6 percent revenue increase. In FY 2015, with the continued improvement of the economy and stronger tourism, both traffic and toll revenue increased by 7.3 percent. Further, the CPI index adjustment to both SunPass® and TOLL-BY-PLATE® toll rates of 2.1 percent, 1.5 percent and 1.6 percent was applied in FY 2014, FY 2015, and FY 2016 respectively. The Turnpike management did not apply the CPI index adjustments in FY 2017 as the year-over-year change in CPI of 0.1 percent did not prompt a minimum of \$0.01 adjustment in the twoaxle toll rates. The cash toll rates are adjusted every five years. Accordingly, on October 29, 2017 (FY 2018), the cash rates were adjusted by the change in CPI of 6.6 percent over the previous 5 years and adjusted to the next higher quarter. Additionally, the SunPass® and TOLL-BY-PLATE® toll rates were indexed based on year-over-year CPI of 1.3 percent and rounded to the nearest penny. The combined revenue impact from the toll rate adjustments and traffic growth was more than offset by the revenue loss on the Mainline prompted by the 15-day toll suspension due to Hurricane Irma, resulting in a net revenue decline in FY 2018. Revenue in FY 2019 grew 3.0 percent over the previous year due to further increase in traffic and no impact of hurricanes in FY 2019, offset by a delay in billing and collections resulting from the implementation of the Department's new back office.

FY 2020 traffic was impacted by the COVID-19 pandemic. Mainline traffic growth was consistent with previous years through February 2020, with an approximate growth of two percent for the period July 2019 through February 2020. Beginning in March 2020, traffic declined as a result of the COVID-19 pandemic. Accordingly, traffic declined over 30 percent for the four-month period ending June 2020, heavily contributing to the overall decline in traffic of 11 percent. During the first month of FY 2021, July 2020, Mainline traffic was down 22 percent compared to the previous year. However, traffic steadily increased over the course of FY 2021, beginning during the Summer and Fall of 2020 with the reopening of the state and accelerating in the Spring of 2021 as the COVID-19 vaccine became widely available. The diminishing impacts of the COVID-19 pandemic on the Mainline resulted in overall FY 2021 traffic increasing 1.2 percent and the Mainline toll revenue increasing 3.1 percent compared to FY 2020. During FY 2022, Mainline traffic growth resulted from the continued recovery from the impacts of the COVID-19 pandemic and the change in the toll collection from the ramps to the mainline plazas that occurred as part of the AET conversion of the Mainline-SR 91 (MP 88 to MP 236). In FY 2022, Mainline toll revenue increased 13.3 percent compared to the previous year and exceeded the pre-pandemic high in FY 2019. As previously mentioned, for FY 2019 through FY 2022 all toll rates were held constant (i.e., no application of CPI) until after implementation of a new back office and satisfactory recovery in traffic levels following COVID-19. Overall, the Mainline continues to provide significant financial strength for the Turnpike System, representing 68 percent of total gross toll revenues in FY 2022.

Through non-stop tolling, SunPass® enables higher traffic capacity and ensures further growth. Today, nearly 75 percent of motorists choose to pay with SunPass® on the Mainline. This sizable market share is largely attributed to SunPass® toll rates that are lower than cash toll rates, conversion of sections of the system to AET, as well as the effective customer-centric programs that promote the benefits of SunPass®. Systemwide declines in SunPass® participation from FY 2020 to FY 2022 were a result of changing back office business rules, see **Section 3.1.5** for a detailed explanation.

Other events contributing to traffic growth include the opening of additional interchanges. These Mainline interchanges, as shown in **Table 10**, have made the Turnpike more accessible, particularly for local users.

Table 10 Mainline Interchanges Opened Since 1990

Interchange			
MP	Location	County	Opened
43	NW 57 th Avenue	Miami-Dade	August 1990
29	NW 41st Street	Miami-Dade	April 1993
86	Boynton Beach Boulevard	Broward	April 1993
19	SW 120 th Street	Miami-Dade	May 1993
272	SR 50	Orange	May 1993
47	SR 821/Miramar Junction*	Broward	February 1994
66	Atlantic Boulevard	Broward	March 1995
249	Osceola Parkway	Osceola	August 1995
34	NW 106 th Street	Miami-Dade	April 1996
267A	SR 429	Orange	October 2001
97	SR 80	Palm Beach	September 2002
255	Consulate Drive	Orange	July 2004
296	CR 470	Lake	January 2005
107	SR 710	Palm Beach	July 2006
240	Kissimmee Park Road	Osceola	January 2007
138	Becker Road	St. Lucie	May 2007
98	Jog Road	Palm Beach	September 2007
31	NW 74 th Street	Miami-Dade	April 2010
251	SR 417 (partial)	Orange	January 2015/May 2016
278	Minneola (Hancock Road)	Lake	June 2017
251	SR 417 (partial)	Orange	May 2021

 $^{^{\}ast}$ Additional ramps allowing traffic to use the Turnpike between Golden Glades and SR 821.

In its early days, the Turnpike served primarily long-distance traffic with an increase in traffic in the winter months. With the increase in Florida's year-round population, the Turnpike currently serves a combination of commuters, recreational travel, and commercial vehicles. Approximately eight percent of the traffic on the Mainline consists of vehicles with three or more axles). Due to this change in the types of traffic, there is only a slight increase in traffic in the winter months and the overall monthly traffic does not vary greatly from month to month. As observed in previous years, the high month on the Mainline System tends to be March at about six percent above the average month, and the low month is usually September, at approximately five percent below the average.

2.1.5 Sawgrass Expressway

Tolls on the Sawgrass Expressway are collected at two mainline barriers (Sunrise and Deerfield) and at seven pairs of ramp toll locations. **Table 11** presents the current Sawgrass Expressway tolls at the nine toll locations.

At the two barriers, the Sawgrass Expressway tolls are classified by the same toll multiples as those on the Mainline-SR 91 (MP 0X to MP 88) section of the Turnpike to which it connects, but the ramp tolls are not stratified by vehicle class. In FY 2014, the Sawgrass Expressway became the second facility after the Mainline-SR 821 to be converted to All-Electronic Tolling. As such, customers now must pay their tolls electronically using a SunPass® transponder or the TOLL-BY-PLATE® billing program.

Table 11 Sawgrass Expressway Tolls by Vehicle Class

		Ramps						
No. of Axles	Sunrise Deerfield Barriers	Oakland Park Blvd Lyons Rd	Commercial Blvd US 441/SR 7 Atlantic Blvd	Pat Salerno Dr.	Sample Rd University Dr			
	SunPass®							
2	\$1.07	\$0.80	\$0.54	\$1.07	\$0.26			
3	2.14	0.80	0.54	2.14	0.26			
4	3.21	0.80	0.54	3.21	0.26			
5	4.28	0.80	0.54	4.28	0.26			
add'l	1.07	=	-	1.07	-			
	TOLL-BY-PLATE®							
2	\$1.34	\$1.07	\$0.80	\$1.34	\$0.54			
3	2.68	1.07	0.80	2.68	0.54			
4	4.02	1.07	0.80	4.02	0.54			
5	5.36	1.07	0.80	5.36	0.54			
add'l	1.34	-	-	1.34	-			

Historical traffic and toll revenue for the Sawgrass Expressway are shown in **Table 12**. The substantial growth rates reflect the intensification of land development in Broward County westward toward the Sawgrass Expressway. Similar to the Mainline and the other expansion projects, the increase in both traffic and toll revenue in FY 2013 is due to the continued economic recovery, as well as the toll rate increase during the last week of June 2012. The SunPass® and cash toll rate CPI index adjustment implemented in June 2012 is reflected in the 29.6 percent increase in toll revenue in FY 2013. The continued improvement in the economy resulted in nearly five percent traffic growth in FY 2017. As previously stated in **Section 2.1.6**, the combined revenue impact from the cash, SunPass® and TOLL-BY-PLATE® toll rate adjustments in October 2017, and the normal growth, offset by revenue loss prompted by the 15-day toll suspension due to Hurricane Irma, resulted in a net revenue increase of 1.4 percent in FY 2018. Revenue in FY 2019 grew over two percent over the previous year due to further increase in traffic and no impact of hurricanes in FY 2019, offset by a delay in billing and collections resulting from the implementation of the Department's new Centralized Customer Service System (CCSS).

In FY 2020, Sawgrass Expressway traffic growth was slightly lower than previous years through February 2020, with an approximate growth of one percent for the period July 2019 through February 2020. Beginning in March 2020, traffic declined as a result of the COVID-19 pandemic. Accordingly, traffic declined over 35 percent for the four-month period ending June 2020, heavily contributing to the overall decline in traffic of 12 percent. Revenue declines were not as pronounced due to improvements in billing and collections during FY 2020. In the first month of FY 2021, traffic was down 26 percent compared to the previous year. During FY 2021, traffic continued to recover from the COVID-19 pandemic and ended the fiscal year down 6.2 percent compared to FY 2020 due to continued COVID-19 impacts to commuter traffic and leisure trips to sports venues and shopping centers along Sawgrass Expressway throughout the fiscal year. Correspondingly, FY 2021 revenue decreased 4.8 percent compared to FY 2020. In FY 2022, traffic on Sawgrass Expressway increased by 14.3 percent and toll revenue increased by 11.6 percent over the previous year. Systemwide declines in SunPass® participation from FY 2020 and FY 2022 were a result of changing new back office business rules, see Section 3.1.5 for a detailed explanation.

Table 12 Sawgrass Expressway **Traffic Transactions and Toll Revenue** FY 2013-2022

	Traffic			Toll I		
Fiscal Year	Transactions (000)	Percent Change	SunPass® Participation	Amount (000)	Percent Change	Average Toll
2013	72,195	+0.0	86.3	\$66,579	+29.6*	\$0.922
2014	75,121	+4.1	87.0	69,768	+4.8**	0.929
2015	79,746	+6.2	88.2	72,614	+4.1**	0.911
2016	85,633	+7.4	87.8	80,510	+10.9**	0.940
2017	89,551	+4.6	88.3	85,417	+6.1	0.954
2018	93,614	+4.5	88.7	86,650	+1.4**	0.926
2019	96,558	+3.1	88.9	88,747	+2.4	0.919
2020	85,054	-11.9	80.9	80,244	-9.6	0.943
2021	79,799	-6.2	79.1	76,395	-4.8	0.957
2022***	91,194	+14.3	78.0	85,235	+11.6	0.935

- Includes the impact of SunPass $^{\circ}$ and cash toll rate increase. Includes the impact of SunPass $^{\circ}$ and TOLL-BY-PLATE $^{\circ}$ annual toll rate index.
- *** Unaudited.

2.1.6 Seminole Expressway

As an integral part of the Central Florida GreeneWay, the Seminole Expressway was planned as an extension of the CFX toll system already in place in Orange County. Like the coin system components of the Turnpike Mainline, CFX's Holland East-West Expressway and Central Florida GreeneWay, the Seminole Expressway operates under a closed barrier/ramp (coin) toll collection system.

One barrier plaza is located north of the Lake Jesup Bridge. Ramp toll plazas are also located on the southerly ramps at SR 426/Aloma Avenue, Red Bug Lake Road, and SR 434, all south of Lake Jesup. After the extension of the Seminole Expressway north to its terminus with I-4, completed in September 2002, ramp toll plazas were also completed on the northerly ramps at CR 427, US 17/92, and CR 46A. The passenger car toll at the Lake Jesup Plaza is \$2.13 for SunPass® customers (\$2.50 for cash customers), representing a toll rate of 11.8 cents-per-mile (13.9 cents-per-mile for cash customers) for the 18 miles between the Orange County line and I-4. As an expansion project, these tolls are above the per-mile toll rates charged to SunPass® and cash customers on the Mainline.

In Table 13, the current Seminole Expressway tolls are presented by vehicle class and payment method, with the same toll multiples as those on the other coin sections of the Turnpike System.

Table 13 **Seminole Expressway Tolls** by Vehicle Class

		Ramps						
No. of Axles	Lake Jesup Barrier	SR 434	Red Bug Lake Rd CR 427 US 17/92	SR 426/ Aloma Ave CR 46A				
	SunPass®							
2	\$2.13	\$0.80	\$0.54	\$0.26				
3	4.26	1.60	1.08	0.52				
4	6.39	2.40	1.62	0.78				
5	8.52	3.20	2.16	1.04				
add'l	2.13	0.80	0.54	0.26				
		Cash						
2	\$2.50	\$1.25	\$1.00	\$0.75				
3	5.00	2.50	2.00	1.50				
4	7.50	3.75	3.00	2.25				
5	10.00	5.00	4.00	3.00				
add'l	2.50	1.25	1.00	0.75				

Seminole Expressway traffic and toll revenues for the past ten years are depicted in Table 14.

Table 14 Seminole Expressway Traffic Transactions and Toll Revenue FY 2013-2022

	Traffic		Toll R			
Fiscal Year	Transactions (000)	Percent Change	ETC Participation	Amount (000)	Percent Change	Average Toll
2013	30,819	-1.4	80.0	\$38,473	+22.3*	\$1.248
2014	32,436	+5.2	81.0	40,919	+6.4**	1.262
2015	35,373	+9.1	81.4	45,243	+10.6**	1.279
2016	39,592	+11.9	81.9	51,713	+14.3**	1.306
2017	42,067	+6.3	82.5	55,302	+6.9	1.315
2018	44,558	+5.9	82.9	58,308	+5.4*	1.309
2019	45,404	+1.9	84.3	60,209	+3.3	1.326
2020	40,685	-10.4	79.4	56,008	-7.0	1.377
2021	39,351	-3.3	79.3	53,422	-4.6	1.358
2022***	42,369	+7.7	81.3	56,132	+5.1	1.325

^{*} Includes the impact of SunPass® and cash toll rate increase.

** Includes the impact of SunPass® annual toll rate index.

*** Unaudited.

In FY 2013, Seminole Expressway experienced a slight decrease in traffic and a larger increase in toll revenue due to the recovery following the economic recession, as well as the toll rate adjustment during the last week of June 2012. Traffic declined by 1.4 percent in FY 2013 with a corresponding 22.3 percent increase in toll revenue reflecting the full effect of the June 24, 2012 rate adjustment. The traffic growth from 2013 to 2019 reflects continued economic recovery in the area and strong growth of tourism. In FY 2020, Seminole Expressway traffic growth was consistent with previous years through February 2020, with an approximate growth of two percent for the period July 2019 through February 2020. Beginning in March 2020, traffic declined as a result of the COVID-19 pandemic. Accordingly, traffic declined over 30 percent for the four-month period ending June 2020, heavily contributing to the overall decline in traffic of 10.4 percent. Revenue declines were not as pronounced due to improvements in billing and collections during FY 2020. During the first month of FY 2021, traffic on Seminole Expressway was down 23 percent from the previous year. The impacts of the COVID-19 pandemic diminished during the remainder of FY 2021. Overall, Seminole Expressway traffic decreased by 3.3 percent and toll revenue decreased by 4.6 percent in FY 2021, reflective of lingering, albeit diminishing, COVID-19 pandemic impacts on commuter traffic along the corridor. In FY 2022, Seminole Expressway traffic increased 7.7 percent and toll revenue increased 5.1 percent compared to the prior year.

Electronic toll collection on the Seminole Expressway is compatible with the other facilities in Central Florida such as the CFX's E-PASS[™]. Due to the interoperability of E-PASS[™] and SunPass[®], both types of customers can use any Turnpike facility. As such, the ETC participation of 81 percent in FY 2022 consists of E-PASS[™] and SunPass[®] customers. Systemwide declines in SunPass[®] participation from FY 2020 to FY 2022 were a result of changing new back-office business rules, see **Section 3.1.5** for a detailed explanation.

2.1.7 Veterans Expressway

Toll collection on the Veterans Expressway started as a coin system, with two mainline toll plazas and five pairs of ramp toll plazas. With the exception of the toll-free outlets at Independence Parkway and Memorial Highway, the toll plan was designed so that all users of the Veterans Expressway pay a toll. The Veterans Expressway became the third facility after the Mainline-SR 821 and the Sawgrass Expressway to be converted to All-Electronic Tolling in phases, starting from June 2014 (FY 2014) to September 2014 (FY 2015). For the full-length, 15-mile trip, the \$1.87 passenger car toll for SunPass® customers (\$2.41 for TOLL-BY-PLATE® customers) results in an average rate of 12.5 cents-per-mile (16.1 cents-per-mile for TOLL-BY-PLATE® customers), which, as an expansion project, is higher than the system-wide average (approximately seven and nine cents-per-mile for SunPass® and cash/TOLL-BY-PLATE® customers, respectively). **Table 15** lists the respective current tolls by vehicle class and payment method:

Table 15
Veterans Expressway Tolls
by Vehicle Class

	Ba	rriers	Ramps					
No. of Axles	Anderson	Sugarwood	Wilsky Blvd Waters Ave Hutchison Rd	Anderson Road	Gunn Hwy Hillsborough Ave			
			SunPass [®]					
2	\$1.07	\$0.80	\$0.54	\$1.07	\$0.26			
3	2.14	1.60	1.08	2.14	0.52			
4	3.21	2.40	1.62	3.21	0.78			
5	4.28	3.20	2.16	4.28	1.04			
add'l	1.07	0.80	0.54	1.07	0.26			
		ŗ	ΓOLL-BY-PLATE®					
2	\$1.34	\$1.07	\$0.80	\$1.34	\$0.54			
3	2.68	2.14	1.60	2.68	1.08			
4	4.02	3.21	2.40	4.02	1.62			
5	5.36	4.28	3.20	5.36	2.16			
add'l	1.34	1.07	0.80	1.34	0.54			

As shown in **Table 16**, Veterans Expressway experienced a decrease in traffic, but an increase in toll revenue in FY 2013 due to the toll rate increase. The decline in traffic and revenue in FY 2014 was attributable to construction activities related to lane widening on this facility. The revenue was also impacted by the delay in collection from TOLL-BY-PLATE® customers resulting from the All-Electronic toll conversion as stated above. As reported by Turnpike management, the completion of most of the construction activities during FY 2016 and continuing through FY 2017 is reflected in the increase in traffic of 9.1 percent and 13 percent in toll revenue. As previously stated in **Section 2.1.6**, the combined revenue impact from the cash, SunPass® and TOLL-BY-PLATE® toll rate adjustments in October 2017, and the normal growth, offset by revenue loss prompted by the 15-day toll suspension due to Hurricane Irma, resulted in a net revenue increase of 3.9 percent in FY 2018. Continued traffic growth in FY 2019 resulted in a net increase in toll revenue of 5.4 percent. In FY 2020, Veterans Expressway traffic growth was lower than previous years through February 2020, with an approximate growth of three percent for the period July 2019 through February 2020. Beginning in March 2020, traffic declined as a result of the COVID-19 pandemic. Accordingly, traffic declined approximately 35 percent for the four-month period ending June 2020, heavily contributing to the overall decline in traffic of 9.9 percent. Revenue declines were not as pronounced due to improvements in billing and collections during FY 2020. During the first month of FY 2021, traffic on Veterans Expressway was down 24 percent compared to the previous year. Through the remainder of FY 2021, the COVID-19 pandemic impacts to commuter traffic on the facility began to diminish. FY 2021 ended with an overall 3.4 percent decrease in traffic and 3.5 percent decrease in revenues on Veterans Expressway. In FY 2022, Veterans Expressway experienced a 16.7 percent increase in traffic and 14.5 percent increase in toll revenue due to the continued recovery from the COVID-19 pandemic and the opening of the Suncoast Parkway extension. FY 2022 toll revenue on Veterans Expressway exceeded the pre-pandemic high of FY 2019. Systemwide declines in SunPass® participation from FY 2020 to FY 2022 were a result of changing new back-office business rules, see Section 3.1.5 for a detailed explanation.

Table 16
Veterans Expressway Traffic Transactions and Toll Revenue
FY 2013-2022

		Traffic		Toll R		
Fiscal Year	Transactions (000)	Percent Change	SunPass® Participation	Amount (000)	Percent Change	Average Toll
2013	49,542	-3.4	78.5	\$41,616	+27.0*	\$0.840
2014	48,345	-2.4	79.2	39,925	-4.1**	0.826
2015	51,412	+6.3	84.4	41,111	+3.0***	0.800
2016	55,304	+7.6	83.3	45,721	+11.2***	0.827
2017	60,321	+9.1	83.0	51,645	+13.0	0.856
2018	65,238	+8.2	84.2	53,670	+3.9***	0.823
2019	70,158	+7.5	84.0	56,582	+5.4	0.806
2020	63,198	-9.9	78.9	53,781	-5.0	0.851
2021	61,025	-3.4	76.3	51,896	-3.5	0.850
2022***	71,229	+16.7	75.9	59,435	+14.5	0.834

^{*} Includes the impact of SunPass® and cash toll rate increase.

2.1.8 Southern Connector Extension

The Southern Connector Extension uses the barrier/ramp (coin) method of toll collection. An across-the-road plaza is located at the southwestern end of the facility between the US 192 interchange and I-4. With a barrier toll of \$0.80 for passenger cars with SunPass® and \$1.25 for cash customers, the average permile rate is 13.3 cents and 20.8 cents, respectively. Like the Seminole and Veterans Expressways, this toll rate is higher than the Mainline, but consistent with nearby CFX toll rates. The tolls at the

^{**} Includes the impact of SunPass® and TOLL-BY-PLATE® annual toll rate index offset by construction activities.

*** Includes the impact of SunPass® and TOLL-BY-PLATE® annual toll rate index under All-Electronic Tolling.

^{****} Unaudited

intermediate interchanges at Osceola Parkway and US 192 are \$0.54 for SunPass® customers or \$1.00 for cash customers. As noted in **Table 17**, by vehicle classification, the Southern Connector Extension tolls are classified by the same toll multiples as those on the other coin sections of the Turnpike System.

Table 17
Southern Connector Extension Tolls by Vehicle Class

No. of Axles	Barrier	Osceola Parkway/US 192									
	SunPass [®]										
2	\$0.80	\$0.54									
3	1.60	1.08									
4	2.40	1.62									
5	3.20	2.16									
add'l	0.80	0.54									
	Cash	1									
2	\$1.25	\$1.00									
3	2.50	2.00									
4	3.75	3.00									
5	5.00	4.00									
add'l	1.25	1.00									

The Southern Connector Extension is particularly influenced by tourists visiting various theme parks in the Orlando area. As shown in Table 18, the increase in both traffic and toll revenue in FY 2013 are attributed to the early signs of slow recovery following the recession. In FY 2013, the facility also experienced a significant increase in toll revenue due to the SunPass® and cash toll rate increase. The significant traffic growth from 2013 through 2019 was due to the continued improvement in the economy and the resulting increase in tourists, record attendance at Central Florida attractions and new hotels in the corridor. In FY 2020, Southern Connector traffic growth was lower than previous years through February 2020, with an approximate growth of one percent for the period July 2019 through February 2020. Beginning in March 2020, traffic declined as a result of the COVID-19 pandemic. Accordingly, traffic declined approximately 50 percent for the four-month period ending June 2020, heavily contributing to the overall decline in traffic of 16.6 percent. Revenue declines were not as pronounced due to improvements in billing and collections during FY 2020. During the first month of FY 2021, traffic on the Southern Connector Extension decreased 42 percent compared to the previous year. Overall, FY 2021 traffic decreased approximately 10 percent due in large part due to the continued, but diminishing, impact of the COVID-19 pandemic on tourist and convention traffic to Orlando. In FY 2022, the continued recovery from the COVID-19 pandemic, particularly in the tourism sector, resulted in a traffic increase of 31.6 percent and an increase in toll revenue of 23.1 percent on the Southern Connector Extension over the prior year. Also reflected in the table is that E-PASS[™] and SunPass[®] participation was approximately 79 percent during FY 2022. Systemwide declines in SunPass® participation from FY 2020 to FY 2022 were a result of changing new back-office business rules, see **Section 3.1.5** for a detailed explanation.

Table 18
Southern Connector Extension Traffic Transactions and Toll Revenue
FY 2013-2022

		Traffic		Toll R	evenue	
Fiscal Year	Transactions (000)	Percent Change	SunPass® Participation	Amount (000)	Percent Change	Average Toll
2013	8,773	+3.2	75.1	\$6,794	+56.4*	\$0.774
2014	9,599	+9.4	76.6	7,517	+10.6**	0.783
2015	11,059	+15.2	77.5	8,746	+16.3**	0.791
2016	13,603	+23.0	78.4	10,917	+24.8**	0.803
2017	15,803	+16.2	80.0	12,626	+15.7	0.799
2018	17,932	+13.5	80.5	14,409	+14.1*	0.804
2019	18,828	+5.0	81.3	15,148	+5.1	0.805
2020	15,700	-16.6	77.7	13,203	-12.8	0.841
2021	14,100	-10.2	77.4	12,101	-8.3	0.858
2022***	18,549	+31.6	78.5	14,891	+23.1	0.803

^{*} Includes the impact of SunPass® and cash toll rate increase.

2.1.9 Polk Parkway

As an expansion project not contiguous to the other parts of the Turnpike System or to facilities of other toll agencies, the toll collection plan for the Polk Parkway was established under coin operation with three mainline plazas spaced at approximately equal intervals along the 25-mile facility.

The current mainline barrier tolls for passenger cars are \$1.07 for SunPass® and a \$1.50 cash toll, resulting in an average toll rate of 12.8 and 18.0 cents-per-mile respectively, again, higher than the Mainline's per-mile rate. Lower SunPass® and cash tolls are charged at the eight intermediate interchanges to "close-up" the toll system so that all users of the Polk Parkway pay a toll. By vehicle classification, the Polk Parkway tolls are similar to the other coin sections of the Turnpike System. **Table 19** shows the current tolls implemented at the three barriers and eight interchanges of the Polk Parkway.

Table 19
Polk Parkway Tolls by Vehicle Class

		Ramps					
No. of Axles	Western Central Eastern Barriers	Waring Rd Harden Blvd South Florida Ave SR 540	Airport Rd Lakeland-Highlands Rd CR 546 Pace Rd*				
		SunI	Pass [®]				
2	\$1.07	\$0.54	\$0.26				
3	2.14	1.08	0.52				
4	3.21	1.62	0.78				
5	4.28	2.16	1.04				
add'l	1.07	0.54	0.26				
		Cash/TOLL-	BY-PLATE®				
2	\$1.50	\$1.00	\$0.75/\$0.54				
3	3.00	2.00	1.50/1.08				
4	4.50	3.00	2.25/1.62				
5	6.00	4.00	3.00/2.16				
add'l	1.50	1.00	0.75/0.54				

^{*} Pace Road is an All-Electronic Tolling interchange. As such, TOLL-BY-RATES® rates apply.

^{**} Includes the impact of SunPass® annual toll rate index.

^{***} Unaudited.

Historical traffic and toll revenue for the Polk Parkway is shown in **Table 20**. In FY 2013, the facility also experienced a decrease of 3.8 percent in traffic in part due to the resurfacing project reported by Turnpike management on the Polk Parkway between the Western Mainline Toll Plaza and I-4, between Mileposts 8 and 24, and the cash toll rate increase which resulted in an increase in toll revenue of almost 5 percent (no increase for SunPass® toll rates) that took place in late June 2012. The continued improvement in the economy, the opening of several distribution centers clustered in the area, and the annual indexing of SunPass® toll rates contributed to both traffic and toll revenue increases in the recent years. In FY 2020, Polk Parkway traffic growth was consistent with previous years through February 2020, with an approximate growth of two percent for the period July 2019 through February 2020. Beginning in March 2020, traffic declined as a result of the COVID-19 pandemic. Accordingly, traffic declined over 25 percent for the four-month period ending June 2020, heavily contributing to the overall decline in traffic of 7.4 percent. Revenue declines were not as pronounced due to improvements in billing and collections during FY 2020. During the first month of FY 2021, traffic on Polk Parkway was down 11 percent compared to the previous year. Through the remainder of FY 2021, the traffic recovery continued along Polk Parkway, with overall FY 2021 traffic and revenue increasing by approximately four percent. This increase in traffic in FY 2021 is largely due to the many distribution centers along the corridor that continue to serve the expanded delivery services that began at the onset of the COVID-19 pandemic and through the recovery. In FY 2022, Polk Parkway traffic increased 12.9 percent and toll revenue increased 11.2 percent due to the continued recovery from the COVID-19 pandemic and freight distribution growth. Systemwide declines in SunPass® participation from FY 2020 to FY 2022 were a result of changing new back-office business rules, see **Section 3.1.5** for a detailed explanation.

Table 20 Polk Parkway Traffic Transactions and Toll Revenue FY 2013-2022

		Traffic		Toll R	evenue	
Fiscal Year	Transactions (000)	Percent Change	SunPass® Participation	Amount (000)	Percent Change	Average Toll
2013	26,350	-3.8	70.1	\$23,649	+4.6*	\$0.897
2014	27,495	+4.3	72.2	24,590	+4.0**	0.894
2015	30,103	+9.5	74.8	27,713	+12.7**	0.921
2016	33,316	+10.7	76.0	31,359	+13.2**	0.941
2017	35,441	+6.4	77.6	33,595	+7.1	0.948
2018	37,279	+5.2	79.0	35,482	+5.6***	0.952
2019	38,121	+2.3	80.4	36,848	+3.8	0.967
2020	35,297	-7.4	77.8	35,431	-3.8	1.004
2021	36,702	+4.0	76.8	37,099	+4.7	1.011
2022***	41,436	+12.9	77.0	41,253	+11.2	0.996

- Includes the impact of cash toll rate increase.
- Includes the impact of SunPass[®] annual toll rate index. Includes the impact of SunPass[®] and cash toll rate increase.

2.1.10 Suncoast Parkway

On February 28, 2022, the 13-mile extension of Suncoast Parkway opened to traffic between US 98 in Hernando County and SR 44 in Citrus County. This extension provides additional connectivity between Citrus County and the Tampa Bay region. In addition, a new interchange on Suncoast Parkway at Ridge Road opened to traffic on December 31, 2021, with the opening of the ramps to and from the south. On March 17, 2022, the Ridge Road interchange ramps to and from the north were opened to traffic. With the addition of the extension and the Ridge Road interchange, there are now five mainline toll plazas and five sets of ramp toll plazas located on the 55-mile Suncoast Parkway. Consistent with most of the Turnpike's existing system and all other expansion projects, toll collection on the Suncoast Parkway is a barrier/ramp (coin) system that also deploys SunPass[®].

By vehicle classification, the Suncoast Parkway tolls are classified by the toll multiples common to the other coin sections of the Turnpike System. **Table 21** shows the current tolls implemented at the five barriers and five interchanges of the Suncoast Parkway. Suncoast Parkway converted to All-Electronic-Tolling during FY 2020.

Table 21
Suncoast Parkway Tolls by Vehicle Class

	Barr	riers	Ramps
No. of Axles	Anclote Spring Hill Oak Hammock Lecanto	Sugarmill	Van Dyke Rd, SR 54, CR 578, SR 50, Ridge Rd
	Sun	Pass [®]	
2	\$1.07	\$0.80	\$0.26
3	2.14	1.60	0.52
4	3.21	2.40	0.78
5	4.28	3.20	1.04
add'l	1.07	0.80	0.26
	TOLL-BY	Y-PLATE®	
2	\$1.34	\$1.07	\$0.54
3	2.68	2.14	1.08
4	4.02	3.21	1.62
5	5.36	4.28	2.16
add'l	1.34	1.07	0.54

Historical growth in traffic and toll revenue since FY 2013 is shown in **Table 22**. The economic slowdown and persistent high unemployment rates particularly in Hernando and Pasco counties (source: Bureau of Labor Statistics) adversely impacted traffic and toll revenue in FY 2013. As reported by FDOT, traffic on the facility was also negatively impacted in FY 2013 by the widening of a section of a competing route (US 41) in Pasco County. The increase of 2.8 percent in toll revenues for FY 2013 reflects the cash toll rate increase in late June 2012; SunPass® toll rates were not increased. In fiscal years 2013, 2014 and 2015, SunPass® toll rates were indexed annually as statutorily required. As previously stated, the combined revenue impact from the cash, SunPass® and TOLL-BY-PLATE® toll rate adjustments in October 2017, and the normal growth, offset by revenue loss prompted by the 15-day toll suspension due to Hurricane Irma, resulted in a net revenue increase of 2.3 percent in FY 2018. The continued improvement in the economy and post-construction traffic rebound following the widening of the Veterans Expressway have contributed to both traffic and revenue increases during the recent years. In FY 2020, Suncoast Parkway traffic growth was lower than previous years through February 2020, with an approximate growth of one percent for the period July 2019 through February 2020. Beginning in March 2020, traffic declined as a result of the COVID-19 pandemic. Accordingly, traffic declined nearly 30 percent for the four-month period ending June 2020, heavily contributing to the overall decline in traffic of nine percent. During the first month of FY 2021, traffic on Suncoast Parkway was down 16 percent compared to the previous year. Through the remainder of FY 2021, traffic recovered and Suncoast Parkway ended the fiscal year with a traffic increase of 5.1 percent and toll revenue increase of 4.6 percent in due in part to the increase in number of recreational trips along the facility during the COVID-19 pandemic recovery. In FY 2022, the increase in traffic demand with the continued COVID-19 pandemic recovery, the opening of the 13-mile extension and the opening of the Ridge Road interchange resulted in a 24.9 percent increase in both traffic and toll revenue on Suncoast Parkway. Systemwide declines in SunPass® participation from FY 2020 to FY 2022 were a result of changing new back-office business rules, see Section 3.1.5 for a detailed explanation.

Table 22 Suncoast Parkway Traffic Transactions and Toll Revenue FY 2013-2022

		Traffic		Toll R	evenue	
Fiscal Year	Transactions (000)	Percent Change	SunPass® Participation	Amount (000)	Percent Change	Average Toll
2013	26,394	-4.3	77.8	\$21,349	+2.8*	\$0.809
2014	26,805	+1.6	79.1	22,011	+3.1*	0.821
2015	29,217	+9.0	81.2	23,682	+7.6**	0.811
2016	31,349	+7.3	80.4	25,709	+8.6**	0.820
2017	32,896	+4.9	80.1	26,993	+5.0	0.821
2018	34,976	+6.3	80.2	27,620	+2.3***	0.790
2019	36,810	+5.2	79.7	29,214	+5.8	0.794
2020	33,417	-9.2	77.8	26,623	-8.9	0.797
2021	35,136	+5.1	76.2	27,855	+4.6	0.793
2022***	43,880	+24.9	75.0	34,778	+24.9	0.793

^{*} Includes the impact of cash toll rate increase.

2.1.11 Daniel Webster Western Beltway, Part C

The Western Beltway, Part C provides motorists an alternate north/south route between the Turnpike Mainline at Ocoee and I-4 south of Walt Disney World. Furthermore, it offers much needed relief on I-4, particularly during morning and evening peak hours. The Turnpike-owned portion of the Western Beltway has one barrier toll plaza and four intermediate interchanges at Seidel Road (to and from the South), Disney World/Hartzog Road (also known as Western Way), US 192 and Sinclair Road.

By vehicle classification, the Western Beltway, Part C tolls are classified by the toll multiples common to the other coin sections of the Turnpike System. In Table 23, the current tolls implemented at the one barrier plaza and three interchanges are presented.

Table 23 Daniel Webster Western Beltway, Part C Tolls by Vehicle Class

		Ramps				
No. of Axles	Mainline Barrier	Seidel Road US 192	Sinclair Road			
		SunPass®				
2	\$1.07	\$0.54	\$0.26			
3	2.14	1.08	0.52			
4	3.21	1.62	0.78			
5	4.28	2.16	1.04			
add'l	1.07	0.54	0.26			
		Cash				
2	\$1.50	\$1.00	\$0.75			
3	3.00	2.00	1.50			
4	4.50	3.00	2.25			
5	6.00	4.00	3.00			
add'l	1.50	1.00	0.75			

^{**} Includes the impact of SunPass® annual toll rate index.
*** Includes the impact of SunPass® and cash toll rate increase.

^{****} Unaudited.

Table 24 presents ten years of historical traffic and toll revenue data for the Daniel Webster Western Beltway, Part C. In FY 2013, the facility experienced an increase in both traffic and toll revenue due to the continued economic recovery, as well as the cash toll rate increase (no increase for SunPass[®] toll rates) during the last week of June 2012. The continued economic recovery and significant residential and commercial development throughout the Western Beltway corridor resulted in notable double-digit traffic and toll revenue growth from 2014 through 2019. In FY 2020, Western Beltway traffic growth was lower than previous years through February 2020, with an approximate growth of seven percent for the period July 2019 through February 2020. Beginning in March 2020, traffic declined as a result of the COVID-19 pandemic. Accordingly, traffic declined over 40 percent for the four-month period ending June 2020, heavily contributing to the overall decline in traffic of 10 percent. Revenue declines were not as pronounced due to improvements in billing and collections during FY 2020. During the first month of FY 2021, traffic on the Western Beltway was down 32 percent from the previous year. Through the remainder of FY 2021, the facility continued to recover from the impacts of the COVID-19 pandemic on tourists and commuters in the Orlando area and also continued to experience significant residential construction activity throughout the corridor. Overall, traffic increased approximately one percent and toll revenue increased 0.2 percent in FY 2021. In FY 2022, traffic on the Western Beltway increased 28.2 percent and toll revenue increased 22.7 percent compared to the prior year due to the recovery in commuter and tourism trips from the pandemic. FY 2022 toll revenues exceeded the pre-pandemic levels. Systemwide declines in SunPass® participation from FY 2020 to FY 2022 were a result of changing new back-office business rules, see **Section 3.1.5** for a detailed explanation.

Table 24
Daniel Webster Western Beltway, Part C
Traffic Transactions and Toll Revenue
FY 2013-2022

		Traffic		Toll R		
Fiscal Year	Transactions (000)	Percent Change	SunPass® Participation	Amount (000)	Percent Change	Average Toll
2013	6,337	+5.0	69.5	\$6,367	+14.7*	\$1.005
2014	7,209	+13.8	70.7	7,289	+14.5**	1.011
2015	8,688	+20.5	71.4	8,853	+21.5**	1.019
2016	10,727	+23.5	73.4	11,032	+24.6**	1.028
2017	12,487	+16.4	75.8	12,930	+17.2	1.035
2018	14,753	+18.1	77.3	15,106	+16.8***	1.024
2019	16,638	+12.8	78.4	16,942	+12.2	1.018
2020	14,978	-10.0	75.8	15,771	-6.9	1.053
2021	15,114	+0.9	74.8	15,795	+0.2	1.045
2022****	19,376	+28.2	76.3	19,383	+22.7	1.000

- * Includes the impact of cash toll rate increase.
- ** Includes the impact of SunPass® annual toll rate index.
- *** Includes the impact of SunPass® and cash toll rate increase.
- **** Unaudited.

2.1.12 I-4 Connector

The I-4 Connector is a complex set of elevated directional ramps, accommodating selected traffic movements between I-4, the Selmon Expressway, and local arterial road access to and from the Port of Tampa. The two main movements are referred to as the "S" move and the "Z" move, named for the characteristic shapes of the ramps. The "S" move provides I-4 traffic to and from the east a connection to and from the west on the Selmon Expressway, while the "Z" move provides I-4 traffic to and from the west a connection to and from the east on the Selmon Expressway. The interchange also provides a connection into the Port of Tampa, offering better flow of truck traffic access to the Port of Tampa via the ramps to and from the arterial street leading into the port south of the Selmon Expressway, which is referred to as the "T" move.

Toll collection on the I-4 Connector is All-Electronic, using pre-paid SunPass® or TOLL-BY-PLATE® (video tolling option). As shown in **Table 25**, the current 2-axle SunPass® toll rates are \$1.05 for the "S" move, \$0.53 for the "Z" move, and \$1.05 for the "T" move. Current SunPass® and TOLL-BY-PLATE® rates are calculated using the N-1 methodology (where "N" is the number of axles) for the "S" and the "Z" move. In this method, the multi-axle toll equals the 2-axle toll rate multiplied by the number of axles minus one. For the "T" move, SunPass® tolls are fixed at \$1.05 and TOLL-BY-PLATE® rates are fixed at \$1.31 for all axle classes.

Table 25 I-4 Connector Tolls by Vehicle Class

	SunPass®						TO	LL-BY-PLA	ATE®	
Plaza	2-Axle	3-Axle	4-Axle	5-Axle	Add'l Axles	2-Axle	3-Axle	4-Axle	5-Axle	Add'l Axles
"S" Move	\$1.05	\$2.10	\$3.15	\$4.20	\$1.05	\$1.31	\$2.62	\$3.93	\$5.24	\$1.31
"Z" Move	0.53	1.06	1.59	2.12	0.53	0.78	1.56	2.34	3.12	0.78
"T" Move	1.05	1.05	1.05	1.05	-	1.31	1.31	1.31	1.31	-

Table 26 presents the total transactions for all the movements and the corresponding total toll revenue since the opening of the I-4 Connector on January 6, 2014. The combined revenue impact from the SunPass® and TOLL-BY-PLATE® toll rate adjustments in October 2017, and the normal growth, offset by revenue loss prompted by the 15-day toll suspension due to Hurricane Irma, resulted in a net revenue increase of 3.0 percent in FY 2018. Continued traffic growth in FY 2019 resulted in a net increase in toll revenue of 3.9 percent. In FY 2020, I-4 Connector traffic growth was slightly lower than previous years through February 2020, with an approximate growth of three percent for the period July 2019 through February 2020. Beginning in March 2020, traffic declined as a result of the COVID-19 pandemic. Accordingly, traffic declined approximately 25 percent for the four-month period ending June 2020, heavily contributing to the overall decline in traffic of seven percent. Revenue declines were not as pronounced due to improvements in billing and collections during FY 2020. During the first month of FY 2021, traffic on the I-4 Connector was down 13 percent compared to the previous year. Through the remainder of FY 2021, the COVID-19 pandemic traffic impacts on commuter and freight traffic diminished and the total I-4 Connector FY 2021 traffic increased by 2.9 percent and toll revenue decreased by 6.4 percent. In FY 2022, traffic increased 12 percent and toll revenue increased 10.8 percent on the I-4 Connector compared to the previous year due to the continued recovery from the COVID-19 pandemic. FY 2022 toll revenues exceeded pre-pandemic levels. Systemwide declines in SunPass® participation from FY 2020 to FY 2022 were a result of changing new back-office business rules, see Section 3.1.5 for a detailed explanation.

Table 26 I-4 Connector, Traffic Transactions and Toll Revenue FY 2014-2022

		Traffic		Toll R		
Fiscal Year	Transactions (000)	Percent Change	SunPass® Participation	Amount (000)	Percent Change	Average Toll
2014*	3,815	NA	77.2	\$2,650	NA	\$0.695
2015	12,094	NA	76.2	8,774	NA	0.725
2016	16,283	+34.6	75.9	12,071	+37.6**	0.741
2017	17,577	+7.9	76.7	13,448	+11.4	0.765
2018	18,907	+7.6	77.9	13,856	+3.0**	0.733
2019	19,847	+5.0	77.8	14,390	+3.9	0.725
2020	18,525	-6.7	73.0	14,013	-2.6	0.756
2021	19,067	+2.9	70.9	13,113	-6.4	0.688
2022***	21,351	+12.0	71.8	14,529	+10.8	0.680

 ^{*} I-4 Connector opened to traffic on January 6, 2014 and the toll collection started on January 12, 2014.
 ** Includes the impact of SunPass® and TOLL-BY-PLATE® annual toll rate index.

Unaudited.

2.1.13 Beachline East Expressway

The Beachline East Expressway is a 22-mile toll facility that extends east from SR 520 in Orange County for six miles into Brevard County, where it splits into two branches. The 9-mile southeast branch continues as SR 528 and connects with the Bennett Causeway at US 1 providing a connection to Port Canaveral and Cocoa Beach. The 7-mile northeast branch becomes SR 407 and extends to connect with SR 405 near the John F. Kennedy Space Center.

Per Turnpike management, to enhance customer experience and save operational costs, tolls are collected (currently \$0.26 SunPass® and \$0.75 cash for all axle classes) at the Dallas Mainline Plaza on behalf of the Turnpike on the CFX owned section of SR 528, and at the ramps for movements to and from the east at SR 520, (currently, \$0.26 SunPass® and \$0.75 cash for all axle classes).

Table 27 presents the total transactions and the corresponding revenues. This facility was the second expansion project acquired by the Turnpike. The increase in FY 2019 revenue includes a one-time non-recurring amount of approximately \$600 thousand in additional collections made by CFX relating to their Pay by Plate revenue. Through February 2020, Beachline East Expressway experienced year-over-year traffic growth of nearly nine percent. Beginning in March 2020, traffic declined as a result of the COVID-19 pandemic. Accordingly, traffic declined approximately 31 percent for the four-month period ending June 2020, heavily contributing to the overall decline in traffic of 5.3 percent. During the first month of FY 2021, Beachline East Expressway traffic declined 16 percent compared to the previous year. Overall, traffic on Beachline East Expressway decreased 10.7 percent and toll revenue decreased 8.7 percent in FY 2021 due to the continued COVID-19 pandemic impacts on tourist activities in Central Florida, including the suspension of passenger cruises from Port Canaveral. In FY 2022, traffic on the Beachline East Expressway increased by 21.8 percent and toll revenue increased by 10.7 percent compared to the prior year due to the continued recovery in tourism from the COVID-19 pandemic and the resumption of cruise travel.

Table 27
Beachline East Expressway, Traffic Transactions and Toll Revenue
FY 2015-2022

	Traffic			Toll R	evenue	
Fiscal Year	Transactions (000)	Percent Change	SunPass [®] Participation	Amount (000)	Percent Change	Average Toll
2015*	17,079	NA	63.9	\$5,181	NA	\$0.303
2016	18,722	+9.6	65.3	5,512	+6.4	0.294
2017	19,592	+4.6	65.9	5,603	+1.7	0.286
2018	20,226	+3.2	65.1	5,770	+3.0**	0.285
2019	21,151	+4.6	62.3	6,866	+19.0	0.325
2020	20,036	-5.3	67.7	6,256	-8.9	0.312
2021	17,899	-10.7	74.4	5,710	-8.7	0.319
2022***	21,802	+21.8	75.2	6,320	+10.7	0.290

^{*} The Beachline East Expressway was acquired from the Department on July 1, 2014. Transactions and reflect tolls collected at SR 520 ramps and Central Florida Expressway Authority owned Dallas Mainline Toll Plaza.

2.1.14 First Coast Expressway

First Coast Expressway is a multi-lane, AET, limited-access toll road which extends 15 miles from US 90 and I-10 in Duval County to SR 21 in Clay County. Tolling began on the facility on July 13, 2019. In **Table 28**, the current tolls implemented at the five barrier plazas are presented. Vehicle classification toll rates on First Coast Expressway are calculated using the N-1 methodology.

^{**} Includes the impact of cash toll rate increase.

^{***} Unaudited.

Table 29 presents the total transactions and the corresponding revenues for First Coast Expressway. With over 25 million transactions in its first year of opening, First Coast Expressway contributed nearly \$12 million to Turnpike System revenue in FY 2020. In the second year of operation, First Coast Expressway traffic increased 11.7 percent and toll revenue increased 15 percent in FY 2021 despite the impacts of the COVID-19 pandemic as this new facility is still ramping-up. In FY 2022, traffic increased by 15.5 percent and toll revenue increased by 10.9 percent on First Coast Expressway compared to the prior year. SunPass® participation for the FY 2022 was approximately 66 percent, consistent with the expectation of a new AET toll road in a region not accustomed to tolling.

Table 28
First Coast Expressway Tolls
by Vehicle Class

		Barriers
No. of Axles	New World / Normandy	Argyle Forest / Plantation / Trail Ridge
	Sunl	Pass [®]
2	\$0.20	\$0.60
3	0.40	1.20
4	0.60	1.80
5	0.80	2.40
add'l	0.20	0.60
	TOLL-BY	7-PLATE [®]
2	\$0.45	\$0.85
3	0.90	1.70
4	1.35	2.55
5	1.80	3.40
add'l	0.45	0.85

Table 29
First Coast Expressway, Traffic Transactions and Toll Revenue
FY 2020-2022

	Traffic			Toll Ro		
Fiscal Year	Transactions (000)	Percent Change	SunPass® Participation	Amount (000)	Percent Change	Average Toll
2020	25,816	NA	68.3	\$11,792	NA	\$0.457
2021	28,825	+11.7	67.6	13,566	+15.0	0.471
2022*	33,294	+15.5	66.3	15,038	+10.9	0.452

^{*} Unaudited.

2.1.15 Total Traffic Transactions and Toll Revenue

Total traffic for the Turnpike System by facility for the past ten years is summarized in **Table 30**. Detailed explanations of historic traffic impacts have been discussed previously beginning in **Section 2.1.6** of this report.

Table 30 **Turnpike System Traffic Transactions** FY 2013-2022****

		Traffic Transactions (000)										
Fiscal Year	Mainline	Sawgrass Expressway	Seminole Expressway	Veterans Expressway	Southern Connector Extension	Polk Parkway	Suncoast Parkway	Western Beltway, Part C	I-4* Connector	Beachline** East Expressway	First*** Coast Express- way	Total
2013	442,857	72,195	30,819	49,542	8,773	26,350	26,394	6,337	-	-	-	663,267
2014	459,759	75,121	32,436	48,345	9,599	27,495	26,805	7,209	3,815	-	-	690,584
2015	493,114	79,746	35,373	51,412	11,059	30,103	29,217	8,688	12,094	17,079	-	767,885
2016	529,318	85,633	39,592	55,304	13,603	33,316	31,349	10,727	16,283	18,722	-	833,847
2017	547,119	89,551	42,067	60,321	15,803	35,441	32,896	12,487	17,577	19,592	-	872,854
2018	558,047	93,614	44,558	65,238	17,932	37,279	34,976	14,753	18,907	20,226	-	905,530
2019	568,215	96,558	45,404	70,158	18,828	38,121	36,810	16,638	19,847	21,151	-	931,730
2020	507,863	85,054	40,685	63,198	15,700	35,297	33,417	14,978	18,525	20,036	25,816	860,569
2021	514,044	79,799	39,351	61,025	14,100	36,702	35,136	15,114	19,067	17,899	28,825	861,062
2022	733,556	91,194	42,369	71,229	18,549	41,436	43,880	19,376	21,351	21,802	33,294	1,138,036

 $^{^{*}}$ Opened to traffic on January 6, 2014, and the toll collection started on January 12, 2014.

Total toll revenue for the Turnpike System for the past ten years is summarized in Table 31.

Table 31 **Turnpike System Toll Revenue** FY 2012-2022****

		Toll Revenue (000)										
Fiscal Year	Mainline	Sawgrass Expressway	Seminole Expressway	Veterans Expressway	Southern Connector Extension	Polk Parkway	Suncoast Parkway	Western Beltway, Part C	I-4* Connector	Beachline** East Expressway	First*** Coast Express- way	Total
2013	\$550,715	\$66,579	\$38,473	\$41,616	\$6,794	\$23,649	\$21,349	\$6,367	-	-	-	\$755,542
2014	581,632	69,768	40,919	39,925	7,517	24,590	22,011	7,289	\$2,650	-	-	796,301
2015	624,033	72,614	45,243	41,111	8,746	27,713	23,682	8,853	8,774	\$5,181	-	865,950
2016	681,386	80,510	51,713	45,721	10,917	31,359	25,709	11,032	12,071	5,512	-	955,930
2017	710,861	85,417	55,302	51,645	12,626	33,595	26,993	12,930	13,448	5,603	-	1,008,420
2018	706,432	86,650	58,308	53,670	14,409	35,482	27,620	15,106	13,856	5,770	-	1,017,303
2019	727,411	88,747	60,209	56,582	15,148	36,848	29,214	16,942	14,390	6,866	-	1,052,357
2020	643,138	80,244	56,008	53,781	13,203	35,431	26,623	15,771	14,013	6,256	\$11,792	956,260
2021	662,910	76,395	53,422	51,896	12,101	37,099	27,855	15,795	13,113	5,710	13,566	969,862
2022	751,318	85,235	56,132	59,435	14,891	41,253	34,778	19,383	14,529	6,320	15,038	1,098,312

Opened to traffic on January 6, 2014, and the toll collection started on January 12, 2014.

^{**} The Beachline East Expressway was acquired on July 1, 2014.

*** Tolling on First Coast Expressway commenced on July 13, 2019.

FY 2022 transactions unaudited.

^{**} The Beachline East Expressway was acquired on July 1, 2014.

^{***} Tolling on First Coast Expressway commenced on July 13, 2019.

FY 2022 toll revenue unaudited.

During the early 1990s, virtually all of the Turnpike System toll revenue was collected on the Mainline. However, with the diversification of the Turnpike System through the opening or acquisition of expansion projects, the Mainline now accounts for 68 percent of the total toll revenue. As expansion projects have been added to the system and their respective toll revenues ramp up, the expansion project toll revenues, as a percentage of the total system, have continued to increase. In FY 2019, the revenue increased by over three percent from the previous year due to traffic growth and no impact of hurricanes in FY 2019, offset by a delay in billing and collections resulting from the implementation of the Department's CCSS. In FY 2020, systemwide traffic growth was slightly lower than previous years through February 2020, with an approximate growth of two percent for the period July 2019 through February 2020, excluding First Coast Expressway which opened in July 2019. Beginning in March 2020, traffic declined as a result of the COVID-19 pandemic. Accordingly, traffic declined nearly 35 percent for the four-month period ending June 2020, heavily contributing to the overall decline in traffic and revenue of 10 percent, excluding the recently opened First Coast Expressway. During the first month of FY 2021, total System traffic was down 21 percent compared to the previous year as the COVID-19 pandemic impacts that were experienced during the last four months in FY 2020 continued into the new fiscal year. The COVID-19 pandemic impacts continued at a diminishing rate throughout the remainder of FY 2021. Starting in March 2021, a notable percentage increase in System traffic occurred due to the significant COVID-19 pandemic impact in the comparable months of the prior year. This, in combination with the COVID-19 vaccine roll out in the spring of 2021, offsets the monthly traffic decline through February 2021. The resulting net impact was that FY 2021 overall System traffic remained virtually unchanged from the preceding year, increasing by 0.1 percent over the prior year. In addition, there were no hurricane related traffic impacts and toll suspensions in FY 2021 compared to FY 2020, which was affected by 4.5 days of toll suspension due to Hurricane Dorian resulting in an \$11.9 million revenue loss. Overall, FY 2021 System toll revenue increased 1.4 percent compared to the previous year as the Turnpike System traffic recovered from the COVID-19 pandemic impacts. With the continued recovery of System traffic and the opening of the Suncoast Parkway extension, System toll revenue increased by 13.2 percent in FY 2022.

2.2 Concession Revenue

All information and data regarding the Turnpike's concession and other non-toll revenue sources and associated contractual arrangements (including but not limited to advertising and concessionaire contracts) is based upon information and documentation supplied to us by the Turnpike. Concessions provide an additional source of non-toll revenue for the Turnpike. This revenue primarily comes from the sale of food and other items at the eight service plazas along the Turnpike Mainline. In addition, income from sponsorship programs and advertisements on toll booths, and particularly, highway signage is a growing source of revenue for the Turnpike.

Concession revenue generated from service plaza restaurants and service stations is governed by contractual agreements (source: Concession Agreement for Food and Beverage, Retail, Fuel Station/Convenience Store Services between Florida's Turnpike Enterprise and Areas USA FLTP, LLC, dated April 3, 2009). Per the agreement, the Turnpike awarded a 30-year concession contract to Areas USA. The contract consolidates the operation of fuel, food and beverage, and other retail operations under a single concessionaire. Per the agreement, the Turnpike receives a monthly payment from the concessionaire of 5.75 percent of gross receipts, or a guaranteed monthly minimum concession fee (whichever is larger). According to the terms of the contract, this guaranteed minimum payment increased starting on July 1, 2014, by inflation. The contract is discussed in further detail in **Section 3.5**.

In December 2013, the Turnpike awarded a contract for Road Ranger sponsorship and toll booth advertising to Travelers Marketing, LLC. The initial contract period ended in February 2018 and was renewed for four additional years. Under the sponsorship agreement, Travelers Marketing, LLC pays the Turnpike 70 percent of the sponsorship fee received from State Farm for the period through 2015. This percentage escalates by two percent each year to a maximum of 84 percent in the final year of contract in 2022, with a minimum of \$3.2 million over the initial and extended contract period. Similarly, under the toll booth advertising agreement, Travelers Marketing LLC pays the Turnpike 65 percent of annual gross receipts each year. As reported by Turnpike management, this revenue stream is expected to decline due to

the reduction of toll booths as part of the All-Electronic Tolling conversion. The new contract for Road Ranger sponsorship is currently being procured.

As reported by Turnpike management, starting July 2006, a ten-year license agreement was signed between Florida Logos, Inc., and the Turnpike allowing Florida Logos to lease space along the Turnpike roadways to place and maintain specific signs and structures approved by the Turnpike. The contract was subsequently renewed between Florida Logos, Inc., and the Florida Department of Transportation (FDOT) for another five years which ends September 2026. The renewed contract provides for revenue generated from the flat fees collected per sign permit with no annual minimum guaranteed amounts. Also reported by Turnpike management, in September 2016, the Turnpike's previous Sponsor-A-Highway program was combined with the existing FDOT contract with Travelers Marketing, LLC. The license agreement for signs and structures expired in September 2017 and was extended for another four years through September 2021, when the new five-year contract was executed. In September 2020, a new five-year Sponsor-A-Highway contract was executed between FDOT and Travelers Marketing that provides for 73 percent of gross sponsorship program receipts to the Turnpike with no annual minimum guarantee.

Table 32 provides a summary of historical concession revenues for the past ten years, FY 2013 reflects the second full year of minimum contract payments as a result of construction activities at the service plazas. The FY 2013 revenue also reflects completion of some service plaza construction as well as \$585,000 in additional revenue due to delays beyond the initial construction contract schedule. The revenue decline in FY 2014 is attributed to a decrease in delay fees associated with completion of service plaza construction, and lower advertising revenue compared to the preceding year. The advertising revenue returned to previous FY 2013 levels in FY 2015, however, the Service Plaza revenue declined as no delay fines were assessed in FY 2015 as a result of plaza remodeling. Per Turnpike management, from FY 2016 through FY 2018, Service Plaza revenue increase reflects annual adjustment to contract payments tied to the Consumer Price Index. Additionally, per Turnpike management, the FY 2017 and FY 2018 Service Plaza revenue increases are attributed to noncompliance fines being assessed to the concessionaire as a result of delays in construction completion of the final service plaza, Fort Pierce. The Fort Pierce Service Plaza was completed in January 2018, ending the noncompliance fines. In March 2020, the Department waived one month of the concessionaire's required payments under the contract due to statewide travel restrictions as a result of the COVID-19 pandemic, resulting in a decline in concession revenue in FY 2020. Concession revenue increased in FY 2021 as a full year of required payments were received in addition to a noncompliance fine. FY 2022 concession revenue decreased compared to FY 2021, as there were no noncompliance fines issued during the year.

Table 32 Concession Revenue FY 2013-2022

Fiscal Year	Service Plaza Revenue (000)	Advertising Revenue (000)	Total Concession Revenue (000)
2013	\$6,585	\$930	\$7,515
2014	6,360	779	7,139
2015	6,090	960	7,050
2016	6,187	1,039	7,226
2017	7,074	1,383	8,457
2018	8,415	1,463	9,878
2019	7,476	1,446	8,922
2020	7,119	1,614	8,733
2021	8,159	1,663	9,822
2022	7,789	1,700	9,489

Source: Turnpike Finance Office.

2.3 Operations and Maintenance Expenses

Total operations and maintenance expense increased from \$1.1 million in 1957, when the Turnpike was a 109-mile road with three service plazas and a traffic volume of 3.2 million transactions per year, to approximately \$246 million in FY 2022 as a 511-mile system with 1.1 billion annual transactions. Further, the expense per toll transaction decreased from approximately 34 cents in 1957 to 22 cents in FY 2022. This decline is attributed to processing much larger traffic volumes and the added efficiencies of electronic toll collection.

Table 33 lists the operations and maintenance expenses from FY 2013 through FY 2022 provided by the Turnpike Finance office, along with the corresponding system traffic levels. Operating expenses include a manual toll collection contract for cash transactions, a transaction processing contract for non-cash transactions, and business development and marketing expenses. The operational cost savings from All-Electronic Tolling conversion on the Sawgrass and Veterans Expressways, lower maintenance contract cost and other operational efficiencies in FY 2014 were offset by the increase due to a change in methodology in how operations and maintenance expenses are recorded. Starting in FY 2014, toll administrative charges from video billing are recorded as operating revenues and no longer offset the operations and maintenance expenses resulting in higher overall cost. Since FY 2014, the increase in operations and maintenance expenses is primarily due to normal growth in toll transactions coupled with annual inflation.

Over the past ten years, with slight fluctuation, the expense per transaction has averaged about 25 cents. Recently, the expense per transaction has risen slightly as a result of the decline in transactions resulting from the COVID-19 pandemic. In addition, there was an increase in the general maintenance contracts and maintenance projects to increase the Turnpike's maintenance rating. The reduction of the expense per transaction in FY 2022 was mainly due to the removal of manual toll collection and the increase in transactions due in the change in the toll collection from the ramps to the mainlines as part to the AET conversion of the Mainline-SR 91 (MP 88 to MP 236).

Table 33
Operations and Maintenance Expenses
FY 2013-2022

Fiscal Year	Operations and Maintenance Expenses* (000)	Total Transactions (000)	Expense per Transaction
2013**	\$157,388	663,267	\$0.237
2014	165,838	690,584	0.240
2015	177,160	767,885	0.231
2016	192,458	833,847	0.231
2017	215,720	872,854	0.247
2018	233,020	905,530	0.257
2019	238,344	931,730	0.256
2020	242,882	860,569	0.282
2021	252,491	861,062	0.293
2022***	246,057	1,138,036	0.216

^{*} Operations and Maintenance Expenses include Business Development and Marketing expense.

Source: Turnpike Finance Office.

^{**} Toll administrative charges (in thousands) of \$6 were netted against Operations and Maintenance expenses for FY 2013. Beginning FY 2014, such amounts are reflected as operating revenues with no offset to the Operations and Maintenance expenses.

^{***} Unaudited

2.4 Net Revenue

Net revenues are summarized for the FY 2013-2022 period in **Table 34**. They represent the amount of toll revenues and concession revenues less operations and maintenance expenses.

Table 34
Revenue and Expense Summary
FY 2013-2022

		Revenues and Expenses (000)						
		Gross Revenue			Operations			
Fiscal Year	Tolls	Concessions	Toll Administrative Charges*	Total	and Maintenance Expenses**	Net Revenue		
2013	\$755,542	\$7,515	-	\$763,057	\$157,388	\$605,669		
2014	796,301	7,139	\$8,495	811,935	165,838	646,097		
2015	865,950	7,050	15,334	888,334	177,160	711,174		
2016	955,930	7,226	16,993	980,149	192,458	787,691		
2017	1,008,420	8,457	20,229	1,037,106	215,720	821,386		
2018	1,017,303	9,878	21,217	1,048,398	233,020	815,378		
2019	1,052,357	8,922	2,205	1,063,484	238,344	825,140		
2020	956,260	8,733	17,288	982,281	242,882	739,399		
2021	969,862	9,822	21,065	1,000,749	252,491	748,258		
2022***	1,098,312	9,489	28,266	1,136,067	246,057	890,010		

^{*} Prior to FY 2014, toll administrative charges were netted against Operations and Maintenance expenses. Beginning FY 2014, such amounts are reflected as operating revenues with no offset to the Operations and Maintenance expenses.

Source: Turnpike Finance Office.

The decrease in FY 2019 toll administrative charges reflects a temporary suspension of fees related to the delay in TOLL-BY-PLATE® invoice processing due to the transition to the new back office. While operating expenses have minimally fluctuated over the past ten years as explained previously, growing Turnpike traffic, the opening of expansion projects and the acquisition of the Beachline East Expressway, together with the previous toll indexing have resulted in a higher increase in net revenues from FY 2013 to FY 2022. The increase in toll administrative charges in FY 2022 was due to the AET conversion of the Mainline-SR 91 (MP 88 to MP 236).

3. PROJECTED TRAFFIC, REVENUE AND EXPENSES

The previous section of this report set forth the historical traffic, revenue, and expense data for the Turnpike. This section provides traffic, revenue, and expense forecasts through FY 2033.

3.1 Factors Affecting Turnpike System Traffic and Revenue

All information and data regarding Turnpike improvements, other roadways and competing modes of transportation, as well as population and employment rates, fuel prices, tourism, and other socioeconomic factors, both historical and projected, has been gathered by us from external sources, in consultation with, or at the direction of, Turnpike management and/or FDOT. Further, before developing projections of traffic, revenue and expenses, Turnpike management provided all historical traffic and revenue, historic and projected operations, and maintenance expenses, historical and projected contractual concession revenue amounts and requirements and future planned toll changes.

^{**} Operations and Maintenance include Business Development and Marketing expense.

^{***} Unaudited.

3.1.1 COVID-19 Impact

Starting in January 2020, COVID-19 was first introduced to the United States in Washington State and California. In the months that followed, cases increased dramatically across the United States and, consequently, federal, and state/local governments responded with differing levels of restrictions on citizen travel, as well as business and event closures. Starting in mid-March, the intensity of restrictions and closures accelerated in Florida, following the World Health Organization's declaration of COVID-19 as a pandemic and the release of President Trump's guidelines on March 16, 2020, urging people to avoid social gatherings of more than ten people and to restrict discretionary travel. Following government, business, and individual response to the pandemic, the Turnpike System experienced significant reductions to traffic volumes beginning in the third week of March, with the monthly decline in traffic peaking in April 2020 at just over 50 percent decline from the prior year.

On April 29, 2020, Governor Ron Desantis' Re-Open Florida Task Force published its "Safe. Smart. Step-by-Step. Plan for Florida's Recovery". This report and the subsequent direction from Governor Desantis laid the guiding principles for re-opening. As COVID-19 cases began to fall and opening began slowly, the Turnpike System experienced recovery in traffic volumes, ending the fiscal year with June 2020 traffic volumes down 18 percent from the FY 2019 levels. Overall, the impact to traffic in the last three and a half months of the fiscal year equated to a revenue impact of approximately \$121 million. System traffic began FY 2021, down 21 percent in June 2020 compared to the previous year. However, during the next seven months the ongoing impacts of the COVID-19 pandemic that began in mid-March 2020 continued at a diminishing rate. During the Spring of 2021, COVID-19 vaccines were rolled out in Florida, with vaccines available to all adult Floridians by April 2021. In addition, starting in March 2021, a notable percentage increase in system traffic growth occurred when comparing against the most severely COVID-19 impacted months of the previous year. The resulting net impact was that FY 2021 traffic remained virtually unchanged compared to the previous year. The recovery from the COVID-19 pandemic continued in FY 2022, with traffic growth reflecting improvements in both tourism and commuter travel.

In developing the forecast for FY 2023-2033, the ongoing statewide recovery from the COVID-19 pandemic, the most recent trends regarding commuter and visitor travel, and the recent opening of the Suncoast Parkway extension from US 98 to SR 44 were considered. FY 2022 actual revenues on many facilities exceeded the pre-pandemic FY 2019 actuals, except for the Sawgrass Expressway, Seminole Expressway and the tourist-heavy Southern Connector Extension and Beachline East Expressway. Among these facilities, the Southern Connector Extension and the Beachline East Expressway revenues are forecasted to return to FY 2019 actuals in FY 2023, while the Sawgrass Expressway and the Seminole Expressway revenues are projected to exceed FY 2019 actuals in FY 2024 and FY 2025, respectively. By the end of the 10-year forecast period (see **Table 57**), annual toll revenues are projected to exceed \$1.4 billion.

3.1.2 Recessionary Impacts

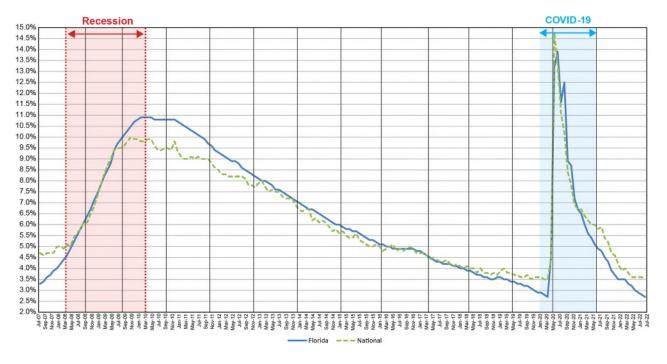
Historically, three calendar year recession periods were highlighted by the Business Cycle Dating Committee of the National Bureau of Economic Research: 1974-1977, 1990-1991, and 2001. For the most part, all of these recessions had a mild impact on the Turnpike System. As such, Turnpike revenues dropped during these periods but rebounded strongly to prior levels afterwards.

However, the 2007 recession was different. The recession officially started in December 2007 and ended in June 2009, a period of 18 months. It was described by the Federal Reserve History as the worst national recession since the Great Depression. This national recession, brought on by the "housing bubble" and the accompanying credit crisis, resulted in dramatic declines in employment and State GDP. Population growth slowed. Many homes in urban areas were sold with subprime mortgages. Housing starts declined causing a drop in construction employment. Furthermore, the Florida housing market suffered from rapidly rising catastrophe insurance rates and property taxes.

Since the 2007 recession, the Florida Demographic Estimating Conference (FDEC) states that Florida's population has been increasing at a diminishing rate. That being said, the state's growth continues. In fact, despite the impacts of the COVID-19 pandemic, Florida's population grew by 329 thousand people in 2020. The newest projections from the FDEC in July 2022 estimate that Florida will continue to grow by over 800 people per day through 2027. The forecast projects steady growth for the state through 2030. See **Section 3.1.3** for the mid-level forecasts for the 20-county Turnpike service area and for the entire state.

Figure 1 displays the rise in the unemployment rate in Florida along with the national rate since the beginning of FY 2008 (source: U.S. Department of Labor, Bureau of Labor Statistics). Florida, which previously had the lowest unemployment rate in the nation, peaked at 11.2 percent in November 2009 through March 2010. For FY 2009 through the first half of FY 2013, Florida exceeded the national rate. However, Florida's unemployment steadily declined below or similar to the national rate starting the second half of FY 2013. At 2.7 percent in February 2020, Florida's unemployment was down 0.6 percent from June 2019, lower than the national average of 3.5 percent. However, due to the COVID-19 pandemic, unemployment rose dramatically in Florida and across the nation. Subsequently, the unemployment rate has been falling notably as Florida continued to re-open. During the COVID-19 pandemic, the unemployment rate for Florida peaked at 13.9 percent in May 2020, but has since improved to 2.7 percent in July 2022, which compares to the national unemployment rate of 3.5 percent.

Figure 1 Unemployment Rate



3.1.3 Socioeconomic Indicators

Florida is one of the most populous states in the country. Since the opening of the Turnpike in 1957, the State's population has increased from approximately 4 million to over 21.5 million as reported in the 2020 Census, and is projected by the University of Florida, Bureau of Economic and Business Research (BEBR) to exceed 24 million by 2030. As the data in **Table 35** indicates, Florida's population in the 2020 Census increased 121 percent since 1980 and 66 percent since 1990. In fact, Florida is now ranked the third most populous state in the nation behind California and Texas. Future increases in Turnpike traffic will be dependent on the growth of population, licensed drivers and motor vehicle ownership, number of households, employment, prevailing interest rates, tourism, and other economic development efforts (both foreign and domestic).

Table 35 Florida Population, 1950-2020

Year	Florida Population (000)	Average Annual Growth*	State Rank
1950	2,771	-	20 th
1960	4,952	6.0%	10^{th}
1970	6,791	3.2	9 th
1980	9,747	3.7	$7^{\rm th}$
1990	12,938	2.9	4 th
2000	15,982	2.1	4 th
2010	18,801	1.6	4 th
2020	21,538	1.4	$3^{\rm rd}$

^{*} Computed over the 10-year period since the last census.

Source: U.S. Bureau of the Census and University of Florida, Bureau of Economic and Business

The Turnpike System serves 20 of Florida's 67 counties and, through the connecting interstate highways, the Turnpike provides service to most of the heavily populated areas of the state. The population of the 20-county area listed in **Table 36** represents nearly 68 percent of the state's total population.

Table 36 Turnpike Service Area Population by County 1980-2021

				Populati	ion (000)			Average
County	Turnpike Mainline Interchanges And Facilities	1980	1990	2000	2010	2020	2021	Annual Growth ('80-'21)
Miami-Dade	3X, 2X SR 821 (0 through 35)	1,626	1,937	2,253	2,496	2,702	2,732	1.3%
Broward	49, 53, 54, 58, 62, 66, 67, 69, 71 SR 821 (39, 43, 47), Sawgrass Expressway	1,018	1,255	1,623	1,748	1,944	1,955	1.6
Palm Beach	75, 81, 86, 93, 97, 99, 107,109, 116	577	864	1,131	1,320	1,492	1,502	2.4
Martin	133	64	101	127	146	158	159	2.2
St. Lucie	138, 142, 152	87	150	193	278	329	340	3.4
Osceola	193, 240, 242, 244, 249 S. Conn. Ext., Western Beltway – Part C	49	108	172	269	389	406	5.3
Orange	251, 254, 255, 259, 265, 267, 272 Beachline West & East, S. Conn. Ext., Western Beltway – Part C	471	677	896	1,146	1,430	1,458	2.8
Lake	278, 285, 289, 296	105	152	211	297	384	400	3.3
Sumter	304, 309	24	32	53	93	130	135	4.3
Seminole	Seminole Expressway	180	288	365	423	471	478	2.4
Polk	Polk Parkway	322	405	484	602	725	748	2.1
Hillsborough	Veterans Expressway, Suncoast Parkway, I-4 Connector	647	834	999	1,229	1,460	1,490	2.1
Pasco	Suncoast Parkway	194	281	345	465	562	576	2.7
Hernando	Suncoast Parkway	45	101	131	173	195	197	3.7
Citrus	Suncoast Parkway	55	94	118	141	154	156	2.6
Okeechobee	Ticket System	20	30	36	40	40	39	1.6
Indian River	Ticket System	60	90	113	138	160	162	2.5
Brevard	Beachline East	273	399	476	543	607	617	2.0
Clay	First Coast Expressway	67	106	141	191	218	221	3.0
Duval	First Coast Expressway	571	673	779	866	996	1,017	1.4
Turnpike Service Area		6,455	8,577	10,646	12,604	14,546	14,788	2.0
Total State (67 Counties)		9,747	12,938	15,982	18,801	21,538	21,899	2.0
Percent (20 of 67 Counties)		66.2%	66.3%	66.6%	67.0%	67.5%	67.5%	

Source: U.S. Bureau of the Census and University of Florida, Bureau of Economic and Business Research.

Table 37 depicts the mid-level forecasts for the 20-county Turnpike service area and for the entire state. These forecasts were prepared by the University of Florida, Bureau of Economic and Business Research.

Table 37
State and County Population
1990-2030 Forecast

		ervice Area unties)	Total State (67 Counties)		
Year	Population (000)	Average Annual Growth*	Population (000)	Average Annual Growth*	20 of 67 Counties (Percent)
1990 Census	8,557	_	12,938	_	66.3
2000 Census	10,646	2.2%	15,982	2.1%	66.6
2010 Census	12,604	2.0	18,801	1.9	67.0
2020 Census	14,546	1.8	21,538	1.7	67.5
2025 Forecast	15,660	1.7	23,164	1.7	67.6
2030 Forecast	16,570	1.7	24,471	1.6	67.7

^{*} Growth is compounded annually based on the 1990 Census data.

Source: U.S. Bureau of the Census and University of Florida, Bureau of Economic and Business Research (BEBR). Forecast: BEBR Bulletin 192. February 2022.

As a result of the population growth, the number of households in the state increased from about 7.0 million in 2010 to 7.9 million in 2020. Among the most populous states, Florida ranks near the top with respect to home ownership rates, and third in the number of housing units and the number of households. **Table 38** shows Florida's ranking based on the most recent home ownership rates among the five most populous states.

Table 38
Comparison of Home Ownership, Housing Units and Households Among Five Most Populous States

	Home Ownership Rates* (Percent)	Total Housing Units (Millions)	Total Households (Millions)
Pennsylvania	69.0	5.7	5.1
Florida	66.2	9.6	7.9
Texas	62.2	11.1	9.9
California	55.3	14.2	13.1
New York	54.1	8.4	7.4

^{*} Percent of occupied housing units that are owner-occupied.

Source: U.S. Census Bureau, American Community Survey 2020.

A comparison of the four major indices with the growth in Turnpike traffic for the historical 1980-2021 period is shown in **Table 39**, indicating that Turnpike traffic has been increasing at a rate far exceeding the other indices.

Table 39 Comparison of Growth Indices 1980-2021

Number (000)							Average
Index	1980	1990	2000	2010	2020	2021	Annual Growth ('80-'21)
State Population	9,747	12,938	15,982	18,801	21,538	21,899	2.0%
Fuel Consumption (Highway Use)	5,246,579	7,031,708	8,906,286	9,611,976	10,255,101	11,097,391	1.8
Employment	4,026	6,061	7,569	8,141	9,328	9,835	2.2
Number of Tourists	20,046	40,970	72,800	82,300	79,338	122,023	4.5
Turnpike Traffic (Transactions)	55,463	121,378	379,132	639,426	860,569	861,062	6.9

Sources: U.S. Bureau of the Census, University of Florida Bureau of Economic and Business Research, Florida Commission on Tourism, VISIT FLORIDA®, Florida Department of Transportation and Florida Research and Economic Database.

3.1.4 Fuel Prices

\$1.50

Jan

Feb

Per the Florida Department of Transportation, from FY 2009 through FY 2013, total highway fuel consumption in Florida was relatively flat. This reflected the impact of the economic recession coupled with the increasing use of more fuel-efficient vehicles. From 2014 to 2019, diesel and gasoline consumption on Florida highways increased on average 4.5 percent and 2.4 percent, respectively, on an average annual basis.

Additionally, consistent with the falling world crude oil prices, Florida's average gas price began to decline starting in May 2014 and continued until March 2016 (source: U.S. Energy Information Administration). The average gas prices began to increase again until the COVID-19 pandemic in 2020, after which declined.

Figure 2 displays the average gas price (all grades) in Florida during the general recovery period from the COVID-19 pandemic throughout 2021, and further through September 2022. During this span, gas prices maintained moderate increases between January 2021 and the first week of March 2022, reaching \$3.56. Beginning in the second week of March 2022 through June 2022, gas prices grew at an accelerated rate, peaking at \$4.94. After this accelerated growth, gas prices decreased through September 2022, returning to \$3.53 per gallon, comparable to March 2022 prices prior to the summer 2022 spike. Based on overall historical trends, the moderate price of gas is not expected to impact Turnpike traffic.

\$5.50 \$4.50 \$4.00 \$3.50 \$2.50 \$2.00

Jul

Oct

Nov

Figure 2
Weekly Florida Gas Prices (Average of All Grades)

May

Apr

Dec

Jun

3.1.5 Turnpike Improvements

In addition to the construction of expansion projects, the Turnpike has made improvements along the entire system. Recent conversions to AET have occurred on the Turnpike Mainline-SR 91 (MP 88 – MP 236) in November 2021 and the Polk Parkway in the first half of FY 2023. Furthermore, as previously indicated in **Table 10**, since 1990, 21 additional interchanges have opened to make the Turnpike more accessible to its customers. This increased accessibility has translated into additional revenue to the Turnpike System. As reported in Turnpike's most recent Annual Comprehensive Financial Report, the Conditions Ratings for the System's Infrastructure significantly exceeds the benchmark for the performance measure and reflects that Turnpike is maintaining the system to the high standards established by the FDOT, allowing for future expansion and capacity improvements commensurate with increases in population, tourism, and economic development.

Turnpike management has informed us that additional improvements are scheduled to be completed during the upcoming year and through the subsequent five-year Work Program cycle. Further, new interchanges are expected to open to traffic at Braddock Road on the Polk Parkway in FY 2025, NW 170th Street on the Turnpike Mainline-SR 821 in FY 2027, and Sand Lake Road on the Turnpike Mainline-SR 91 in FY 2027. Interchange improvements consist of the following interchange modifications: N.W. 57th Avenue and Golden Glades in Miami-Dade County; Sunrise Boulevard and Sample Road in Broward County; PGA Boulevard and Glades Road in Palm Beach County; new ramps at Leesburg South in Lake County, and Orlando-South in Orange County. Beyond the five-year Work Program, a new interchange planned at Nolte Road on the Turnpike Mainline-SR 91 is expected to open to traffic in FY 2029, new ramps are being added to the Jog Road interchange on the Turnpike Mainline-SR 91 in FY 2030, a new interchange planned at 8th Street on the Sawgrass Expressway is expected to open to traffic in FY 2031, a new interchange planned at Taft Vineland Road on the Turnpike Mainline-SR 91 is expected to open to traffic in FY 2031, and new ramps are being added to the Kissimmee / St. Cloud South interchange on the Turnpike Mainline-SR 91 expected to open in FY 2031.

In addition to these improvements, the Turnpike offers its customers non-stop travel at the toll plazas through the use of SunPass®. Customers who subscribe to SunPass® receive a transponder that allows tolls to be automatically deducted from their respective prepaid accounts. During FY 2022, there were over nine million SunPass® customer accounts. SunPass® provides customers with reduced travel time and added convenience. During FY 2022, SunPass® participation on the Turnpike System ranged from 66 percent on the First Coast Expressway to a high of 81 percent on the Seminole Expressway as shown in **Table 40**. Overall SunPass® participation on the Turnpike System was 75.1 percent.

Table 40 Florida's Turnpike System FY 2022 SunPass® Participation

Component	Average Participation*
Turnpike Mainline–SR 821	72.0%
Turnpike Mainline–SR 91 (MP 0X – MP 88)	71.4
Turnpike Mainline–SR 91 (MP 88 – MP 236)	78.6
Turnpike Mainline–SR 91 (MP 236 – MP 309)	76.7
Beachline West Expressway	78.2
Mainline	74.6
Sawgrass Expressway	78.0
Seminole Expressway	81.3
Veterans Expressway	75.9
Southern Connector Extension	78.5
Polk Parkway	77.0
Suncoast Parkway	75.0
Daniel Webster Western Beltway, Part C	76.3
I-4 Connector	71.8
Beachline East Expressway	75.2
First Coast Expressway	66.3
Expansion Projects	75.9
Turnpike System	75.1

^{*} Unaudited.

Participation is expected to grow because of this effort, as well as future conversions to AET and the expansion of interoperability. On May 28, 2021, Turnpike management announced that the Turnpike and FDOT toll facilities were E-ZPass interoperability statewide. E-ZPass transponders are now accepted on all Department roadways. In addition, the new SunPass® Pro transponder was released that same day, allowing SunPass customers the ability to travel on all E-ZPass accepted roadways in 19 states.

In order to provide added convenience to SunPass® customers who have not chosen to automatically replenish a low account balance, the Turnpike offers cash replenishments through kiosks at retail locations statewide. Also, the Turnpike is the first toll agency in the nation to offer SunPass® reload cards to replenish prepaid accounts at retail locations for customers without access to banking. In addition, the Turnpike has signed agreements with private companies to oversee a program that uses license plate information to collect tolls electronically from rental car customers who choose to participate in the program. Significant additional SunPass® improvements are scheduled in the Work Program to facilitate further enhancements. An integral part of this effort is the upgrade of all toll plazas with state-of-the-art tolling equipment and the conversion of existing plazas to AET. AET eliminates cash toll booths and allows customers to pay tolls electronically while traveling at highway speeds. As reported by the International Bridge Tunnel and Turnpike Association (IBTTA), electronic tolling at highway speeds increases throughput, shortens travel times, enhances safety, and reduces pollution. Currently, all Turnpike toll lanes accept SunPass®. **Table 41** illustrates the current number of SunPass lanes.

Table 41 Florida's Turnpike System Number of SunPass® Lanes

Turnpike Segment	SunPass®- Only Lanes	Mixed- Use Lanes	Total SunPass® Lanes
Turnpike Mainline – SR 821*	85	0	85
Turnpike Mainline – SR 91 (MP 0X – MP 309)*	162	0	162
Beachline West Expressway	8	6	14
Sawgrass Expressway*	36	0	36
Seminole Expressway	17	17	34
Veterans Expressway*	35	0	35
Southern Connector Extension	6	8	14
Polk Parkway	31	27	58
Suncoast Parkway*	28	0	28
Daniel Webster Western Beltway, Part C	12	10	22
I-4 Connector*	12	0	12
Beachline East Expressway	0	2	2
First Coast Expressway*	24	0	24
Total Turnpike	456	70	526

^{*} These facilities only accept SunPass® and TOLL-BY-PLATE®.

3.1.6 Other Transportation Improvements

Other transportation improvements in the State have affected or will affect Turnpike traffic to varying degrees. For example, the completion of Interstate 95 (I-95) in Palm Beach, Martin, and St. Lucie counties in 1988 reduced Mainline usage in 1989 to a level below that which would otherwise have occurred on the Turnpike, but that was a one-time occurrence. Since then, I-95 has been periodically widened and improved to help ease congestion. Those I-95 widening projects have generally progressed from south to north, in Miami-Dade, Broward, and Palm Beach counties. Nevertheless, the I-95 corridor still remains generally congested, particularly during peak traffic periods, making the Turnpike an attractive alternate route.

In an effort to improve mobility in the southern part of the I-95 corridor without using additional right-of-way, FDOT and local transit partners converted 21 miles of I-95 high occupancy vehicle (HOV) lanes into "express lanes" between downtown Miami in Miami-Dade County and Fort Lauderdale in Broward County. The express lanes accommodate HOVs and bus rapid transit free of charge, but are also available to toll-paying non-HOVs. Tolls in these lanes are collected electronically using SunPass® and are variably priced based on congestion levels. Additionally, another phase is being added on I-95 from Stirling Road in Broward County to Linton Boulevard in Palm Beach County which includes new dual express lanes in segments. Construction started on the first segment from Broward Boulevard to SW 10th Street in Broward County in mid-2016. Future expansion north of SW 10th Street is currently under development and includes completion of the dual express lanes in each direction for the full length of the 95 Express. Additionally, a direct connection between northbound and southbound 95 Express and I-595 express/general use lanes, to and from the west, is proposed as part of this phase. Tolls will be collected electronically using SunPass® and will be variably priced based on congestion levels. While this project has notably improved average travel speeds within the I-95 corridor, Turnpike traffic data shows that it has not negatively impacted traffic on the Turnpike.

As reported by FDOT, another expansion project by FDOT District 4 is the 10-mile I-595 corridor that includes the addition of three tolled reversible express lanes, interchange improvements, auxiliary lanes, improvements to the I-595 connection with the Turnpike, and the implementation of Bus Rapid Transit (BRT) within the I-595 corridor, which opened to traffic in March 2014. District 4 also opened on March 24, 2018, four tolled express lanes on I-75 in western Broward County and northwest Miami-Dade County (between I-595 and south of Miami Gardens Drive). A separate project (opened September 2019), in conjunction with District 6, extended these I-75 express lanes further south to, and along, SR 826 (Palmetto

Expressway). In total, 28 miles of express lanes now run along I-75 and SR 826. In May 2019, FDOT District 2 opened new express lanes on I-295 in the Jacksonville area from the Buckman Bridge to I-95. In addition, FDOT District 5 has recently widened I-95 in Brevard and Volusia counties. However, based on our traffic analyses, these expansions and improvements are not anticipated to have a significant impact on Turnpike traffic.

FDOT conducted another key infrastructure project in the Central Florida area that provided a major improvement to I-4. Termed the I-4 Ultimate, this 21-mile project added two new express lanes in each direction in the center of I-4 from west of Kirkman Road to east of SR 434 in Seminole County, as well as direct connections to and from the south on the Turnpike to the I-4 express lanes to and from the east. Tolls are collected electronically using SunPass® and are variably priced based on congestion levels. The I-4 Ultimate express lanes opened to the public in February 2022. While this project eases congestion on I-4, it is not expected to adversely impact Turnpike facilities.

As previously mentioned in **Section 1.2**, the passenger rail systems in Central and South Florida, along with future air travel in Florida will not have a significant adverse effect on Turnpike traffic. Based on our historical analyses of Turnpike traffic, the air travel network in Florida is already well-established and, therefore, no further competition is anticipated.

3.1.7 Historical and Planned Toll Changes

Since the opening of Florida's Turnpike in 1957, Turnpike tolls were increased in 1979, in 1989 (through a three-stage toll increase that was completed in 1995), 2004 and 2012 with toll rate indexing in 2013, 2014, 2015 and 2017. During this period, traffic has continued to increase in parallel with Florida's increase in population, employment, commerce, and tourism. The impact of the toll adjustments has been minimal, due partly to the long-term mitigating effect of inflation.

Table 42 illustrates this impact, showing the Golden Glades (MP 0X)-Fort Pierce (MP 152) two-axle vehicle tolls in 1957, those implemented in 1979, the tolls implemented under the staged toll increase program initiated in 1989, and toll indexing up to the recent index in October 2017. Also shown, are the Consumer Price Indices (CPIs) for the United States and the corresponding tolls factored by the CPI to place them all on a uniform basis for comparative purposes.

Table 42
Illustrative Tolls vs. Consumer Price Index

Year	Golden Glades- Fort Pierce Toll	CPI 1984 = 100	Toll In 2021 Dollars				
1957	\$2.40	28.1	\$23.15				
1979	2.65	72.6	9.89				
1984	2.65	100.0	7.18				
1989	4.10	124.0	8.96				
1991	5.00	136.2	9.95				
1993	5.90	144.5	11.07				
1995	5.90	152.4	10.49				
2004	5.90 (S), 7.70 (C)*	188.9	8.46 (S), 11.05 (C)*				
2021	7.60 (S), 10.08 (TBP)*	271.0	7.60 (S), 10.08 (TBP)*				

 $^{^*}$ (S) SunPass $^{\tiny{\circledR}}$ toll, (C) Cash toll, and (TBP) TOLL-BY-PLATE $^{\tiny{\circledR}}$ toll.

Source: U.S. Bureau of Labor Statistics. CPI Base Year is 1984.

Although they resulted in additional revenue, the toll increases were quite modest when compared to the rate of inflation. In fact, if the original \$2.40 toll for a passenger car trip along the initial 110-mile section of the Turnpike had been increased at the same rate as the CPI, the toll today would be \$23.15,

compared to the current toll of \$7.60 for SunPass® or 10.08 for TOLL-BY-PLATE® customers (e.g., 1957 toll in 2021 dollars = 2021 CPI/1957 CPI x 1957 toll).

Pursuant to legislative requirement, on June 24, 2012, cash tolls were indexed using the percentage change between CPI for the most recent five-year period, which is 11.7 percent. The cash rate was then adjusted up to the next higher quarter for collection efficiency. The SunPass® toll rates were set a quarter less than the adjusted cash toll rates, while the TOLL-BY-PLATE® toll rates were increased to be equal to the adjusted cash toll rates. On July 1, 2013, the SunPass® and TOLL-BY-PLATE® toll rates were adjusted based on year-over-year actual change in CPI of 2.1 percent and rounded to the nearest penny. Similarly, on July 1, 2014, the SunPass® and TOLL-BY-PLATE® toll rates were also indexed based on year-over-year CPI of 1.5 percent and rounded to the nearest penny. Further, on July 1, 2015, the SunPass[®] and TOLL-BY-PLATE® toll rates were indexed based on year-over-year CPI of 1.6 percent. Because CPI for calendar year 2015 of 0.1 percent did not at least prompt a minimum \$0.01 increase in the two-axle toll rate, toll rates for SunPass[®] and TOLL-BY-PLATE[®] were not adjusted on July 1, 2016, by Turnpike management. The cash toll rates are adjusted every five years. Accordingly, in FY 2018, the cash rates were adjusted by the change in CPI of 6.6 percent over the previous 5 years and adjusted to the next higher quarter. Additionally, the SunPass® and TOLL-BY-PLATE® toll rates were indexed based on year-over-year CPI of 1.3 percent and rounded to the nearest penny. For FY 2019 through FY 2021, Turnpike management held toll rates constant (i.e., no application of CPI) due to the new back-office implementation and the COVID-19 pandemic. Considering that the last toll rate indexing for all payment methods (SunPass, TOLL-BY-PLATE and cash) was implemented on October 29, 2017, the next indexing five years later would be on October 28, 2022. However, the 2022-2023 General Appropriations Act (HB 5003) deferred indexing until July 1, 2023. For FY 2024 and beyond, Turnpike management has informed us to hold toll rates constant with the prior year for conservative purposes.

3.1.8 Toll Elasticity

The effect of changes in tolls on traffic and toll revenue is referred to as elasticity. As used herein, the elasticity factor represents the relative decrease in traffic corresponding to a given increase in tolls. The higher the factor, which is a negative number, the more apt a facility is to lose traffic, which can be due to diversion to competing facilities, changes in travel modes and trip consolidation.

The effect of such elasticity on the various portions of the Turnpike System depends on the degree of competitiveness, in terms of parallel highways, their level of congestion, and the characteristics of the traffic stream (i.e., local drivers with knowledge of the alternative routes versus tourists with limited knowledge and time). As mentioned earlier, another factor that affects elasticity is the long-term impact of inflation on tolls. As previously shown, the present toll is a relative bargain when compared to the 1957 toll in 2021 dollars. Evidence of this effect was demonstrated during the system wide toll indexing of SunPass®, cash and TOLL-BY-PLATE® rates implemented on June 24, 2012. An overall system wide effective toll increase of 29 percent resulted in a minimal traffic decline of about four percent and an actual elasticity of -0.13, while the system wide toll revenue attributed to toll rate indexing was a 24 percent increase. Fewer customers diverted to alternative travel routes due to the high level of congestion experienced on the adjacent parallel highways.

Pursuant to the Legislative requirement, on July 1, 2013, 2014 and 2015, the toll rates were adjusted system wide by 2.1 percent, 1.5 percent and 1.6 percent, respectively, for SunPass® and TOLL-BY-PLATE® customers. Additionally, on October 29, 2017, the cash toll rates were adjusted by 6.6 percent and rounded to the next quarter, while the SunPass® and TOLL-BY-PLATE® rate were indexed by 1.3 percent. Similar to the June 24, 2012, increase, these relatively small increases in SunPass® and TOLL-BY-PLATE® tolls compared to the traffic in the preceding period leading up to the toll rate change did not divert the traffic from the system.

3.1.9 Travel Time Comparisons

The use of Florida's Turnpike System can save the motorist considerable time traveling between cities in southern and central Florida served by the Turnpike. The specific amount of time that is saved is based

on data obtained travel times on the Turnpike and on parallel routes during peak and non-peak seasons and during various parts of the day. Results of these travel-time comparisons are shown in **Table 43** for select interchange-to-interchange movements (measured on a vehicle-mile basis) on the Mainline between Golden Glades and Wildwood, and for seven expansion projects.

The principal alternative routes which connect cities served by the Turnpike are: (1) I-95 for trips within the area between Miami and Fort Pierce; (2) I-95 and the Beachline Expressway or SR 50 for trips between Fort Pierce and Orlando; (3) US 27 for the full-length trips between Miami and Wildwood; and (4) I-75 as an alternative to the Turnpike and SR 60 for trips between Miami and the Tampa Bay area. The most advantageous use of the Mainline is between Orlando and Wildwood, where motorists save over 10 minutes per dollar of toll. Of the seven expansion projects, the Beachline Expressway offers the greatest savings of over 9 minutes for each dollar of toll collected during trips between Orlando and Cocoa.

Table 43
Travel Time Comparisons

Cities Served		T 11 T	p	Trav	vel Time ((min.)	Psgr.	Min.
From/To	To/From	Turnpike Inter- Changes*	Principal Alternative Routes	Via Tnpk.	Via Alt.	Savings	Car Toll (ETC)	Saved Per \$1 Toll
Ft. Pierce	Wildwood/US 301	152-304	I-95, FL-60, US-27	147	210	63	\$10.18	6.2
Miami	Wildwood/US 301	0x-304	I-95, FL-60, US-27, FL-33	243	327	84	17.63	4.8
Miami	Ft. Lauderdale	0x-58	I-95	43	50	7	1.61	4.3
Miami	Orlando	0x-259	I-95, US-192, FL-60	214	257	43	14.69	2.9
Orlando/S.	Wildwood/US 301	254-304	I-4, US-27, FL-44	52	88	36	3.74	9.6
Orlando/I-4	Wildwood/US 301	259-304	FL-50, US-27	55	90	35	3.48	10.1
Orlando/429	Wildwood/US 301	267-304	FL-50, US-27	41	67	26	2.94	8.8
Orlando (UCF)	Sanford	Seminole Expwy	FL-46, SR-434	25	37	12	2.68	4.5
Tampa Airport	Lutz	Veterans Expy	FL-597, FL-580, Dale Mabry	20	36	16	1.87	8.6
Celebration	Orlando Airport	Southern Con. Ext.	I-4	25	52	27	3.28	8.2
Bartow	US 27 and I-4	Polk Parkway	I-4, CR-33A, US-98	21	38	17	2.14	7.9
Celebration	Winter Garden	Western Beltway	Winter Garden Vineland Road	34	43	9	2.5	3.6
Orlando	Cocoa	Beachline East	I-4, FL-50	47	81	34	3.6	9.4
Brooksville	Tampa Airport	Suncoast Parkway/ Veterans	I-75, I-275, FL-60, FL-50	46	60	14	4.23	3.3

^{*} Applies to the Mainline only. Not applicable for the expansion projects (bottom half of table).

3.2 Summary of Assumptions

The engineering estimates contained in this report for the existing Turnpike System and the expansion projects are based on the overall assumptions listed below. The first four assumptions were established at the direction of Turnpike management.

- 1. The Turnpike will continue to be well maintained and efficiently operated, with no major changes in the current level of Turnpike maintenance, preservation, and operation.
- 2. The Turnpike projects listed in the current year and the Five-Year Work Program will be constructed as scheduled.
- 3. An effective Violation Enforcement System (VES) will be in place to minimize the impact of toll evasion and violation rates will remain similar to the rates experienced today.
- 4. The Turnpike will continue to be well signed, including adequate trailblazers for the future expansion projects that will be posted to direct motorists.

- 5. The demographic trends provided to us by the University of Florida, Bureau of Economic and Business Research (BEBR), U.S. Census Bureau, Florida Demographic Estimating Conference, Visit Florida, and Florida Commission on Tourism, described herein will occur as forecast.
- 6. There will be no reinstatement of local and statewide travel and business restrictions due to the COVID-19 pandemic.
- 7. Motor fuel will remain in adequate supply during the forecast period, and the world crude oil prices will not increase to levels that materially impact ridership on Florida's Turnpike.
- 8. No radical change in travel modes, or significant improvements or addition to competing routes, which would drastically curtail motor vehicle use, is expected during the forecast period.
- 9. The SunPass® Savings program that began September 1, 2022, and any future extensions of the program will be reimbursable from a predetermined statewide funding source to the Turnpike Trust Fund and thus will not reduce gross revenue on the Turnpike System.
- 10. The FY 2023 through FY 2033 forecast does not include Turnpike System traffic and revenue impacts due to tropical systems affecting the State of Florida.

These assumptions, together with the historical trends described herein and the following forecasting methodology developed by AECOM were used to project the traffic and correlated revenues for the Turnpike System. These forecasts are based solely on the traffic and revenue engineering aspects of the Turnpike System. While these engineering projections are presented with numerical specificity, they are based on a number of estimates and assumptions which, though considered reasonable to us, are inherently subject to significant economic and competitive uncertainties and contingencies, many of which will be beyond our control and that of Florida's Turnpike.

As such, if for any reason, any of these conditions should change due to changes in the economy, competitive environment, or other factors listed above, AECOM's opinions or estimates will require amendment or further adjustments. The traffic and revenue forecast presented herein takes into account the results of our consideration of the information available to us as of the date hereof and the application of our experience and professional judgment to that information. It is not a guarantee of any future events or trends.

3.3 Forecasting Methodology

A variety of forecasting tools were employed in the projection of traffic and revenue for the Florida Turnpike System. The basic procedure used traffic simulation models developed by the various Metropolitan Planning Organizations (MPO) and FDOT, with the application of selected adjustment factors to add a measure of conservatism to the forecasts. Also used were traffic surveys and trend analyses developed by AECOM and Turnpike.

For the Mainline and Sawgrass Expressway, which have been operating for many years, the historical traffic trends provided by Turnpike management, together with growth ratios developed from the appropriate traffic models and the use of demographic forecasts from BEBR and other sources were employed. For the expansion projects, Seminole Expressway, Veterans Expressway, Southern Connector Extension, Polk Parkway, Suncoast Parkway, Western Beltway, Part C, I-4 Connector, Beachline East Expressway, and First Coast Expressway, the traffic model outputs were modified to reflect the actual results since the start of operation.

According to standard industry practice, models are the preferred tool for forecasting traffic in urban areas with complex highway networks, as contrasted with the traditional traffic survey/diversion techniques commonly used for intercity projects. These models simulate travel on a network of highways and streets through (1) the generation of trips in each area based on land use type and intensity, (2) the distribution of these trips based on established zonal attractions (e.g., home to work), (3) modal split for vehicular usage versus public transportation, and (4) the assignment of trips to the network based on minimum time paths. Tolls are reflected through the use of a toll impedance sub-model, which imposes equivalent time penalties based on a dollar value of time, as well as toll plaza delays, where applicable, for deceleration, the payment of toll and acceleration back to highway speed. The key to the model's reliability and confidence is its calibration and validation to actual traffic counts on an annual basis.

After the model is validated, it is used to forecast traffic based on the projected pace and patterns of land development, population, and employment in the specific region; the characteristics of the highway network, including capacity constraints; and the assumptions regarding tolls and planned toll increases.

Again, the simulation models used in the traffic forecasting process typically are produced by the combined efforts of the respective Metropolitan Planning Organization (MPO) and FDOT. Then, for the application of the models in forecasting Turnpike traffic, independent forecasts of population and other demographic indices are developed, and the models are modified to account for tolls. The models available for use in the forecasting process are identified by county in **Table 44**.

Table 44
Travel Demand Models
Used for Forecasting Turnpike Traffic

Travel Demand Model	Source	Counties Covered	Region
District One Regional Planning Model (D1RPM_v1)	FDOT District 1	Lee, Collier, Polk, Sarasota, Manatee, Charlotte, DeSoto, Glades, Hardee, Hendry, Highlands, Okeechobee	Southwest
Turnpike Central Florida Model (TCFM)	Florida Turnpike	Orange, Seminole, Osceola, Lake, Polk, Marion, Sumter, Flagler, Volusia, Brevard	Central
Northeast Regional Planning Model: Activity Based (NERPM-AB)	FDOT District 2 & North Florida TPO	Clay, Duval, Nassau, St. Johns, Baker, Putnam	Northeast
Northeast Regional Planning Model (NERPM4.2)	FDOT District 2 & North Florida TPO	Clay, Duval, Nassau, St. Johns, Baker, Putnam	Northeast
Gainesville Urban Area Model	Gainesville MPO	Alachua	Northeast
Treasure Coast Regional Planning Model (TCRPMv4.0) Activity Based	FDOT District 4	Martin, St. Lucie, Indian River	Southeast
Southeast Florida Regional Planning Model (SERPM 7.062) Activity Based Version	FDOT District 4, Miami-Dade County MPO, Broward County MPO, Palm Beach County MPO	Palm Beach, Broward, Miami-Dade	Southeast
Southeast Florida Regional Planning Model (SERPM 6.54)	FDOT District 4, Miami-Dade County MPO, Broward County MPO, Palm Beach County MPO	Palm Beach, Broward, Miami-Dade	Southeast
Central Florida Regional Planning Model (CFRPMv6)	FDOT District 5	Orange, Seminole, Osceola, Lake, Polk, Marion, Sumter, Flagler, Volusia, Brevard	Central
Tampa Bay Regional Planning Model (TBRPMv8.2)	Tampa Bay Regional Transportation Analysis (TBRTA)	Pinellas, Hillsborough, Pasco, Hernando, and Citrus	Central West
Turnpike State Model Next Gen (TSM Next Gen)	Florida Turnpike	Statewide	Statewide
Express Lanes Time of Day Model (ELToD v4)	Florida Turnpike	Statewide	Statewide

3.4 Traffic and Toll Revenue Forecasts

The traffic and revenue forecasts for the Turnpike System were developed on the basis of the historical results for the existing system, the various factors described in **Section 3.1**, the assumptions in **Section 3.2**, and the forecasting methodology set forth in **Section 3.3**.

The forecasts also considered an analysis of regional economic trends and conditions generated by the Federal Reserve Bank of Atlanta, and assessments provided by the Florida Legislature Office of Economic and Demographic Research. According to these sources, the economic outlook for the State includes the continued recovery from the COVID-19 pandemic with steady population and tourism growth.

With these factors in mind, the forecast was prepared based on actual revenues in FY 2022 as well as other major events, including the future conversion to AET. For FY 2023 and beyond, all toll rates are held constant with the prior year. Also, the forecast includes revenue from the additional lanes on the Turnpike, the new 13-mile extension of Suncoast Parkway and eight new and modified interchanges: Sand Lake Road, Nolte Road, NW 170th Street, Ridge Road, Braddock Road, Leesburg South, Jog Road, and NW 8th Street.

3.4.1 Mainline

The traffic and toll revenue forecasts for the Mainline (Florida City-Wildwood plus Beachline West Expressway) is summarized in **Table 45**, showing the projected annual traffic and average toll rates that result in the projected revenues.

Table 45
Mainline Traffic and Toll Revenue
FY 2023-2033 Forecast

	Traffic Tra	nsactions	Toll		
Fiscal Year	Volume (000)	Percent Change	Revenue (000)	Percent Change	Average Toll Rate
2023	834,854	13.8	\$774,898	3.1	\$0.928
2024	859,113	2.9	797,938	3.0	0.929
2025	882,246	2.7	819,713	2.7	0.929
2026	904,606	2.5	840,910	2.6	0.930
2027	926,595	2.4	865,474	2.9	0.934
2028	948,161	2.3	886,129	2.4	0.935
2029	969,337	2.2	907,124	2.4	0.936
2030	988,892	2.0	929,150	2.4	0.940
2031	1,006,754	1.8	947,424	2.0	0.941
2032	1,022,992	1.6	963,491	1.7	0.942
2033	1,038,450	1.5	978,606	1.6	0.942

During the 11-year forecast period through FY 2033, toll revenue on the Mainline is projected to reach nearly \$979 million, up from approximately \$751 million in FY 2022. The projections are higher than the toll revenue forecast included in the last issued Traffic and Earnings Report incorporating the improvement in Mainline traffic during the COVID-19 pandemic recovery and new capacity improvement projects. In FY 2027, the revenue increase includes the impact of Mainline-SR 821 widening, the Mainline-SR 91 widening between Minneola and Leesburg South, the new NW 170th Street interchange and the new Sand Lake Road interchange. The assumption of no toll rate indexing in future years is consistent with the last issued Traffic and Earnings Report.

3.4.2 Sawgrass Expressway

The forecasts for the Sawgrass Expressway are shown in **Table 46**, which shows projected annual traffic and average toll rates that result in projected toll revenues.

Table 46
Sawgrass Expressway Traffic and Toll Revenue
FY 2023-2033 Forecast

	Traffic Tra	nsactions	Toll		Average
Fiscal Year	Volume (000)	Percent Change	Revenue (000)	Percent Change	Toll Rate
2023	92,835	1.8	\$86,769	1.8	\$0.935
2024	95,063	2.4	88,852	2.4	0.935
2025	97,249	2.3	90,895	2.3	0.935
2026	99,388	2.2	92,895	2.2	0.935
2027	101,475	2.1	94,846	2.1	0.935
2028	103,505	2.0	96,743	2.0	0.935
2029	105,472	1.9	98,581	1.9	0.935
2030	107,370	1.8	100,355	1.8	0.935
2031	109,088	1.6	104,201	3.8	0.955
2032	110,724	1.5	105,806	1.5	0.956
2033	112,385	1.5	107,438	1.5	0.956

During the 11-year period FY 2023 through FY 2033, toll revenue on the Sawgrass Expressway is projected to exceed \$107 million, up from \$85 million in FY 2022. The projections are lower than the toll revenue forecast included in the last issued Traffic and Earnings Report due to the prolonged recovery from COVID-19 pandemic impacts to the full return of commuter trips on Sawgrass Expressway. Revenue increases in FY 2031 due in part to the Sawgrass Expressway widening projects between SW 8th Street and US 441. The assumption of no toll rate indexing in future years remains the same as the last issued Traffic and Earnings Report. Overall, revenues on the Sawgrass Expressway are projected to recover to FY 2019 levels in FY 2024.

3.4.3 Seminole Expressway

The forecast for the Seminole Expressway is shown in **Table 47**.

Table 47
Seminole Expressway Traffic and Toll Revenue
FY 2023-2033 Forecast

	Traffic Transactions		Toll		Average
Fiscal Year	Volume (000)	Percent Change	Revenue (000)	Percent Change	Toll Rate
2023	43,132	1.8	\$57,142	1.8	\$1.325
2024	44,210	2.5	58,571	2.5	1.325
2025	45,536	3.0	60,328	3.0	1.325
2026	46,857	2.9	62,078	2.9	1.325
2027	48,169	2.8	63,816	2.8	1.325
2028	49,470	2.7	65,539	2.7	1.325
2029	50,806	2.7	67,583	3.1	1.330
2030	52,127	2.6	69,334	2.6	1.330
2031	53,274	2.2	70,855	2.2	1.330
2032	54,233	1.8	72,125	1.8	1.330
2033	55,046	1.5	73,204	1.5	1.330

During the 11-year forecast period through FY 2033, toll revenue on the Seminole Expressway is projected to reach \$73 million, up from approximately \$56 million in FY 2022. Revenues in FY 2029 increase in part due to the Seminole Expressway widening between Aloma Avenue and SR 434. The projections are lower than the toll revenue forecast included in the last issued Traffic and Earnings Report due to the prolonged recovery from the COVID-19 pandemic to the full return of commuter trips on the Seminole Expressway. The assumption of no toll rate indexing in future years remains the same as the last issued Traffic and Earnings Report. Overall, revenues on Seminole Expressway are projected to recover to near FY 2019 levels in FY 2025.

3.4.4 Veterans Expressway

The forecast for the Veterans Expressway is shown in **Table 48**.

Table 48
Veterans Expressway Traffic and Toll Revenue
FY 2023-2033 Forecast

	Traffic Tra	nsactions	Toll		
Fiscal Year	Volume (000)	Percent Change	Revenue (000)	Percent Change	Average Toll Rate
2023	73,936	3.8	\$61,694	3.8	\$0.834
2024	76,302	3.2	63,668	3.2	0.834
2025	78,438	2.8	65,450	2.8	0.834
2026	80,556	2.7	67,218	2.7	0.834
2027	82,650	2.6	68,965	2.6	0.834
2028	84,716	2.5	70,689	2.5	0.834
2029	86,749	2.4	72,386	2.4	0.834
2030	88,657	2.2	73,978	2.2	0.834
2031	90,341	1.9	75,384	1.9	0.834
2032	91,696	1.5	76,515	1.5	0.834
2033	93,071	1.5	77,662	1.5	0.834

During the 11-year forecast period through FY 2033, toll revenue on the Veterans Expressway is projected to be nearly \$78 million, up from \$59 million in FY 2022. The projections are higher than the toll revenue forecast included in the last issued Traffic and Earnings Report due to the continued recovery from the COVID-19 pandemic and the impact of the extension of Suncoast Parkway. The assumption of no toll rate indexing in future years remains the same as the last issued Traffic and Earnings Report.

3.4.5 Southern Connector Extension

The traffic and toll revenue forecast for the Southern Connector Extension is shown in Table 49.

Table 49
Southern Connector Extension Traffic and Toll Revenue
FY 2023-2033 Forecast

	Traffic Tra	nsactions	Toll		
Fiscal Year	Volume (000)	Percent Change	Revenue (000)	Percent Change	Average Toll Rate
2023	19,217	3.6	\$15,427	3.6	\$0.803
2024	19,832	3.2	15,921	3.2	0.803
2025	20,387	2.8	16,367	2.8	0.803
2026	20,917	2.6	16,792	2.6	0.803
2027	21,440	2.5	17,212	2.5	0.803
2028	21,955	2.4	17,625	2.4	0.803
2029	22,416	2.1	17,995	2.1	0.803
2030	22,864	2.0	18,355	2.0	0.803
2031	23,253	1.7	18,667	1.7	0.803
2032	23,602	1.5	18,947	1.5	0.803
2033	23,956	1.5	19,231	1.5	0.803

During the 11-year forecast period through FY 2033, toll revenue on the Southern Connector Extension is projected to exceed \$19 million, up from nearly \$15 million in FY 2022. The projections are higher than the toll revenue forecast included in the last issued Traffic and Earnings Report due to the continued recovery from the COVID-19 pandemic, particularly on the tourism sector. The assumption of no toll rate indexing in future years remains the same as the last issued Traffic and Earnings Report. Overall, revenues on the Southern Connector Extension are projected to recover to FY 2019 levels in FY 2023.

3.4.6 Polk Parkway

The Polk Parkway forecast is shown in **Table 50**.

Table 50
Polk Parkway Traffic and Toll Revenue
FY 2023-2033 Forecast

	Traffic Transactions		Toll		
Fiscal Year	Volume (000)	Percent Change	Revenue (000)	Percent Change	Average Toll Rate
2023	43,093	4.0	\$41,294	0.1	\$0.958
2024	44,472	3.2	42,062	1.9	0.946
2025	45,717	2.8	43,272	2.9	0.947
2026	46,951	2.7	44,457	2.7	0.947
2027	48,172	2.6	45,631	2.6	0.947
2028	49,376	2.5	46,791	2.5	0.948
2029	50,512	2.3	47,883	2.3	0.948
2030	51,573	2.1	48,903	2.1	0.948
2031	52,450	1.7	49,750	1.7	0.949
2032	53,184	1.4	50,462	1.4	0.949
2033	53,929	1.4	51,183	1.4	0.949

During the 11-year forecast period through FY 2033, toll revenue on the Polk Parkway is projected to exceed \$51 million, up from approximately \$41 million in FY 2022. Flat gross revenue growth in FY 2023 is due to the AET conversion of Polk Parkway and the corresponding timing delay on toll collection from TOLL-BY-PLATE customers. These projections are from a gross revenue perspective and do not reflect the resulting cost savings and operational efficiencies of AET conversion. The projections are higher than the toll revenue forecast included in the last issued Traffic and Earnings Report due to the accelerated recovery of Polk Parkway traffic from the impacts of the COVID-19 pandemic due to commercial traffic from the many distribution centers on this corridor. In FY 2025, the revenue increase is due in part to the Polk Parkway widening between Old Dixie Highway and Pace Road and the opening of the new Braddock Road interchange. The assumption of no toll rate indexing in future years remains the same as the last issued Traffic and Earnings Report.

3.4.7 Suncoast Parkway

The traffic and toll revenue forecast for the Suncoast Parkway is shown in **Table 51**.

Table 51
Suncoast Parkway Traffic and Toll Revenue
FY 2023-2033 Forecast

	Traffic Transactions		Toll		
Fiscal Year	Volume (000)	Percent Change	Revenue (000)	Percent Change	Average Toll Rate
2023	52,892	20.5	\$40,510	16.5	\$0.766
2024	54,637	3.3	41,924	3.5	0.767
2025	56,276	3.0	43,182	3.0	0.767
2026	57,852	2.8	44,400	2.8	0.767
2027	59,472	2.8	46,924	5.7	0.789
2028	61,078	2.7	48,302	2.9	0.791
2029	62,666	2.6	49,551	2.6	0.791
2030	64,107	2.3	50,712	2.3	0.791
2031	65,389	2.0	51,727	2.0	0.791
2032	66,501	1.7	52,628	1.7	0.791
2033	67,498	1.5	53,409	1.5	0.791

During the 11-year period through FY 2033, toll revenue on the Suncoast Parkway is projected to exceed \$53 million, up from approximately \$35 million in FY 2022. The projections are higher than the toll revenue forecast included in the last issued Traffic and Earnings Report due to the traffic recovery on Suncoast Parkway from the COVID-19 pandemic, coupled with the recent openings of the Ridge Road interchange and the extension of Suncoast Parkway from US 98 to SR 44 and the associated positive impact on the existing Suncoast Parkway. A future extension of Suncoast Parkway between SR 44 and CR 486 is planned to open in FY 2027, resulting in an increase in revenue in that year. The assumption of no toll rate indexing in future years remains the same as the last issued Traffic and Earnings Report.

3.4.8 Daniel Webster Western Beltway, Part C

The traffic and revenue forecast for the Western Beltway, Part C is shown in **Table 52**. The toll revenue forecast presented is only for the 11-mile Turnpike portion that extends from I-4 in Osceola County to Seidel Road in Orange County.

Table 52
Daniel Webster Western Beltway, Part C Traffic and Toll Revenue
FY 2023-2033 Forecast

	Traffic Transactions		Toll		
Fiscal Year	Volume (000)	Percent Change	Revenue (000)	Percent Change	Average Toll Rate
2023	19,725	1.8	\$19,732	1.8	\$1.000
2024	20,060	1.7	20,067	1.7	1.000
2025	20,381	1.6	20,388	1.6	1.000
2026	20,707	1.6	20,715	1.6	1.000
2027	21,038	1.6	21,046	1.6	1.000
2028	21,375	1.6	21,383	1.6	1.000
2029	21,696	1.5	21,704	1.5	1.000
2030	22,000	1.4	22,007	1.4	1.000
2031	22,308	1.4	22,315	1.4	1.000
2032	22,620	1.4	22,628	1.4	1.000
2033	22,937	1.4	22,945	1.4	1.000

During the 11-year period through FY 2033, toll revenue on the Western Beltway, Part C is projected to increase from approximately \$19 million in FY 2022 to nearly \$23 million by FY 2033. The projections are higher than the toll revenue forecast included in the last issued Traffic and Earnings Report due to the continued recovery of tourism and commuter trips from the COVID-19 pandemic. The assumption of no toll rate indexing in future years remains the same as the last issued Traffic and Earnings Report.

3.4.9 I-4 Connector

The I-4 Connector recently opened to traffic in 2014. The traffic and toll revenue forecast for the I-4 Connector is shown in **Table 53**. Toll revenues are projected to grow from over \$14 million in the FY 2022 to nearly \$19 million in FY 2033. The projections are similar to the toll revenue forecast included in the last issued Traffic and Earnings Report. The assumption of no toll rate indexing in future years remains the same as the last issued Traffic and Earnings Report.

Table 53
I-4 Connector Traffic and Toll Revenue
FY 2023-2033 Forecast

	Traffic Transactions		Toll		
Fiscal Year	Volume (000)	Percent Change	Revenue (000)	Percent Change	Average Toll Rate
2023	22,034	3.2	\$14,994	3.2	\$0.680
2024	22,695	3.0	15,444	3.0	0.681
2025	23,328	2.8	15,876	2.8	0.681
2026	23,960	2.7	16,305	2.7	0.681
2027	24,583	2.6	16,729	2.6	0.681
2028	25,193	2.5	17,147	2.5	0.681
2029	25,793	2.4	17,558	2.4	0.681
2030	26,304	2.0	17,910	2.0	0.681
2031	26,720	1.6	18,196	1.6	0.681
2032	27,142	1.6	18,487	1.6	0.681
2033	27,571	1.6	18,783	1.6	0.681

3.4.10 Beachline East Expressway

On July 1, 2014, the Beachline East Expressway became the second expansion project to be acquired by the Turnpike. The toll revenue forecast for this facility is presented in **Table 54** and is for tolls collected by CFX at the Dallas Mainline on behalf of Turnpike and at the SR 520 ramps. During the 11-year forecast period through FY 2033, toll revenue on the Beachline East Expressway is projected to exceed \$8 million, up from over \$6 million in FY 2022. The projections are similar to the toll revenue forecast included in the last issued Traffic and Earnings Report. The assumption of no toll rate indexing in future years remains the same as the last issued Traffic and Earnings Report. Overall, revenues on the Beachline East Expressway are projected to recover to FY 2019 levels in FY 2023.

Table 54
Beachline East Expressway Traffic Transactions and Toll Revenue
FY 2023-2033 Forecast

	Traffic Transactions		Toll		
Fiscal Year	Volume (000)	Percent Change	Revenue (000)	Percent Change	Average Toll Rate
2023	23,721	8.8	\$6,876	8.8	\$0.290
2024	24,670	4.0	7,151	4.0	0.290
2025	25,410	3.0	7,366	3.0	0.290
2026	26,045	2.5	7,550	2.5	0.290
2027	26,566	2.0	7,701	2.0	0.290
2028	27,044	1.8	7,839	1.8	0.290
2029	27,477	1.6	7,965	1.6	0.290
2030	27,889	1.5	8,084	1.5	0.290
2031	28,252	1.3	8,190	1.3	0.290
2032	28,619	1.3	8,296	1.3	0.290
2033	28,991	1.3	8,404	1.3	0.290

3.4.11 First Coast Expressway

The First Coast Expressway in Duval and Clay Counties (Jacksonville area) is the most recent Turnpike expansion project to open. Tolling began on the facility in July 2019. This 15-mile, four-lane, divided, limited-access toll facility connects US 90 and Interstate 10 at a point approximately 5 miles west of the I-295 beltway around the Jacksonville area to Blanding Boulevard (SR 21). The traffic and toll revenue forecast for the First Coast Expressway is shown in **Table 55**.

Table 55
First Coast Expressway Traffic Transactions and Toll Revenue
FY 2023-2033 Forecast

	Traffic Tr	ansactions	Toll		
Fiscal Year	Volume (000)	Percent Change	Revenue (000)	Percent Change	Average Toll Rate
2023	34,359	3.2	\$15,519	3.2	\$0.452
2024	35,390	3.0	15,985	3.0	0.452
2025	36,381	2.8	16,432	2.8	0.452
2026	37,363	2.7	16,876	2.7	0.452
2027	38,334	2.6	17,315	2.6	0.452
2028	39,292	2.5	17,748	2.5	0.452
2029	40,235	2.4	18,174	2.4	0.452
2030	41,160	2.3	18,592	2.3	0.452
2031	41,942	1.9	18,945	1.9	0.452
2032	42,571	1.5	19,229	1.5	0.452
2033	43,210	1.5	19,517	1.5	0.452

During the 11-year forecast period through FY 2033, toll revenue on the First Coast Expressway is projected to exceed \$19 million, up from over \$15 million in FY 2022. The projections are higher than the toll revenue forecast included in the last issued Traffic and Earnings Report due to traffic recovery on First Coast Expressway from the COVID-19 pandemic and continued ramp-up in traffic. The assumption of no toll rate indexing in future years remains the same as the last issued Traffic and Earnings Report.

3.4.12 Total Traffic Transactions and Toll Revenue Forecasts

Total traffic transactions on the Turnpike during the 11-Year forecast period (FY 2023 - FY 2033) are summarized in the following **Table 56**. On November 8, 2021, in conjunction with the AET conversion of the Mainline-SR 91 (MP 88 to MP 236), toll collection on this facility was moved from the ramps to the mainline plazas. Prior to this change, one trip on this facility represented one toll transaction. After the change, the same trip may incur multiple transactions at more than one mainline plaza, contributing to a higher number of transactions at similar toll rates in effect prior to the change.

Table 56 Existing Turnpike System Traffic Transactions FY 2023-2033 Forecast

					Tra	ffic Trans	actions (0	00)				
Fiscal Year	Mainline	Sawgrass Expressway	Seminole Expressway	Veterans Expressway	Southern Conn. Ext.	Polk Parkway	Suncoast Parkway	Daniel Webster Western Beltway, Part C	I-4 Connector	Beachline East Expressway	First Coast Expressway	Total
2023	834,854	92,835	43,132	73,936	19,217	43,093	52,892	19,725	22,034	23,721	34,359	1,259,798
2024	859,113	95,063	44,210	76,302	19,832	44,472	54,637	20,060	22,695	24,670	35,390	1,296,444
2025	882,246	97,249	45,536	78,438	20,387	45,717	56,276	20,381	23,330	25,410	36,381	1,331,351
2026	904,606	99,388	46,857	80,556	20,917	46,951	57,852	20,707	23,960	26,045	37,363	1,365,202
2027	926,595	101,475	48,169	82,650	21,440	48,172	59,472	21,038	24,583	26,566	38,334	1,398,494
2028	948,161	103,505	49,470	84,716	21,955	49,376	61,078	21,375	25,198	27,044	39,292	1,431,170
2029	969,337	105,472	50,806	86,749	22,416	50,512	62,666	21,696	25,803	27,477	40,235	1,463,169
2030	988,892	107,370	52,127	88,657	22,864	51,573	64,170	22,000	26,319	27,889	41,160	1,493,021
2031	1,006,754	109,088	53,274	90,341	23,253	52,450	65,453	22,308	26,740	28,252	41,942	1,519,855
2032	1,022,992	110,724	54,233	91,696	23,602	53,184	66,566	22,620	27,168	28,619	42,571	1,543,975
2033	1,038,450	112,385	55,046	93,071	23,956	53,929	67,498	22,937	27,603	28,991	43,210	1,567,076

Total toll revenue on the Turnpike during the FY 2023-2033 forecast period is summarized in the following **Table 57**.

Table 57
Existing Turnpike System Toll Revenue
FY 2023-2033 Forecast

						Toll l	Revenue (000)				
Fiscal Year	Mainline	Sawgrass Expressway	Seminole Expressway	Veterans Expressway	Southern Conn. Ext.	Polk Parkway	Suncoast Parkway	Daniel Webster Western Beltway, Part C	I-4 Connector	Beachline East Expressway	First Coast Expressway	Total
2023	\$774,898	\$86,769	\$57,142	\$61,694	\$15,427	\$41,294	\$40,510	\$19,732	\$14,994	\$6,876	\$15,519	\$1,134,855
2024	797,938	88,852	58,571	63,668	15,921	42,062	41,924	20,067	15,444	7,151	15,985	1,167,583
2025	819,713	90,895	60,328	65,450	16,367	43,272	43,182	20,388	15,876	7,366	16,432	1,199,269
2026	840,910	92,895	62,078	67,218	16,792	44,457	44,400	20,715	16,305	7,550	16,876	1,230,196
2027	865,474	94,846	63,816	68,965	17,212	45,631	46,924	21,046	16,729	7,701	17,315	1,265,659
2028	886,129	96,743	65,539	70,689	17,625	46,791	48,302	21,383	17,147	7,839	17,748	1,295,935
2029	907,124	98,581	67,583	72,386	17,995	47,883	49,551	21,704	17,558	7,965	18,174	1,326,504
2030	929,150	100,355	69,334	73,978	18,355	48,903	50,712	22,007	17,910	8,084	18,592	1,357,380
2031	947,424	104,201	70,855	75,384	18,667	49,750	51,727	22,315	18,196	8,190	18,945	1,385,654
2032	963,491	105,806	72,125	76,515	18,947	50,462	52,628	22,628	18,487	8,296	19,229	1,408,614
2033	978,606	107,438	73,204	77,662	19,231	51,183	53,409	22,945	18,783	8,404	19,517	1,430,382

Total toll revenues are estimated to increase during the 11-year forecast period from \$1.1 billion in FY 2022 to over \$1.4 billion in FY 2033. As previously mentioned, the forecast includes no impact of annual toll rate indexing.

3.5 Concession Revenue Forecasts

Concession revenues include income from two primary sources, namely food service sales at service plaza eateries and advertisement on Turnpike facilities. Food sales also include ancillary items such as gift shops, vending and attraction ticket sales. As provided by Turnpike management, the concession contract and corresponding revenue share for Turnpike is based on a percentage of sales or a guaranteed monthly minimum concession fee (whichever is larger).

Advertisement revenue from a license agreement with Travelers Marketing, LLC is also incorporated in the forecast based on annual payment amounts stipulated in the contract and provided to us by Turnpike management. The tollbooth advertising revenue forecast has been decreased to account for Turnpike's schedule of future AET conversions. Additionally, the revenue stream from a license agreement with Florida Logos, Inc. for highway signage, and a renewed license agreement with Travelers Marketing, LLC for the Sponsor-A-Highway Program are also included in the forecast as directed by Turnpike management. Turnpike projected concession revenues are presented in **Table 58**. Concession revenue is expected to grow from \$9.5 million in FY 2022 to over \$11.8 million by FY 2033. The forecast is similar to the projected concession revenue included in the last issued Traffic and Earnings Report.

Table 58
Turnpike System Concession Revenues
FY 2023-2033 Forecast

Fiscal Year	Total Gross Revenue (000)
2023	\$9,618
2024	9,813
2025	10,013
2026	10,217
2027	10,427
2028	10,642
2029	10,862
2030	11,088
2031	11,320
2032	11,557
2033	11,800

3.6 Operations and Maintenance Expense Forecast

The operations and maintenance expense forecast provided by Turnpike management is summarized in **Table 59**. Operations and maintenance expense are projected to be \$270 million in FY 2023, 9.8 percent higher than in FY 2022. The FY 2023 expense increase reflects the current environment of higher inflation. In addition, growth in operations and maintenance expenses is also due to the increased maintenance costs in connection with the Department's condition and maintenance programs, partially offset by lower toll collection costs as the result of the AET conversions. The Turnpike Finance Office assume annual operating and maintenance costs would rise by approximately 2.9 percent per year due to annual inflation. The FY 2025 operations and maintenance increase includes additional costs due to the implementation of a new back-office system.

Table 59
Turnpike System Operations and Maintenance Expenses
FY 2023-2033 Forecast

Fiscal Year	Total Operations and Maintenance Expenses (000)*	Percent Change
2023	\$270,077	9.8
2024	275,588	2.0
2025	297,599	8.0
2026	304,359	2.3
2027	313,027	2.8
2028	321,954	2.9
2029	331,150	2.9
2030	340,621	2.9
2031	350,376	2.9
2032	360,423	2.9
2033	370,773	2.9

^{*} Operations and maintenance expenses are pending certification of FY 2022 amounts from SBA and also include Business Development and Marketing Expenses.

Source: Turnpike Enterprise Finance Office.

3.7 Net Revenue

The projected operating expenses were deducted from the projected toll and concession revenues to produce the following forecast of net revenues from toll operation presented in **Table 60**. System net revenues are estimated to be \$898 million in FY 2023, increasing to \$1.1 billion in FY 2033.

The revenue impact from the SunPass Savings program recently announced by Governor DeSantis for frequent SunPass and other Florida toll agency transponder users is not incorporated in the forecast as this program is reimbursable from a predetermined statewide funding source to the Turnpike Trust Fund. The program is estimated to provide \$34 million in savings for Turnpike customers for a six-month period starting September 1, 2022. Turnpike management has acknowledged that any future extensions of the SunPass Savings program would likewise be reimbursable from a predetermined statewide funding source and would not impact gross revenue on the Turnpike System.

Table 60
Turnpike System Net Revenues
FY 2023-2033 Forecast

			Revenues and I	Expenses (000)	
		Gros	s Revenue			
Fiscal Year	Tolls	Concessions	Toll Administrative Charges*	Total	Operations and Maintenance Expenses*	Net Revenue
2023	\$1,134,855	\$9,618	\$28,690	\$1,173,163	\$270,077	\$903,086
2024	1,167,583	9,813	29,063	1,206,459	275,588	930,871
2025	1,199,269	10,013	29,354	1,238,636	297,599	941,037
2026	1,230,196	10,217	29,618	1,270,031	304,359	965,672
2027	1,265,659	10,427	29,855	1,305,941	313,027	992,914
2028	1,295,935	10,642	30,064	1,336,641	321,954	1,014,687
2029	1,326,504	10,862	30,244	1,367,610	331,150	1,036,460
2030	1,357,380	11,088	30,395	1,398,863	340,621	1,058,242
2031	1,385,654	11,320	30,517	1,427,491	350,376	1,077,115
2032	1,408,614	11,557	30,609	1,450,780	360,423	1,090,357
2033	1,430,382	11,800	30,670	1,472,852	370,773	1,102,079

^{*} Toll Administrative charges are estimated by the Turnpike Finance Office and are shown separately. Operations and Maintenance Expenses include Business Development and Marketing Expenses. Operations and maintenance expenses are pending certification of FY 2022 amounts from SBA.

3.8 Conclusion

It is our opinion that the projections of traffic and correlated revenues are reasonable, and that they have been prepared in accordance with general professional practice for toll road forecasts (the forecast of toll administrative charges and operations and maintenance expenses are prepared by Turnpike management). Our analyses are based solely on the traffic and revenue engineering aspects of the Turnpike System. It is also our opinion that the Turnpike revenues should be sufficient to meet the rate covenants of the Turnpike Bond Resolution. The rate covenants and bond resolution have been formulated by Turnpike management and the Division of Bond Finance in conjunction with its municipal, financial, and legal advisors. We have had no role in formulating or advising any party with respect to the offering of the 2022C Bonds, including with respect to the manner, size, timing, structure or other terms or details of the offering.

This report contains forward-looking statements, traffic and revenue projections, and statements of engineering opinion based upon certain information. These forward-looking and opinion statements and projections include statements relating to pre-existing conditions not caused or created by AECOM and external conditions beyond our control. We believe that our expectations are reasonable and are based on reasonable assumptions. However, such forward-looking statements, projections, and opinions, by their nature involve risks and uncertainties beyond our control. We caution that a variety of factors could cause the actual revenue associated with Florida's Turnpike to differ from that expressed or implied in this report. These factors include, but are not limited to, those discussed in **Section 3.2 Summary of Assumptions**. We assume no obligation with respect to the differences between this report and the actual performance of Florida's Turnpike. This report was prepared for the use of Florida's Turnpike that commissioned it. Florida's Turnpike is responsible for all cash-flow modeling efforts and the preparation of the Turnpike Finance Plan. This report was also prepared for the Division of Bond Finance of the State Board of Administration of Florida that will structure and issue the 2022C Bonds. Third parties use this report at their own risk. Under no circumstances will AECOM be liable to third parties for claims or damages arising out of this report unless expressly agreed between the third party and AECOM. AECOM disclaims any obligation to advise such third parties of any change in any matter affecting this report which may come to our attention after the date of this report. Any unauthorized use of this report is at the user's sole risk.

> Respectfully, AECOM Technical Services, Inc.

Josiah Banet, P.E.


And But

Associate Vice President

William A. Nelsen, C.P.A. Vice President

APPENDIX B

[Reserved]



Florida's Turnpike System Department of Transportation State of Florida

Financial Statements as of and for the Years Ended June 30, 2022 and 2021, and Independent Auditor's Report

FLORIDA'S TURNPIKE SYSTEM DEPARTMENT OF TRANSPORTATION STATE OF FLORIDA

TABLE OF CONTENTS

INDEPENDENT AUDITOR'S REPORT	1–2
MANAGEMENT'S DISCUSSION AND ANALYSIS	3–8
BASIC FINANCIAL STATEMENTS AS OF AND FOR THE YEARS ENDED JUNE 30, 2022 AND 2021:	
Balance Sheets	9
Statements of Revenues, Expenses, and Changes in Net Position	10
Statements of Cash Flows	11-12
Index of Notes to Financial Statements	
Notes to Financial Statements	13-28
REQUIRED SUPPLEMENTARY INFORMATION OTHER THAN MANAGEMENT'S DISCUSSION AND ANALYSIS	
Trend Data on the System's Infrastructure Condition	30-31

Independent Auditor's Report

Secretary of Transportation Florida Department of Transportation

Report on the Audit of the Financial Statements

Opinion

We have audited the financial statements of the Florida's Turnpike System (the System), an enterprise fund of the Florida Department of Transportation, which is an agency of the State of Florida, as of and for the years ended June 30, 2022 and 2021, and the related notes to the financial statements, which collectively comprise the System's basic financial statements as listed in the table of contents.

In our opinion, the accompanying financial statements referred to above present fairly, in all material respects, the financial position of the System as of June 30, 2022 and 2021, and the changes in financial position and its cash flows for the years then ended in accordance with accounting principles generally accepted in the United States of America.

Basis for Opinion

We conducted our audit in accordance with auditing standards generally accepted in the United States of America (GAAS). Our responsibilities under those standards are further described in the Auditor's Responsibilities for the Audit of the Financial Statements section of our report. We are required to be independent of the System, and to meet our other ethical responsibilities, in accordance with the relevant ethical requirements relating to our audit. We believe that the audit evidence we have obtained is sufficient and appropriate to provide a basis for our audit opinion.

Emphasis of Matters

As discussed in Note 1, the financial statements present only the System and do not purport to, and do not present fairly the financial position of the Florida Department of Transportation or the State of Florida as of June 30, 2022 and 2021, the changes in their financial position, or, where applicable, their cash flows for the years then ended in accordance with accounting principles generally accepted in the United States of America. Our opinion is not modified with respect to this matter.

As discussed in Note 1 to the accompanying financial statements, the System adopted the provisions of Governmental Accounting Standards Board Statement No. 87, *Leases*. Accordingly, net position has been restated as of July 1, 2020. Our opinion is not modified with respect to this matter.

Responsibilities of Management for the Financial Statements

Management is responsible for the preparation and fair presentation of the financial statements in accordance with accounting principles generally accepted in the United States of America, and for the design, implementation and maintenance of internal control relevant to the preparation and fair presentation of financial statements that are free from material misstatement, whether due to fraud or error.

Auditor's Responsibilities for the Audit of the Financial Statements

Our objectives are to obtain reasonable assurance about whether the financial statements as a whole are free from material misstatement, whether due to fraud or error, and to issue an auditor's report that includes our opinion. Reasonable assurance is a high level of assurance but is not absolute assurance and therefore is not a guarantee that an audit conducted in accordance with GAAS will always detect a material misstatement when it exists. The risk of not detecting a material misstatement resulting from fraud is higher than for one resulting from error, as fraud may involve collusion, forgery, intentional omissions, misrepresentations or the override of internal control. Misstatements are considered material if there is a substantial likelihood that, individually or in the aggregate, they would influence the judgment made by a reasonable user based on the financial statements.

In performing an audit in accordance with GAAS, we

- exercise professional judgment and maintain professional skepticism throughout the audit.
- identify and assess the risks of material misstatement of the financial statements, whether due to
 fraud or error, and design and perform audit procedures responsive to those risks. Such procedures
 include examining, on a test basis, evidence regarding the amounts and disclosures in the financial
 statements.
- obtain an understanding of internal control relevant to the audit in order to design audit procedures that are appropriate in the circumstances, but not for the purpose of expressing an opinion on the effectiveness of the System's internal control. Accordingly, no such opinion is expressed.
- evaluate the appropriateness of accounting policies used and the reasonableness of significant accounting estimates made by management, as well as evaluate the overall presentation of the financial statements.

We are required to communicate with those charged with governance regarding, among other matters, the planned scope and timing of the audit, significant audit findings, and certain internal control-related matters that we identified during the audit.

Required Supplementary Information

Accounting principles generally accepted in the United States of America require that the Management's Discussion and Analysis and the Trend Data on the System's Infrastructure Condition be presented to supplement the basic financial statements. Such information is the responsibility of management and, although not a part of the basic financial statements, is required by the Governmental Accounting Standards Board who considers it to be an essential part of financial reporting for placing the basic financial statements in an appropriate operational, economic or historical context. We have applied certain limited procedures to the required supplementary information in accordance with auditing standards generally accepted in the United States of America, which consisted of inquiries of management about the methods of preparing the information and comparing the information for consistency with management's responses to our inquiries, the basic financial statements, and other knowledge we obtained during our audit of the basic financial statements. We do not express an opinion or provide any assurance on the information because the limited procedures do not provide us with sufficient evidence to express an opinion or provide any assurance.

RSM US LLP

Orlando, Florida December 7, 2022

FISCAL YEARS ENDED JUNE 30, 2022 and 2021

The following discussion and analysis should be read in conjunction with the financial statements and notes to the financial statements as a whole.

Florida's Turnpike System (the "System") operates as an enterprise fund of the Florida Department of Transportation (the "Department"), an agency of the State of Florida. The statements contained herein include only the accounts of the System and do not include any other accounts of the Department or the State of Florida. The System is presented as an enterprise fund in the financial statements of the State of Florida.

FINANCIAL HIGHLIGHTS - FISCAL YEAR 2022

Total operating revenues were \$1.2 billion, an increase of \$141.3 million, or 14.0% compared to the previous fiscal year. The increase was primarily due to an increase in toll facilities revenue of \$129.9 million resulting from strong growth in commuter and tourist traffic as well as higher paying truck traffic. In addition, this growth, as well as continued implementation of all-electronic tolling throughout the System, resulted in an increase in toll administrative charges compared to the prior fiscal year. Steady traffic growth throughout the fiscal year has resulted in traffic and revenue ahead of forecasts.

Total operating expenses decreased by 13.6%, as compared to the prior fiscal year. Operations and maintenance expense decreased slightly, due to a reduction in toll operating contracts resulting from the the final conversion of the Turnpike Mainline (SR 91) to all-electronic tolling. Renewal and replacement expense also decreased. The decrease was primarily a result of a decrease in activity due to several resurfacing projects being completed and timing of the System's new projects, which accounted for 55.6% of the total decrease in operating expenses. The System spent \$199.3 million in the fiscal year to maintain and preserve the infrastructure in connection with the Department's condition and maintenance programs. Additionally, the System has invested over \$590 million in capital assets as a part of the ongoing capital program, with a primary focus on increasing capacity and access to the System.

USING THIS ANNUAL REPORT

This discussion and analysis is intended to serve as an introduction to the basic financial statements, notes to the financial statements, and trend data on the System's infrastructure condition. As an enterprise fund, the financial statements are presented in a manner similar to a private sector business.

Statements of Net Position

This statement presents information on the assets, deferred outflows of resources, liabilities, and deferred inflows of resources, with the difference between the sum of the assets and deferred outflows and the sum of liabilities and deferred inflows reported as net position. Over time, increases or decreases in net position are relative indicators of whether the financial position is improving or deteriorating.

Statements of Revenues, Expenses, and Changes in Net Position

This statement shows the results of the total operations during the fiscal year and reflects both operating and nonoperating activities. Changes in net position reflect the current fiscal period's operating impact on the overall financial position.

Statements of Cash Flows

This statement presents information about the sources and uses of cash and the change in the cash balance during the fiscal year. The direct method of cash flows is presented, ending with a reconciliation of operating income to net cash provided by operating activities.

Notes to the Financial Statements

The notes to the financial statements provide additional information that is essential to a full understanding of the data provided in the basic financial statements.

Other

Certain required supplementary information is presented to disclose trend data on the System's infrastructure condition.

FISCAL YEARS ENDED JUNE 30, 2022 and 2021

FINANCIAL ANALYSIS

Statements of Net Position

The following table summarizes the components of the statements of net position as of the three preceding fiscal year ends:

Table 1 Statements of Net Position

		As of June 30,				Cha	nge			Change			
		2022		2021	2020		2022 vs	s 202	1			2021 vs	2020
(\$ in thousands)				As restated									
ASSETS AND DEFERRED													
OUTFLOWS OF RESOURCES													
Assets:													
Current assets	\$	1,023,370	\$	665,657	\$ 960,729	\$	357,713	:	53.7	%	\$	(295,072)	(30.7) %
Noncurrent restricted assets		471,226		202,251	317,216		268,975	1.	33.0			(114,965)	(36.2)
Noncurrent unrestricted assets		57,507		50,613	-		6,894		13.6			50,613	-
Capital assets — net		13,230,270		12,679,196	11,960,964		551,074		4.3			718,232	6.0
Other assets		124,511		151,882	74,061		(27,371)	(18.0))		77,821	105.1
Total assets		14,906,884		13,749,599	13,312,970		1,157,285		8.4			436,629	3.3
Deferred outflows of resources		15,452		21,281	25,304		(5,829)	(27.4))		(4,023)	(15.9)
Total assets and deferred													
outflows of resources	\$	14,922,336	\$	13,770,880	\$ 13,338,274	\$	1,151,456		8.4	%	\$	432,606	3.2 %
INFLOWS OF RESOURCES, AND NET POSITION Liabilities:													
Current liabilities	\$	259,117	\$	253,829	\$ 275,437	\$	5,288		2.1	%	\$	(21,608)	(7.8) %
Long-term portion of bonds	Ċ	,	Ċ	,	,	Ċ	,					, , , , , ,	(111)
payable		3,180,475		2,653,967	2,611,330		526,508		19.8			42,637	1.6
Other liabilities		13,464		16,732	19,999		(3,268)	(19.5))		(3,267)	(16.3)
Total liabilities		3,453,056		2,924,528	2,906,766	_	528,528		18.1			17,762	0.6
Deferred inflows of resources		125,229		132,200	134,632		(6,971)		(5.3))		(2,432)	(1.8)
Net Position:													
Net investment in capital assets	s	10,138,379		9,810,026	9,227,642		328,353		3.3			582,384	6.3
Restricted		147,624		184,404	154,304		(36,780)	(19.9))		30,100	19.5
Unrestricted		1,058,048		719,722	 914,930	_	338,326		47.0			(195,208)	(21.3)
Total net position		11,344,051		10,714,152	10,296,876		629,899		5.9			417,276	4.1
Total liabilities, deferred													
inflows of resources, and net													
position	\$	14,922,336	\$	13,770,880	\$ 13,338,274	\$	1,151,456		8.4	%	\$	432,606	3.2 %

As further discussed, assets primarily consist of capital assets, while liabilities primarily consist of debt on outstanding bonds. As discussed in Note 1 to the Financial Statements, due to the implementation of GASB Statement No. 87, the System restated fiscal year 2021 balances in other assets, deferred inflows of resources, and unrestricted net position.

FISCAL YEARS ENDED JUNE 30, 2022 and 2021

Capital Assets

The following table summarizes the System's capital assets, net of accumulated depreciation and amortization, as of the three preceding fiscal year ends:

Table 2
Capital Assets, Net of Depreciation and Amortization

		A	s of June 30,	Chang			nge	ige		ge	
	2022		2021		2020	2022 vs 2021			2021 vs 2020		
(\$ in thousands)											
Infrastructure	\$ 10,450,029	\$	9,551,921	\$	9,121,318	\$ 898,108	9.4 %	\$	430,603	4.7 %	
Construction in progress	1,363,406		1,832,271		1,542,468	(468,865)	(25.6)		289,803	18.8	
Land	1,075,810		1,008,183		979,157	67,627	6.7		29,026	3.0	
Furniture and equipment — net	67,730		81,908		104,125	(14,178)	(17.3)		(22,217)	(21.3)	
Buildings and improvements — net	190,608		118,943		111,230	71,665	60.3		7,713	6.9	
Buildings — nondepreciable	82,687		82,687		82,687	-	-		-	-	
Intangible assets — net			3,283		19,979	(3,283)	(100.0)		(16,696)	(83.6)	
Total capital assets — net	\$ 13,230,270	\$	12,679,196	\$	11,960,964	\$ 551,074	4.3 %	\$	718,232	6.0 %	

The increase in total capital assets – net, from fiscal year end 2021 to 2022 is primarily attributable to an increase in infrastructure resulting from completion of numerous widening, interchange, and improvement projects, including several portions of the Turnpike Mainline (SR821 & SR91) and Sawgrass Expressway (SR869), expansion of the First Coast Expressway (SR23) and Suncoast Parkway (SR589), and completion of projects to convert the Turnpike Mainline to accept all tolls electronically.

The increase in total capital assets – net, from fiscal year end 2020 to 2021 is primarily attributable to (1) an increase in infrastructure resulting from completion of various widening and improvement projects, including a portion of the Turnpike Mainline (SR91) in Osceola County and a portion of the Turnpike Mainline (SR821), and completion of projects to convert segments of the System to accept all tolls electronically, and (2) an increase in construction in progress related to several ongoing expansions, widening and interchange projects to include widening of the Turnpike Mainline, Suncoast Parkway 2, First Coast Expressway, and expenditures related to SunTrax.

The financial statements present capital assets in two groups distinguished by whether the capital assets are subject to depreciation and amortization, or not. See *Note* 4 – *Capital Assets* to the financial statements.

The following table summarizes changes to infrastructure by type for fiscal years ended June 30, 2022 and 2021:

Table 3
Changes to Infrastructure

	 2022	 2021
(\$ in thousands)		
Widening and capacity improvements	\$ 397,327	\$ 369,621
Interchange and access projects	105,412	9,703
Expansion projects	253,149	12,861
Technology, safety, and other projects - net of disposals	 142,220	38,418
Total	\$ 898,108	\$ 430,603

FISCAL YEARS ENDED JUNE 30, 2022 and 2021

Modified Approach for Reporting Infrastructure

Governmental accounting and reporting standards permit an alternative to reporting depreciation for infrastructure assets known as the modified approach. For the highway system and improvements, there was a commitment to maintain and preserve these assets at condition level ratings equal to or greater than those established by the Department. As a result, depreciation expense is not reported for the highway system and improvements; rather, costs for both maintenance and preservation of infrastructure assets are expensed in the period incurred.

As detailed in the required supplementary information after the notes to the financial statements, the Department establishes standards for roadway pavement, bridges, and routine maintenance. For fiscal years ending June 30, 2022 and 2021, the estimated need for infrastructure maintenance and preservation was \$212.2 million and \$248.2 million, respectively, but the System expended \$199.3 million and \$239.4 million, respectively. Fluctuations occur from year to year between the amount spent to preserve and maintain the System and the estimated amount resulting from changes in the timing of work activities.

Bonds Payable

Outstanding bonds are comprised of the long-term portion of bonds payable and a portion of current liabilities included in Table 1. See *Note 8 – Bonds Payable* to the financial statements.

Section 338.2275, Florida Statutes, authorizes up to \$10.0 billion of bonds outstanding to fund approved projects. As of June 30, 2022, \$3.3 billion of bonds were outstanding related to financing the construction of expansion projects and System improvements.

Bonds are issued in accordance with a debt management guideline to fund legislatively approved System projects (section 338.227, Florida Statutes). The guidelines provide that the issuance of bonds is to fund capital requirements, not operating and maintenance costs, and that the final maturity may not exceed the useful lives of such improvements. Planned bond sales are included in the System's financially balanced five-year finance plan and 36-month cash forecast. Annually, the System submits its budget in accordance with section 338.2216(3)(a), Florida Statutes.

Bonds are issued through the State Board of Administration ("SBA"), Division of Bond Finance, in accordance with Section 11(d), Article VII of the State Constitution. Bonds are secured by the net revenues of the System as defined by the resolution. An amendment to the resolution, adopted on December 4, 2018, permits the issuance of bonds without a debt service reserve and reduces the requirement for the reserve account. This amendment became effective upon receipt of written consent of the Registered Owners of more than 50% in principal amount of the bonds then outstanding. Upon issuance of the 2021C Bonds, with a delivery date of November 9, 2021, more than 50% of the Registered Owners have consented to the amendment, and it is effective in accordance with section 7.03 of the resolution. Outstanding bonds issued prior to the 2021C Bonds remain subject to debt service reserve requirements.

The debt service coverage ratio was 3.41 and 2.95 for fiscal years 2022 and 2021, respectively, exceeding the 1.2 minimum debt service coverage as required by the bond resolution. The increase in the coverage ratio compared to the prior fiscal year is driven by increased net operating revenues available for debt service.

Net Position

The increase in the net position over the three preceding fiscal years was primarily due to positive annual operating results, as further discussed below.

Net investment in capital assets continues to grow as the System continues to invest in additional infrastructure and improvements used to provide services to customers. Although the investment in capital assets is reported net of related debt, it should be noted that the revenues are utilized to repay this debt in accordance with the bond resolution.

A portion of the net position represents resources subject to bond covenants or other restrictions. Such funds are held to meet bond sinking fund, debt service reserve, and renewal and replacement requirements. The change in restricted net position for the two preceding fiscal year ends is primarily due to changes in the debt service reserve and timing of renewal and replacement projects.

FISCAL YEARS ENDED JUNE 30, 2022 and 2021

Unrestricted net position represents residual amounts after all mandatory transfers have been made as required by bond covenants and other restrictions. Typically, unrestricted net position is used to fund capital improvements and to support ongoing operations. The increase in unrestricted net position over the prior fiscal year is primarily due to stronger operating results and the issuance of bonds without a debt service reserve, therefore reducing the amounts classified as restricted.

The following table summarizes revenues, expenses, and changes in net position for the three preceding fiscal years:

Table 4
Revenues, Expenses, and Changes in Net Position

	Fis	cal Year Ended Ju	ne 30,	Char	ıge	Change		
	2022	2021	2020	2022 vs	2021	2021 vs	2020	
(\$ in thousands)		As restated						
Operating revenues:								
Toll facilities	\$ 1,099,797	\$ 969,862	\$ 956,260	\$ 129,935	13.4 %	\$ 13,602	1.4 %	
Toll administrative charges	28,000	21,065	17,288	6,935	32.9	3,777	21.8	
Concessions and other	25,583	21,112	22,301	4,471	21.2	(1,189)	(5.3)	
Nonoperating revenues:								
Investment (loss) earnings	(42,442)	(17,496)	62,212	(24,946)	142.6	(79,708)	(128.1)	
Total revenues	1,110,938	994,543	1,058,061	116,395	11.7	(63,518)	(6.0)	
Expenses:								
Operations and maintenance	247,556	250,877	241,050	(3,321)	(1.3)	9,827	4.1	
Business development and marketing	4,311	1,614	1,832	2,697	167.1	(218)	(11.9)	
Renewals and replacements	116,499	155,094	147,422	(38,595)	(24.9)	7,672	5.2	
Depreciation and amortization	42,559	59,180	60,724	(16,621)	(28.1)	(1,544)	(2.5)	
Planning and development	30,141	43,735	27,772	(13,594)	(31.1)	15,963	57.5	
Other nonoperating expenses — net	103,614	95,665	96,656	7,949	8.3	(991)	(1.0)	
Total expenses	544,680	606,165	575,456	(61,485)	(10.1)	30,709	5.3	
Income before contributions	566,258	388,378	482,605	177,880	45.8	(94,227)	(19.5)	
Capital contributions from others	63,641	28,898	7,112	34,743	120.2	21,786	306.3	
Increase in net position	629,899	417,276	489,717	212,623	51.0	(72,441)	(14.8)	
Net position:								
Beginning, as restated	10,714,152	10,296,876	9,807,159	417,276	4.1	489,717	5.0	
Ending	\$ 11,344,051	\$ 10,714,152	\$ 10,296,876	\$ 629,899	5.9 %	\$ 417,276	4.1 %	

The increase in toll facilities revenues from 2021 to 2022 was primarily due to strong growth in commuter and tourist traffic. The increase in toll administrative charges is the result of the final conversion of the Turnpike Mainline (SR91) to all-electronic tolling which generates an increase in toll-by-plate transactions and related administrative charges. The decrease in investment earnings is due to the market valuation adjustment of investments and lower returns throughout the year. The decrease in operations and maintenance is due to a reduction in toll operating contracts resulting from the all-electronic tolling conversion. Renewal and replacement costs also decreased during the year due to the completion of several of the System's resurfacing projects and the timing of new projects starting throughout the year. Depreciation and amortization costs decreased due to the initial cost of certain assets being fully amortized during the year. Planning and development costs also decreased due to fewer studies related to future projects performed throughout the year.

FISCAL YEARS ENDED JUNE 30, 2022 and 2021

The increase in toll facilities revenues from 2020 to 2021 was primarily due to traffic and revenue rebounding sooner than anticipated from the COVID-19 pandemic. The increase in toll administrative charges reflects the resumption of toll administrative charges, which were temporarily suspended in March 2020 and resumed in August 2020 as a result of toll collectors being temporarily removed from facilities that accept cash tolls in response to COVID-19 pandemic. The decrease in investment earnings is due to lower returns on investments in 2021 and the market valuation adjustment of investments. Planning and development costs increased in 2021 from 2020 due to additional studies and preliminary engineering related to future projects that do not meet the criteria for capitalization. Operations and maintenance cost increased due to increase in maintenance cost primarily as a result of System's significant investment on its maintenance program, as detailed in the required supplementary information. As discussed in Note 1 to the Financial Statements, due to the implementation of GASB Statement No. 87, the System restated fiscal year 2021 balances in concessions and other and investment earnings.

ECONOMIC CONDITIONS AND OUTLOOK

The System has experienced significant traffic growth over the past year. The low state unemployment rates contributed to the increase in commuter traffic and robust commercial freight movement resulting in year-over-year growth in truck traffic. Accordingly, the System toll revenue exceeded pre-pandemic revenue levels and is expected to see continued growth moving forward. The key drivers for sustained economic growth are new jobs, continuous wage growth, reduction in unemployment, increases in discretionary and non-discretionary consumer spending in Florida, and longstanding growth in population and tourism. In fiscal year 2023, toll revenues are forecast to be more than sufficient to meet obligations for debt service, operating and maintenance costs, and the preservation of the System. The remaining revenues after the aforementioned costs will be utilized to fund the capital improvement program.

REQUEST FOR INFORMATION

This financial report is designed to provide a general overview of the System's financial results and condition for those interested. Questions concerning any of the information provided in this report or requests for additional financial information should be addressed to the Chief Financial Officer, Florida's Turnpike System, P.O. Box 613069, Ocoee, Florida 34761, or by calling (407) 264-3830.

		2022		2021
(\$ in thousands)			F	As restated
ASSETS				
Current assets:				
Pooled cash and cash equivalents	Note 2	\$ 896,948	\$	559,214
Accrued interest and accounts receivable		14,129		5,487
Due from governmental agencies	Note 3	79,133		68,822
Other current assets		33,160		32,134
Total current assets		 1,023,370	'	665,657
Noncurrent assets:			'	
Restricted cash and cash equivalents	Note 2	316,227		29,702
Restricted investments	Note 2	154,999		172,549
Total restricted assets		471,226		202,251
Unrestricted investments	Note 2	57,507		50,613
Nondepreciable capital assets	Note 4	12,971,932		12,475,062
Depreciable capital assets — net	Note 4	258,338		204,134
Service concession arrangement receivable	Note 5	68,117		70,588
Operations and maintenance deposit		50,000		75,000
Other noncurrent assets		6,394		6,294
Total noncurrent assets		 13,883,514		13,083,942
Total assets		 14,906,884		13,749,599
		 , ,	-	- 4 4
DEFERRED OUTFLOWS OF RESOURCES	Note 7	15,452		21,281
LIABILITIES				
Current liabilities:				
Construction contracts and retainage payable		65,101		73,467
Current portion of bonds payable	Note 8	142,125		135,595
Due to governmental agencies — current portion	Note 3	47,222		39,407
Unearned revenue and other current liabilities		4,669		5,360
Total current liabilities		259,117		253,829
Noncurrent liabilities:		 , , , , , , , , , , , , , , , , , , ,	-	,
Long-term portion of bonds payable — net of premiums	Note 8	3,180,475		2,653,967
Due to governmental agencies — less current portion	Note 3	13,311		16,529
Unearned revenue and other noncurrent liabilities		153		203
Total noncurrent liabilities		3,193,939		2,670,699
Total liabilities		3,453,056		2,924,528
1 0 mi 1 m 0 1 m 0 0		2,100,000	_	2,32 1,620
DEFERRED INFLOWS OF RESOURCES	Note 7	125,229		132,200
NET POSITION				
Net investment in capital assets		10,138,379		9,810,026
Restricted for debt service		119,239		161,500
Restricted for renewal and replacement		28,385		22,904
Unrestricted		1,058,048		719,722
Total net position		\$ 11,344,051	\$	10,714,152

The accompanying notes are an integral part of these financial statements.

STATEMENTS OF REVENUES, EXPENSES, AND CHANGES IN NET POSITION FISCAL YEARS ENDED JUNE 30, 2022 and 2021

	2022	2021		
(\$ in thousands)		As restated		
Operating revenues:				
Toll facilities	\$ 1,099,797	\$ 969,862		
Toll administrative charges	28,000	21,065		
Concessions and other	25,583	21,112		
Total operating revenues	1,153,380	1,012,039		
Operating expenses:				
Operations and maintenance	247,556	250,877		
Business development and marketing	4,311	1,614		
Renewals and replacements	116,499	155,094		
Depreciation and amortization	42,559	59,180		
Planning and development	30,141	43,735		
Total operating expenses	441,066	510,500		
Operating income	712,314	501,539		
Nonoperating expenses:				
Investment earnings	(42,442)	(17,496)		
Interest expense	(93,853)	(86,486)		
Other — net	(9,761)	(9,179)		
Total nonoperating expenses — net	(146,056)	(113,161)		
Income before contributions	566,258	388,378		
Capital contributions from others	63,641	28,898		
Increase in net position	629,899	417,276		
Net position:				
Beginning of year, as restated	10,714,152	10,296,876		
End of year	\$ 11,344,051	\$ 10,714,152		

The accompanying notes are an integral part of these financial statements.

STATEMENTS OF CASH FLOWS FISCAL YEARS ENDED JUNE 30, 2022 and 2021

	2022	2021
(\$ in thousands)		As restated
Operating activities:		
Cash received from customers	\$ 1,116,956	\$ 971,948
Cash payments to suppliers for goods and services	(356,700)	(520,034)
Cash payments for personnel	(17,076)	(24,297)
Other operating receipts	15,860	20,079
Net cash provided by operating activities	759,040	447,696
Noncapital financing activities:		
Contributions to governmental agencies	(1,117)	(941)
Net cash used in noncapital financing activities	(1,117)	(941)
Capital and related financing activities:		
Proceeds from the issuance of revenue bonds	923,966	295,608
Proceeds from the sale of capital assets	118	1,178
Payments for the acquisition or construction of capital assets	(533,501)	(773,805)
Payments for refunding of revenue bonds	(214,240)	(85,364)
Principal paid on revenue bond maturities	(142,410)	(145,130)
Interest paid on revenue bonds	(122,302)	(112,665)
Repayments for advances from governmental agencies	(3,218)	(3,218)
Payments for bond issuance costs	(4,473)	(4,277)
Net cash used in capital and related financing activities	(96,060)	(827,673)
Investing activities:		
Proceeds from the sale or maturity of investments	868,092	712,987
Interest received	6,628	14,030
Purchase of investments	(857,358)	(752,930)
Net change in pooled cash equivalents	(54,966)	(35,066)
Net cash used in investing activities	(37,604)	(60,979)
Net increase (decrease) in restricted and unrestricted cash and cash equivalents	624,259	(441,897)
Restricted and unrestricted cash and cash equivalents:		
Beginning of year	588,916	1,030,813
End of year	\$ 1,213,175	\$ 588,916

(Continued)

FISCAL YEARS ENDED JUNE 30, 2022 and 2021

		2022		2021
(\$ in thousands)			A	s restated
Reconciliation of operating income to net cash provided by operating activities:				
Operating income	\$	712,314	\$	501,539
Adjustments:				
Depreciation and amortization expense		42,559		59,180
Other noncash adjustments		(1,343)		(1,921)
Change in:				
Accounts receivable		(7,587)		688
Due from governmental agencies		(10,806)		(18,447)
Other current assets		(1,026)		(23,882)
Operations and maintenance deposit		25,000		(75,000)
Construction contracts and retainage payable		6,276		1,051
Due to governmental agencies		(6,101)		4,497
Unearned revenue and other liabilities		(246)		(9)
Net cash provided by operating activities	\$	759,040	\$	447,696
Supplemental schedule of noncash investing and capital and related financing activit	ies:			
Bond premium amortization, net	\$	32,309	\$	30,311
Amortization of deferred losses on early retirement of debt	\$	3,860	\$	4,132
Deferred loss and net bond premiums due to refunding	\$	1,206	\$	109
Loss on disposal of capital assets	\$	2,437	\$	2,764
Purchases of capital assets in current and other liabilities	\$	49,115	\$	49,841
Noncash contributions received for capital projects	\$	63,736	\$	28,943

The accompanying notes are an integral part of these financial statements.

FLORIDA'S TURNPIKE SYSTEM DEPARTMENT OF TRANSPORTATION STATE OF FLORIDA

INDEX OF NOTES TO FINANCIAL STATEMENTS YEARS ENDED JUNE 30, 2022 AND 2021

1.	Summary of Significant Accounting Policies	13
2.	Cash and Cash Equivalents and Investments	16
3.	Due From/To Governmental Agencies	19
4.	Capital Assets	21
5.	Service Concession Arrangement Receivable	22
6.	Lease Receivable	22
7.	Deferred Outflows of Resources and Deferred Inflows of Resources	23
8.	Bonds Payable	24
9.	Changes to Noncurrent Liabilities	26
10	. Employee Benefits	26
11	. Commitments and Contingencies	28
12	. Subsequent Events	28

FISCAL YEARS ENDED JUNE 30, 2022 and 2021

(dollar amounts presented in thousands (\$000) unless otherwise noted)

1. REPORTING ENTITY AND SUMMARY OF SIGNIFICANT ACCOUNTING POLICIES

Florida's Turnpike System (the "System") is part of the Florida Department of Transportation (the "Department"), which is an agency of the State of Florida (the "State"). The Department is responsible for cash management and other administrative and financial matters on behalf of the System. The System's financial statements for fiscal years 2022 and 2021 contained herein include only the accounts and transactions of the System and do not include any other accounts and transactions of the Department or the State. The System is presented as an enterprise fund in the Annual Comprehensive Financial Report ("ACFR") of the State.

Basis of Accounting

The accompanying financial statements have been prepared in conformity with accounting principles generally accepted in the United States of America ("GAAP") as prescribed by the Governmental Accounting Standards Board ("GASB"). The operations of the System are accounted for on an accrual basis in order to recognize the flow of economic resources. Under the accrual basis, revenues are recognized when earned and expenses are recognized when incurred.

Pooled Cash and Cash Equivalents

Investments with a maturity of three months or less at the time of purchase are considered to be cash equivalents. Included within this category are repurchase agreements held by the State Board of Administration ("SBA") and cash deposited in the State's general pool of investments, which are reported at fair value. See *Note 2 - Cash and Cash Equivalents and Investments*.

Investments

Investments, if any, are stated at fair value, with the exception of highly liquid short-term government securities, including treasury bills, as well as certain nonparticipating contracts, such as repurchase agreements, which are reported as cash equivalents, valued at cost. Fair value is defined by GASB Statement No. 72, *Fair Value Measurement and Application*, as the price that would be received to sell an asset or paid to transfer a liability in an orderly transaction between market participants at the measurement date. The fair value hierarchy categorizes the valuation technique inputs into three levels, as follows: Level 1 — unadjusted quoted prices for identical assets or liabilities in active markets that a government can access at the measurement date; Level 2 — quoted prices other than those included within Level 1 and other inputs that are observable for an asset or liability, either directly or indirectly; and Level 3 — unobservable inputs for an asset or liability. See *Note 2 – Cash and Cash Equivalents and Investments*.

Accrued Interest and Accounts Receivable

Accounts receivable included in the accrued interest and accounts receivable line item are reported at net realizable value and are primarily comprised of the short-term portion of a service concession arrangement receivable. See *Note* 7 - Deferred *Outflows of Resources and Deferred Inflows of Resources*.

Due from Governmental Agencies

Amounts due from governmental agencies are primarily comprised of toll revenue collected from customers and held for remittance to the System in a Department fund at year end. See *Note 3 – Due from/to Governmental Agencies*.

Other Current and Noncurrent Assets

Other current and noncurrent assets are primarily comprised of toll equipment parts for use in toll lanes, which are recorded at cost, inventory of toll transponders held for resale, which are valued at the lower of cost or market using the first-in-first-out method and prepaid operations and maintenance expenses.

FISCAL YEARS ENDED JUNE 30, 2022 and 2021

(dollar amounts presented in thousands (\$000) unless otherwise noted)

Capital Assets

Capitalization Policy

Costs to acquire capital assets, including intangible assets, are capitalized under the System's capitalization policy. Such costs represent a historical accumulation of costs expended to acquire right-of-way and to construct, improve, and place in operation the System's various projects and related facilities, as well as costs of improvements that increase the capacity or efficiency of existing infrastructure and certain overhead amounts incurred during the construction phase. Costs to replace existing capital assets (or otherwise prolong their useful lives) are only capitalized for depreciable capital assets (see *Modified Approach* below). The System's capitalization level is five thousand dollars for tangible assets and five hundred thousand dollars for intangible assets. Capital assets are recorded at historical cost, except for contributed assets received from entities other than the State, which are recorded at acquisition value at the date of contribution. Construction in progress generally consists of project costs for capital assets not yet placed in service. See *Note 4 – Capital Assets*.

The System's Management periodically reviews its capital assets and considers impairment whenever indicators of impairment are present, such as when the decline in service utility of the capital asset is large in magnitude and the event or change in circumstance is outside the normal life cycle of the capital asset.

Modified Approach

The System has elected to use the "modified approach" for reporting infrastructure, which considers infrastructure assets to last indefinitely, pending certain requirements. As such, depreciation expense is not reported for infrastructure assets and amounts are not capitalized in connection with improvements that lengthen the lives of such assets, unless the improvements also increase their service potential. Rather, costs for both maintenance and preservation of infrastructure capital assets are expensed in the period incurred.

In compliance with requirements of the modified approach, the System relies on the Department to maintain an asset management system that has an up-to-date inventory of System infrastructure assets and that performs condition assessments of those assets, summarizing the results using a measurement scale. Using these results, System Management estimates the annual amount to maintain and preserve its infrastructure at a condition level established and disclosed by the System. See the required supplementary information included after the notes to the financial statements.

Depreciation Policy

Depreciation and amortization are charged on a straight-line basis over useful lives ranging from fifteen to thirty years for depreciable buildings and improvements, three to ten years for furniture and equipment and three to fifteen years for intangible assets. Buildings constructed or acquired meeting the criteria of a Service Concession Arrangement ("SCA") are not depreciated. See *Note 7 – Deferred Outflows of Resources and Deferred Inflows of Resources*.

Restricted Assets

Certain assets are required to be segregated from other assets due to various bond indenture provisions. These assets are legally restricted for specific purposes, such as construction, renewals and replacements, and debt service.

Bond Premiums and Discounts

Bond premiums and discounts are deferred and amortized over the term of the bonds using the effective interest method. See *Note* $8 - Bonds \ Payable$.

Deferred Inflows and Outflows of Resources

Deferred outflows of resources represent a consumption of net position that applies to future periods and will not be recognized as an outflow of resources until that time. Likewise, deferred inflows of resources represent an acquisition of net position that applies to future periods and will not be recognized as an inflow of resources until that time. See *Note 7 – Deferred Outflows of Resources and Deferred Inflows of Resources*.

FISCAL YEARS ENDED JUNE 30, 2022 and 2021

(dollar amounts presented in thousands (\$000) unless otherwise noted)

Net Position

Net position is comprised of three components: (1) Net investment in capital assets consists of capital assets, net of accumulated depreciation and amortization, and capital-related deferred outflows of resources, reduced by capital-related borrowings and deferred inflows of resources. (2) Restricted net position is comprised of assets restricted for debt service, net of related liabilities, and assets restricted for renewal and replacement. (3) Unrestricted net position consists of assets that have no restrictions regarding their use, less associated liabilities. It is the System's policy to first use restricted assets when an expense is incurred for purposes for which both restricted and unrestricted assets are available.

Operating Revenues and Expenses

Enterprise funds distinguish operating revenues and expenses from nonoperating items. Operating revenues and expenses generally result from providing services and delivering goods in connection with the fund's principal ongoing operations. The principal operating revenues of the System are toll collections, toll administrative charges, transaction fees charged to certain interoperable partners, and concession revenue. Operating expenses consist primarily of operations and maintenance charges, including transaction fees charged by certain interoperable partners, renewal and replacement costs, planning and development costs, business development and marketing costs, and depreciation and amortization on certain capital assets. All revenues and expenses not meeting these definitions are recorded as nonoperating revenues and expenses, and primarily consist of investment earnings and interest expense.

Capital Contributions from Others

Amounts included in capital contributions from others represent contributions to the System to support road construction and other capital projects. Such contributions are presented separately, after nonoperating revenues in the accompanying financial statements.

Use of Estimates

The preparation of financial statements in conformity with GAAP requires Management to make estimates and assumptions that affect the reported amounts of assets, deferred outflows, liabilities, deferred inflows, and changes therein, as well as disclosure of contingent assets and liabilities at the date of the financial statements and the reported amounts of revenues and expenses during the reporting period. Actual results could differ from those estimates.

Recently Adopted Accounting Pronouncements

Effective July 1, 2021, the System adopted the provisions of GASB Statement No. 87, *Leases*. This Statement establishes a single model for lease accounting based on the foundational principle that leases are financings of the right to use an underlying asset. Implementation of this statement resulted in restatement of beginning net position, the reporting of other noncurrent assets, deferred inflows of resources, concessions and other income, and investment earnings for the System.

	As of June 30, 2021					
		Originally				
	P	Presented	Net Change			As Restated
(\$ in thousands)						
Other noncurrent assets	\$	2,273	\$	4,021	\$	6,294
Deferred inflow of resources		127,758		4,442		132,200
Concessions and other income		21,763		(651)		21,112
Investment earnings		17,726		(230)		17,496
Change in net position		417,697		(421)		417,276
Net position:						
Beginning of year		10,296,876				10,296,876
End of year	\$	10,714,573	\$	(421)	\$	10,714,152

FISCAL YEARS ENDED JUNE 30, 2022 and 2021 (dollar amounts presented in thousands (\$000) unless otherwise noted)

2. CASH AND CASH EQUIVALENTS AND INVESTMENTS

The System's deposit and investment practices are governed by chapter 280, section 215.47, and section 17.57, Florida Statues, as well as various legal covenants related to outstanding bonds. Florida Statutes generally require public funds to be deposited in a bank or savings association that is designated by the State Chief Financial Officer ("State CFO") as authorized to receive deposits, and that meets the collateral requirements. The State CFO determines the collateral requirements and collateral pledging level for each Qualified Public Depository ("QPD") following guidelines outlined in chapter 69C 2, Florida Administrative Code ("FAC"), and section 280.04, Florida Statutes. The State CFO is directed by the FAC to review the "Public Depository Monthly Reports" and continually monitor the collateral pledging level(s), as well as required collateral of each QPD.

Eligible collateral includes federal, federally-guaranteed, and state and local government obligations, as well as corporate bonds, letters of credit issued by a Federal Home Loan Bank, and with the State CFO's permission, collateralized mortgage obligations, real estate mortgage investment conduits and securities, or other interests in any open-end management investment company registered under the Investment Company Act of 1940, provided the portfolio of such investment company is limited to direct obligations of the United States ("U.S.") government and to repurchase agreements fully collateralized by such direct obligations of the U.S. government, provided such investment company takes delivery of such collateral either directly or through an authorized custodian. Florida Statutes provide that if a loss to public depositors is not covered by: (1) deposit insurance, (2) letters of credit, and (3) proceeds from the sale of collateral pledged or deposited by the defaulting depository, the difference will be provided by an assessment levied against other QPDs.

The System deposits monies in the State's general pool of investments. Under Florida Statutes, the State CFO is provided with the powers and duties concerning the investment of certain funds and specifies acceptable investments. The State CFO pools deposited monies from all departments in the State Treasury. The State Treasury, in turn, keeps these funds fully invested to maximize interest earnings. Authorized investment types include certificates of deposit, direct obligations of the U.S. Treasury, obligations of federal agencies, asset-backed or mortgage-backed securities, commercial paper, bankers' acceptances, medium-term corporate obligations, repurchase agreements, reverse repurchase agreements, commingled and mutual funds, obligations of state and local governments, derivatives, put and call options, negotiable certificates of deposit and convertible debt obligations of any corporation domiciled within the U.S. and, subject to certain rating conditions, foreign bonds denominated in U.S. dollars and registered with the Securities and Exchange Commission.

FISCAL YEARS ENDED JUNE 30, 2022 and 2021

(dollar amounts presented in thousands (\$000) unless otherwise noted)

The System's cash and cash equivalents and investments are summarized as follows:

						As of Ju	ıne 3	30, 2022			
								U.S.		Pooled	
							go	vernment	ir	vestments	
			C	ash held			S	ecurities		with the	
	C	ash on	by	the State	Ca	sh held	he	eld by the		State	
		eposit	-	reasury		the SBA		SBA		Treasury	Total
Pooled cash and cash equivalents	\$	258	\$	6,156	\$	139	\$	46,568	\$	843,827	\$ 896,948
Restricted cash and cash equivalents		-		3,003		172		-		313,052	316,227
Unrestricted investments		-		-		-		57,507		-	57,507
Restricted investments		-		-		-		154,999		-	154,999
Totals	\$	258	\$	9,159	\$	311	\$	259,074	\$	1,156,879	\$ 1,425,681
						As of Ju	ıne 3	30, 2021			
								U.S.		Pooled	
							go	vernment	ir	vestments	
			C	ash held			s	ecurities		with the	
	C	ash on	by	the State	Ca	sh held	he	eld by the		State	
	de	eposit	T	reasury	by t	the SBA		SBA		Treasury	Total
Pooled cash and cash equivalents	\$	753	\$	9,716	\$	62	\$	40,278	\$	508,405	\$ 559,214
Restricted cash and cash equivalents		_		3,005		169		_		26,528	29,702
Unrestricted investments		_		_		_		50.613		_	50.613

For the years ended June 30, 2022 and 2021, the bank balance for cash on deposit was \$178 and \$690, respectively, all of which was insured by the Federal Deposit Insurance Corporation ("FDIC") or collateralized pursuant to Chapter 280, Florida Statutes.

12,721

753

172,549

263,440 \$

534,933

231

172,549

812,078

As of June 30, 2022 and 2021, U.S. government securities held by the SBA are classified as level 2 investments under the fair value hierarchy. Further information on the types of cash and cash equivalents held by the SBA can be obtained by contacting the Chief Operating & Financial Officer, State Board of Administration of Florida, 1801 Hermitage Boulevard, Suite 101, Tallahassee, Florida 32308, or by calling (850) 488-4406.

Pooled investments with the State Treasury, which are included in cash and cash equivalents, are based on fair value and no allocation is made as to the System's share or level classification. These cash equivalents are liquid and the System can make deposits or draw on them as needed. Further information on the types of cash and cash equivalents held by the State Treasury is disclosed in the notes of the State ACFR.

The System's investments are subject to the investment policies of the State Treasury and SBA, and the System does not have an investment policy that further limits credit risk, interest rate risk, or foreign currency risk.

Credit Risk

Restricted investments

Totals

Credit risk exists when there is a possibility that the issuer or other counterparty to an investment may be unable to fulfill its obligations. GASB Statement No. 40, *Deposit and Investment Risk Disclosures* — an Amendment of GASB Statement No. 3 ("GASB 40"), requires the disclosure of nationally-recognized credit quality ratings of investments in debt securities, as well as investments in external investment pools, money market funds, bond mutual funds, and other pooled investments of fixed-income securities existing at year end, such as Standard & Poor's Ratings Services, Moody's Investors Service, or Fitch Ratings. Excluded from such disclosure requirements are U.S. government obligations and obligations explicitly guaranteed by the U.S. government, since those investments are deemed to have no exposure to credit risk.

FISCAL YEARS ENDED JUNE 30, 2022 and 2021

(dollar amounts presented in thousands (\$000) unless otherwise noted)

The Florida Treasury Investment Pool is rated by Standard & Poor's Ratings Services. The rating at June 30, 2022 and 2021 was AA-f.

Custodial Credit Risk

Custodial credit risk for deposits exists when, in the event of the failure of a depository financial institution, a government may be unable to recover deposits or recover collateral securities that are in possession of an outside party. Custodial credit risk for investments exists when, in the event of the failure of the counterparty to a transaction, a government may be unable to recover the value of the investment or collateral securities that are in the possession of an outside party. The State's policies regarding controls and safeguards over custodial credit risk can be found in the State's ACFR. The SBA's custodial credit risk policy states that custodial credit risk will be minimized through the use of trust accounts maintained at top-tier third-party custodian banks. To the extent possible, negotiated trust and custody contracts require that all deposits, investments, and collateral be held in accounts in the SBA's name apart from the assets of the custodian banks.

Concentration of Credit Risk

Increased risk of loss occurs as more investments are acquired from one issuer (i.e., lack of diversification). This results in a concentration of credit risk. GASB 40 requires disclosures of investments by amount and issuer for any issuer that represents five percent or more of total investments. This requirement does not apply to investments issued or explicitly guaranteed by the U.S. government or investments in external investment pools, such as those that the System makes through the State's general pool of investments.

Foreign Currency Risk

Foreign currency risk exists when there is a possibility that changes in exchange rates could adversely affect an investment's or deposit's fair value. GASB 40 requires disclosures of value in U.S. dollars by foreign currency denomination and by investment type for investments denominated in foreign currencies. The State's policies regarding controls and safeguards over foreign currency risk can be found in the State's ACFR. For the years ended June 30, 2022 and 2021, the System was not exposed to any foreign currency risks.

Interest Rate Risk

Interest rate risk exists when there is a possibility that changes in interest rates could adversely affect an investment's fair value. Through its investment policy, the State Treasury manages its exposure to interest rate risk by limiting either the maturities or durations of the various investment strategies used for the investment pool. In addition, interest rate risk exposure, in some cases, is managed by limiting the maximum weighted average maturity gap. The maximum weighted average maturity gap is defined as the difference between the weighted average days to maturity of the portfolio minus the weighted average days to maturity of the liabilities. The SBA manages its exposure to interest rate risk through various investment policies. Additional information pertaining to the maturities of investments held by the State Treasury and SBA, as well as information regarding interest rate risk, can be found in the State's ACFR.

FISCAL YEARS ENDED JUNE 30, 2022 and 2021

(dollar amounts presented in thousands (\$000) unless otherwise noted)

3. DUE FROM/TO GOVERNMENTAL AGENCIES

The System enters into various agreements with the Department and other governmental agencies in the regular course of operations. At June 30, 2022 and 2021, amounts due from/to governmental agencies consisted of the following:

	2022	 2021
Due from governmental agencies:		
Due from the Department	\$ 75,325	\$ 64,483
Due from the Department of Financial Services	3,605	4,146
Due from other governments	203	 193
Total due from governmental agencies	\$ 79,133	\$ 68,822
Due to governmental agencies:		
June operations, maintenance, in-house and overhead reimbursement	\$ 43,862	\$ 36,114
State Infrastructure Bank loans	16,529	19,746
Due to other governments	142	 76
Total due to governmental agencies	60,533	55,936
Less current portion	(47,222)	 (39,407)
Total due to governmental agencies — less current portion	\$ 13,311	\$ 16,529

Due from the Department

Amounts due from the Department were primarily comprised of toll revenues collected from customers and held in a Department fund. These toll revenues were subsequently remitted to the System.

Due from the Department of Financial Services

Amounts due from the Department of Financial Services ("DFS") were attributed to escrow deposits held by DFS on behalf of local governments and organizations to fund certain construction costs. Pursuant to the agreement between the System and the local governments, the System is required to incur the construction costs before the deposits are released from escrow.

State Infrastructure Bank Loans

State Infrastructure Bank ("SIB") loans were established in 1997 as a pilot program for eight states, which allows those states to capitalize the SIB loans with up to 10% of their Federal Highway apportionments. The SIB acts as a revolving fund to provide assistance in the form of interest free loans, credit enhancements, capital reserves, subsidized interest rates, or to provide other debt financing security. In fiscal year 2005, the System received the last advance for Seminole Expressway, Project 2, with the balance due in installments through 2026. A SIB loan is also being utilized for interest cost subsidies, which will be fully repaid by fiscal year 2034. The repayment of these loans is subordinate to the repayment of bonded debt.

FISCAL YEARS ENDED JUNE 30, 2022 and 2021

(dollar amounts presented in thousands (\$000) unless otherwise noted)

The following table presents maturities of SIB loans at June 30, 2022:

2023	\$ 3,218
2024	3,218
2025	3,218
2026	1,356
2027	736
2028-2032	3,680
2033-2034	1,103
Total	\$ 16,529

Payments and Reimbursements to the Department

Transactions between the System and other funds of the Department consist of reimbursements made by the System to the Department. Reimbursements include amounts arising from the use of Department personnel, equipment and materials, and charges incurred from independent suppliers and contractors who are paid directly by the Department on behalf of the System. For the years ended June 30, 2022 and 2021, the System made reimbursements to the Department of \$230,614 and \$247,699, respectively.

FISCAL YEARS ENDED JUNE 30, 2022 and 2021

(dollar amounts presented in thousands (\$000) unless otherwise noted)

4. CAPITAL ASSETS

Changes in the System's capital assets for fiscal years ended June 30, 2022 and 2021 are shown below:

		Fiscal Y	ear Ended June	30, 2022	
	Beginning	Transfers	Additions	Retirements	Ending
Nondepreciable capital assets:					
Construction in progress	\$ 1,832,271	\$ (996,251)	\$ 527,386	\$ -	\$ 1,363,406
Land	1,008,183	-	67,747	(120)	1,075,810
Buildings	82,687	-	-	-	82,687
Infrastructure	9,551,921	898,357		(249)	10,450,029
Total nondepreciable capital assets	12,475,062	(97,894)	595,133	(369)	12,971,932
Depreciable capital assets:					
Buildings and improvements	264,836	82,311	547	(6,664)	341,030
Furniture and equipment	338,360	15,583	832	(14,547)	340,228
Intangible assets	83,277	-	-	-	83,277
Total depreciable capital assets — gross	686,473	97,894	1,379	(21,211)	764,535
Less accumulated depreciation:					
Buildings and improvements	(145,893)	-	(9,315)	4,786	(150,422
Furniture and equipment	(256,452)	-	(29,961)	13,915	(272,498
Intangible assets	(79,994)	-	(3,283)	-	(83,277
Total accumulated depreciation	(482,339)	-	(42,559)	18,701	(506,197
Total depreciable capital assets — net	204,134	97,894	(41,180)	(2,510)	258,338
Fotal capital assets	\$ 12,679,196	\$ -	\$ 553,953	\$ (2,879)	\$ 13,230,270
			ear Ended June		
	Beginning	Transfers	Additions	Retirements	Ending
Nondepreciable capital assets:	A 1712150		A - 1 - 10	Φ.	
Construction in progress	\$ 1,542,468	\$ (457,916)	\$ 747,719	\$ -	\$ 1,832,271
Land	979,157	-	29,954	(928)	1,008,183
Buildings	82,687	-	-	-	82,687
Infrastructure	9,121,318	431,448		(845)	9,551,921
Total nondepreciable capital assets	11,725,630	(26,468)	777,673	(1,773)	12,475,062
Depreciable capital assets:					
	251 755	16,453	1,157	(4,529)	264,836
Buildings and improvements	251,755	,		. , ,	,
Furniture and equipment	332,435	10,180	2,585	(6,840)	338,360
Furniture and equipment Intangible assets	332,435 83,277	10,180	2,585	(6,840)	338,360 83,277
Furniture and equipment Intangible assets Total depreciable capital assets — gross	332,435	,		. , ,	338,360 83,277
Furniture and equipment Intangible assets Total depreciable capital assets — gross Less accumulated depreciation:	332,435 83,277 667,467	10,180	2,585	(6,840)	338,360 83,277 686,473
Furniture and equipment Intangible assets Total depreciable capital assets — gross Less accumulated depreciation: Buildings and improvements	332,435 83,277 667,467 (140,525)	10,180	2,585 - 3,742 (8,713)	(6,840) - (11,369) 3,345	338,360 83,277 686,473 (145,893
Furniture and equipment Intangible assets Total depreciable capital assets — gross Less accumulated depreciation: Buildings and improvements Furniture and equipment	332,435 83,277 667,467 (140,525) (228,310)	10,180	2,585 - 3,742 (8,713) (33,771)	(6,840)	338,360 83,277 686,473 (145,893 (256,452
Furniture and equipment Intangible assets Total depreciable capital assets — gross Less accumulated depreciation: Buildings and improvements Furniture and equipment Intangible assets	332,435 83,277 667,467 (140,525) (228,310) (63,298)	10,180 - 26,633 - (165)	2,585 - 3,742 (8,713) (33,771) (16,696)	(6,840) - (11,369) 3,345 5,794	338,360 83,277 686,473 (145,893 (256,452 (79,994
Furniture and equipment Intangible assets Total depreciable capital assets — gross Less accumulated depreciation: Buildings and improvements Furniture and equipment	332,435 83,277 667,467 (140,525) (228,310)	10,180 - 26,633 - (165)	2,585 - 3,742 (8,713) (33,771)	(6,840) - (11,369) 3,345 5,794	338,360 83,277 686,473 (145,893) (256,452) (79,994) (482,339)

Total capital assets

\$ 11,960,964 \$ -

\$ 722,235 \$ (4,003) \$ 12,679,196

FISCAL YEARS ENDED JUNE 30, 2022 and 2021

(dollar amounts presented in thousands (\$000) unless otherwise noted)

5. SERVICE CONCESSION ARRANGEMENT RECEIVABLE

In April 2009, the System entered into an Agreement (the "Agreement") with Areas USA FLTP, LLC (the "Operator") to reconstruct and operate eight service plazas along the Mainline through January 2040. Pursuant to the Agreement, the System retains ownership of the assets (service plazas) and the Operator is required to return the assets in their original or enhanced condition. The concession fees per the Agreement are based on a fixed monthly rental payment, or a percentage of revenue generated, whichever is greater. The Agreement meets all the criteria of GASB Statement No. 60, Accounting and Financial Reporting for Service Concession Arrangements.

When reconstruction of a service plaza is completed by the Operator, the System records an addition to deferred inflows of resources, which is equal to the difference between the fair value of the asset and the System's obligations, and is subsequently amortized over the remaining term of the agreement. See *Note 7 – Deferred Outflows of Resources and Deferred Inflows of Resources*.

Additionally, to account for the guaranteed minimum payment component of the Agreement, a service concession arrangement ("SCA") receivable is recorded by the System with a corresponding entry to deferred inflows of resources, which is equal to the present value of the fixed component of the guaranteed minimum payment.

Activity within the System's service concession arrangements receivable and lease for the fiscal years ended June 30, 2022 and 2021 is shown below:

	2022	2021
Beginning balance — SCA receivable	\$ 72,941	\$ 75,182
Guaranteed payments, excluding interest income	(2,353)	(2,241)
Ending balance — SCA receivable	\$ 70,588	\$ 72,941
SCA receivable — current	\$ 2,471	\$ 2,353
SCA receivable — non-current	68,117	70,588
Ending balance — SCA receivable	\$ 70,588	\$ 72,941

Total service plaza concessions revenue, including additional fees and consumer price index adjustments, was \$7,789 and \$8,159 for fiscal years 2022 and 2021, respectively, and is included in the Statements of Revenues, Expenses, and Changes in Net Position as a component of concessions and other.

6. LEASE RECEIVABLE

In March 2018, the System entered into a Lease Agreement (the "Lease Agreement") with All Aboard Florida – Operations LLC (the "Lessee") to lease portions of property to provide a right-of-way for the construction, operation, and maintenance of an intercity passenger rail service. The Lease Agreement is for 50 years, renewable for an additional 49 years and meets all the criteria of GASB Statement No. 87, *Leases*.

As of June 30, 2022 and 2021, the System's receivable for lease payments was \$4,774 and \$4,675, respectively, and is included in the Statements of Net Position as a component of other noncurrent assets. Total lease and interest payments received were \$138 and \$91 for fiscal years 2022 and 2021, respectively. See *Note 7 – Deferred Outflows of Resources and Deferred Inflows of Resources*.

FISCAL YEARS ENDED JUNE 30, 2022 and 2021

(dollar amounts presented in thousands (\$000) unless otherwise noted)

7. DEFERRED OUTFLOWS OF RESOURCES AND DEFERRED INFLOWS OF RESOURCES

Deferred Outflows of Resources

In accordance with GASB Statement No. 65, *Items Previously Reported as Assets and Liabilities*, losses on bond refunding equal the difference between the reacquisition price and the carrying value of the refunded debt which are reclassified to deferred outflows of resources. The deferred outflows of resources are amortized and recognized as interest expense in a systematic and rational manner over the shorter of the remaining term of the refunded debt or the new debt. See *Note 8 – Bonds Payable*.

The following table presents activity of deferred outflows of resources for the fiscal years ended June 30, 2022 and 2021, respectively:

	 2022	 2021
Beginning balance	\$ 21,281	\$ 25,304
Refunded bonds:		
Reacquisition price over carrying amount	1,206	109
Defeasance	(3,175)	-
Amortization	 (3,860)	 (4,132)
Ending balance	\$ 15,452	\$ 21,281

In April 2022, the System issued \$178,295 in revenue bonds with coupon rates of five percent, to refund certain outstanding revenue bonds. The net proceeds of \$205,802, after payment of \$515 for issuance costs, plus an additional \$12,480 of existing monies, were used to purchase U.S. government securities. Those securities were deposited in an irrevocable trust with an escrow agent to provide for all future debt service payments on bonds. As a result, the bonds are considered to be defeased, and the liability has been removed from the System's financial statements. The refunding reduces the System's aggregate debt service payment by \$25,694 through fiscal year 2033, resulting in a present value of savings of \$22,836.

In April 2021, the System issued \$76,345 in revenue bonds with coupon rates ranging from two to five percent, to refund certain outstanding revenue bonds. The net proceeds of \$86,266, after payment of \$902 for issuance costs, plus an additional \$5,607 of existing monies, were used to purchase U.S. government securities. Those securities were deposited in an irrevocable trust with an escrow agent to provide for all future debt service payments on bonds. As a result, the bonds are considered to be defeased, and the liability has been removed from the System's financial statements. The refunding reduces the System's aggregate debt service payment by \$31,879 through fiscal year 2041, resulting in a present value of savings of \$26,581.

There was no outstanding in-substance defeased debt as of June 30, 2022 and June 30, 2021.

Deferred Inflows of Resources

The System presents activity of deferred inflows of resources for the following sources, as described in *Note* 5 – *Service Concession Arrangement Receivable* and *Note* 6 – *Lease Receivable*, for the fiscal years ended June 30, 2022 and 2021, respectively:

	 2022	2021
Service concession arrangement:		
Beginning balance	\$ (127,758)	\$ (134,632)
Amortization	 6,874	 6,874
Ending balance	(120,884)	(127,758)
Lease:		
Beginning balance	(4,442)	-
Lease additions (GASB 87)	-	(4,537)
Amortization	97	 95
Ending balance	(4,345)	(4,442)
Ending balance - deferred inflows of resources	\$ (125,229)	\$ (132,200)

FISCAL YEARS ENDED JUNE 30, 2022 and 2021

(dollar amounts presented in thousands (\$000) unless otherwise noted)

8. BONDS PAYABLE

Revenue bonds and the interest payable thereon are obligations of the System, secured by and payable from the pledge of the System's net revenues. Bonds payable as of June 30, 2022 and 2021 were as follows:

				Bonds Payable at June 30, 2022								Bonds Payable at June 30, 2021					
Issuance										Maturing in							
Series	An	nount	Interest Rates	Serial Bonds		Term Bonds		Total Bonds		Fiscal Year	Serial Bonds		Term Bonds		T	otal Bonds	
2022B	\$ 1	144,025	4.00% - 5.00%	\$	106,285	\$	37,740	\$	144,025	2023 - 2052	\$	-	\$	-	\$	-	
2022A	1	178,295	5.00%		178,295		-		178,295	2023 - 2033		-		-		-	
2021C	2	272,830	2.38% - 5.00%		158,085		111,615		269,700	2023 - 2051		-		-		-	
2021B	2	239,835	1.75% - 5.00%		191,750		44,400		236,150	2023 - 2051		-		-		-	
2021A		76,345	2.00% - 5.00%		64,505		9,405		73,910	2023 - 2041		66,940		9,405		76,345	
2020B	1	194,350	2.00% - 5.00%		136,900		51,850		188,750	2023 - 2050		140,690		51,850		192,540	
2020A	1	190,745	3.00% - 5.00%		179,650		-		179,650	2023 - 2040		185,330		-		185,330	
2019B	1	177,930	3.00% - 5.00%		126,010		43,720		169,730	2023 - 2049		129,355		43,720		173,075	
2019A	2	224,455	4.00% - 5.00%		203,410		-		203,410	2023 - 2039		211,155		-		211,155	
2018A	2	299,975	4.00% - 5.00%		216,150		65,720		281,870	2023 - 2048		221,590		65,720		287,310	
2017A	1	131,885	4.00% - 5.00%		36,625		-		36,625	2023 - 2030		53,000		-		53,000	
2016C	1	142,595	4.00% - 5.00%		118,600		-		118,600	2023 - 2037		123,880		-		123,880	
2016B	1	113,350	2.50% - 5.00%		63,750		-		63,750	2023 - 2027		73,060		-		73,060	
2016A	1	173,385	3.00% - 5.00%		128,835		-		128,835	2023 - 2036		137,195		-		137,195	
2015B	1	195,875	3.00% - 5.00%		154,750		-		154,750	2023 - 2036		162,465		-		162,465	
2015A	2	241,480	2.95% - 5.00%		144,485		44,700		189,185	2023 - 2045		153,080		44,700		197,780	
2014A	2	223,580	3.25% - 5.00%		168,450		35,520		203,970	2023 - 2044		171,390		35,520		206,910	
2013C	2	267,405	4.00% - 5.00%		180,500		-		180,500	2023 - 2043		193,145		-		193,145	
2013B	2	206,035	5.00%		-		-		-	2023 - 2022		8,020		-		8,020	
2013A	1	183,140	5.00%		56,190		-		56,190	2023 - 2025		73,015		-		73,015	
2012A	3	306,065	2.88% - 5.00%				47,835		47,835	2023 - 2042		225,335		47,835		273,170	
			Subtotal	\$	2,613,225	\$	492,505	\$	3,105,730		\$	2,328,645	\$	298,750	\$	2,627,395	
Unamortized bond premium — net									216,870							162,167	
	7						3,322,600							2,789,562			
	rent portion						(142,125)							(135,595)			
Lon	ortion of b					\$	3,180,475						\$	2,653,967			

FISCAL YEARS ENDED JUNE 30, 2022 and 2021

(dollar amounts presented in thousands (\$000) unless otherwise noted)

As of June 30, 2022, debt service requirements to maturity, including interest at fixed rates, were as follows:

Maturing		Principal		Interest	 Total			
2023	\$	142,125	\$	124,842	\$ 266,967			
2024	148,175			117,736	265,911			
2025		155,085		110,327	265,412			
2026		142,100		102,573	244,673			
2027		147,820		95,965	243,785			
2028-2032		662,800		385,776	1,048,576			
2033-2037		674,935		238,187	913,122			
2038-2042		485,120		132,198	617,318			
2043-2047		349,765		61,579	411,344			
2048-2052		197,805		13,826	 211,631			
Total		3,105,730	\$	1,383,009	\$ 4,488,739			

Bond Sales

In May 2022, the State of Florida issued \$144,025 State of Florida, Department of Transportation Turnpike Revenue Bonds, Series 2022B ("2022B Bonds"), to finance capital improvements and pay cost of issuance.

In April 2022, the State of Florida issued \$178,295 State of Florida, Department of Transportation Turnpike Revenue Refunding Bonds, Series 2022A ("2022A Bonds"), to refund a portion of the outstanding State of Florida, Department of Transportation Turnpike Revenue Bonds Series 2012A, and to pay costs of issuance.

In October 2021, the State of Florida issued \$272,830 State of Florida, Department of Transportation Turnpike Revenue Bonds, Series 2021C ("2021C Bonds"), to finance capital improvements and pay cost of issuance.

In August 2021, the State of Florida issued \$239,835 State of Florida, Department of Transportation Turnpike Revenue Bonds, Series 2021B ("2021B Bonds"), to finance capital improvements, fund a reserve account, and pay cost of issuance.

In April 2021, the State of Florida issued \$76,345 State of Florida, Department of Transportation Turnpike Revenue Refunding Bonds, Series 2021A ("2021A Bonds"), to refund a portion of the outstanding State of Florida, Department of Transportation Turnpike Revenue Bonds Series 2011A, and to pay costs of issuance.

In January 2021, the State of Florida issued \$194,350 State of Florida, Department of Transportation Turnpike Revenue Bonds, Series 2020B ("2020B Bonds"), to finance capital improvements, fund a reserve account, and pay cost of issuance.

Bond Refunding

The System participates in refunding of outstanding debt to take advantage of a general reduction in interest rates to reduce future debt service costs. Gains or losses resulting from refunding are recorded as deferred outflows or inflows of resources. For further discussion, see *Note 7 – Deferred Outflows of Resources and Deferred Inflows of Resources*.

Bond Covenants

In October 1988, the SBA, Division of Bond Finance, approved a resolution authorizing the issuance of bonds to provide for the financing of acquisition and construction of System projects or the refunding of such bonds. The resolution was last amended and restated in May 2005. The principal and interest on such bonds are payable solely from the System's net revenues pledged for their payment, defined as operating revenues less operations and maintenance expense. Pursuant to legislation adopted in 1997, the Department covenanted to pay all costs of operations and maintenance expense of the System from the State Transportation Trust Fund, in effect making 100% of the System's gross revenues available for debt service.

As of June 30, 2022 and 2021, the System's total pledged amounts, consisting of outstanding principal and future interest payments, were \$4,488,739 and \$3,746,801, respectively. The System recognized net revenues of \$901,513 and \$759,548 in fiscal years 2022 and 2021, respectively, and made principal and interest payments on outstanding bonds totaling \$264,712 and \$257,795, respectively.

FISCAL YEARS ENDED JUNE 30, 2022 and 2021

(dollar amounts presented in thousands (\$000) unless otherwise noted)

An amendment to the resolution, adopted on December 4, 2018, permits the issuance of bonds without a debt service reserve, and reduces the requirement for the reserve account. This amendment became effective upon receipt of written consent of the Registered Owners of more than 50% in principal amount of the bonds then outstanding. Upon issuance of the 2021C Bonds, with a delivery date of November 9, 2021, more than 50% of the Registered Owners have consented to the amendment and it is effective in accordance with Section 7.03 of the resolution.

The resolution also requires the System to maintain a debt service coverage ratio of at least 1.20. As of June 30, 2022 and 2021, the System's debt service coverage ratio was 3.41 and 2.95, respectively, and is in compliance with its bond covenants.

9. CHANGES IN NONCURRENT LIABILITIES

		Fiscal Year Ended June 30, 2022										
	Beginning		Additions		Reductions		Ending		Due Within One Year			Noncurrent Portion
Bonds payable:												
Revenue bonds		2,627,395	\$	834,985	\$	(356,650)	\$	3,105,730	\$	142,125	\$	2,963,605
Issuance premiums		162,167		88,981		(34,278)		216,870		-		216,870
Total bonds payable		2,789,562		923,966		(390,928)		3,322,600		142,125		3,180,475
Due to governmental agencies:												
State Infrastructure Bank loans		19,746		-		(3,217)		16,529		3,218		13,311
Total noncurrent liabilities		2,809,308	\$	923,966	\$	(394,145)	\$	3,339,129	\$	145,343	\$	3,193,786

		Fiscal Year Ended June 30, 2021											
		Beginning		Additions		Reductions		Ending		Due Within One Year		Noncurrent Portion	
Bonds payable:													
Revenue bonds		2,586,530	\$	270,695	\$	(229,830)	\$	2,627,395	\$	135,595	\$	2,491,800	
Issuance premiums		168,120		24,913		(30,866)		162,167		-		162,167	
Total bonds payable		2,754,650		295,608		(260,696)		2,789,562		135,595		2,653,967	
Due to governmental agencies:													
State Infrastructure Bank loans		22,964		-		(3,218)		19,746		3,217		16,529	
Total noncurrent liabilities		2,777,614	\$	295,608	\$	(263,914)	\$	2,809,308	\$	138,812	\$	2,670,496	

10. EMPLOYEE BENEFITS

Pensions

Florida Retirement System — The Department, including the employees assigned to the System, participates in the Florida Retirement System ("FRS"), a cost-sharing multiple-employer public-employee retirement system administered by the State of Florida, Department of Management Services, Division of Retirement, to provide retirement and survivor benefits to participating public employees. Chapter 121, Florida Statutes, establishes the authority for participant eligibility, contribution requirements, vesting eligibility, and benefit provisions.

An amount representing pension benefits for current personnel assigned to the System is charged to the System through an overhead rate assessed by the Department in the period the benefits are earned.

NOTES TO THE FINANCIAL STATEMENTS

FISCAL YEARS ENDED JUNE 30, 2022 and 2021

(dollar amounts presented in thousands (\$000) unless otherwise noted)

Retiree Health Insurance Subsidy Program — In 1987, the Florida Legislature established through Section 112.363, Florida Statutes, the retiree Health Insurance Subsidy ("HIS") to assist retirees of all State-administered retirement systems in paying health insurance costs. The retiree HIS is a cost-sharing multiple-employer defined-benefit pension plan. Eligible retirees or beneficiaries receive a monthly retiree health insurance subsidy payment equal to the number of years of creditable service completed at the time of retirement multiplied by five dollars. The payments to individual retirees or beneficiaries were at least thirty dollars, but not more than one hundred and fifty dollars per month during each of the fiscal years. To be eligible to receive the retiree HIS, a retiree under any State administered retirement system must provide proof of health insurance coverage, which can include Medicare.

An amount for the retiree health insurance subsidy program for personnel assigned to the System is charged to the System through an overhead rate assessed by the Department in the period the benefits are earned.

The State of Florida applies the guidance in GASB Statement No. 68, *Accounting and Financial Reporting for Pensions*, in accounting for the FRS and HIS. The Department of Financial Services ("DFS") has determined that the System is not a payor fund for the purpose of liquidating the pension and HIS liabilities, therefore, no net pension liability or related deferred amounts are reported in the financial statements of the System. An actuarial valuation has been performed for both plans. Personnel assigned to the System were included in the actuarial analysis and are part of the total pension liabilities, the net pension liabilities, and the plan net positions disclosed in the notes and other required supplementary information of the ACFR of the State of Florida, which may be obtained from the DFS. The FRS also issues a publicly-available financial report that includes financial statements and required supplementary information. This report may be obtained by contacting the State of Florida, Department of Management Services, Division of Retirement, Research, Education and Policy Section, P.O. Box 9000, Tallahassee, Florida 32315-9000, or by calling (850) 488-5706.

Other Postemployment Benefits ("OPEB")

The System participates in the State Employees' Health Insurance Program, a cost-sharing multiple-employer defined-benefit plan administered by the State of Florida, Department of Management Services, Division of State Group Insurance, to provide group health benefits. Section 110.123, Florida Statutes, provides that retirees may participate in the State's group health insurance programs. Although premiums are paid by the retiree, the premium cost to the retiree is implicitly subsidized by the pooling of claims experience with existing State employees, resulting in a single premium determination.

The DFS has determined that the System is not a payor fund for the purpose of liquidating the net OPEB liability, therefore no net OPEB liability or related deferral amounts are reported in the financial statements of the System. An actuarial valuation has been performed for the plan. Personnel assigned to the System were included in the actuarial analysis and are part of the total OPEB liability, net OPEB liability, and plan net position disclosed in the notes and other required supplementary information of the ACFR of the State of Florida, which may be obtained from the DFS.

An amount representing group insurance benefits for current personnel assigned to the System is charged to the System through an overhead rate assessed by the Department in the period the benefits are earned.

Deferred Compensation Plan

The System, through the State of Florida, offers its employees a deferred compensation plan created in accordance with Section 457 of the Internal Revenue Code. In accordance with Section 112.215, Florida Statutes, the plan is available to all regular payroll State employees and permits them to defer a portion of their salaries until future years. The deferred compensation is not available to employees until termination, retirement, death, or an unforeseeable financial emergency.

All amounts of compensation deferred under the plan, all property and rights purchased with those amounts, and all income attributable to those amounts, property, or rights are, notwithstanding the mandates of 26 U.S.C. s. 457(b)(6) specifically all of the assets specified in subparagraph 1, held in trust for the exclusive benefit of participants and their beneficiaries as mandated by 26 U.S.C. s. 457(g)(1).

The System does not contribute to the plan. Participation under the plan is solely at the discretion of the employee. The State has no liability for losses under the plan, but does have the duty of due care that would be required to an ordinary and prudent investor. Pursuant to Section 112.215, Florida Statutes, the Deferred Compensation Trust Fund resides in the State Treasury.

NOTES TO THE FINANCIAL STATEMENTS

FISCAL YEARS ENDED JUNE 30, 2022 and 2021

(dollar amounts presented in thousands (\$000) unless otherwise noted)

Compensated Absences

Personnel assigned to the System earn the right to be compensated during absences for vacation and illness. Within the limits established by law or rule, the value of unused leave benefits will be paid to employees by the Department upon separation from State service.

The cost of vacation and vested sick leave benefits is charged to the System through an overhead rate assessed by the Department in the period the benefits are paid. The liability for accrued leave is recorded by the Department, which is responsible for paying accrued leave when it is taken. No liability is reported in the System's financial statements.

11. COMMITMENTS AND CONTINGENCIES

Commitments on outstanding construction, operations, maintenance, and other service contracts totaled approximately \$1.4 billion and \$1.5 billion on June 30, 2022 and June 30, 2021, respectively.

The System is contingently liable with respect to lawsuits and other claims incidental to the ordinary course of its operations. In the opinion of System Management, based on the advice of Department legal counsel, the ultimate disposition of these lawsuits and claims will not have a material adverse effect on the System's financial position or results of operations.

Risk Management

The System participates in various insurance programs established by the State of Florida for property and casualty losses and employee health insurance. Coverages include property, general liability, automobile liability, workers' compensation, and federal civil rights actions. The System reimburses the Department for certain costs, a portion of which covers the related policy premiums. The System is not responsible for losses incurred within the State's insurance programs. Additionally, the System obtains conventional coverage for damage to System bridges, facilities, and eligible business interruptions. No losses were incurred in fiscal years 2022, 2021 or 2020 that exceeded coverages.

12. SUBSEQUENT EVENTS

In November 2022, the State of Florida issued \$191.9 million State of Florida, Department of Transportation Turnpike Revenue Bonds, Series 2022C ("2022C bonds") to finance a portion of capital improvements and pay costs of issuance.

REQUIRED SUPPLEMENTARY INFORMATION OTHER THAN MANAGEMENT'S DISCUSSION AND ANALYSIS

(unaudited)

FLORIDA'S TURNPIKE SYSTEM DEPARTMENT OF TRANSPORTATION STATE OF FLORIDA

REQUIRED SUPPLEMENTARY INFORMATION (UNAUDITED)

TREND DATA ON THE SYSTEM'S INFRASTRUCTURE CONDITION

Infrastructure Assets Reported Using the Modified Approach

Pursuant to GASB Statement No. 34, *Basic Financial Statements* — and *Management's Discussion and Analysis* — for State and Local Governments, the System adopted an alternative method of recording depreciation expense on its infrastructure assets (highway system and improvements). Under this alternative method, referred to as the modified approach, the System expenses certain maintenance and preservation costs and, consequently, does not report depreciation expense related to infrastructure. As of June 30, 2022, System assets accounted for under the modified approach include 511 centerline miles of roadway and 731 bridges.

In using this modified approach, the System relies on the Department to maintain an asset management system that has an up-to-date inventory of System infrastructure assets and to perform condition assessments of those assets, summarizing the results using a measurement scale. Using these results, System Management estimates the annual amount to maintain and preserve its infrastructure at a condition level established and disclosed by the System. System Management also documents the annual amount expensed to maintain and preserve its infrastructure at or above the established condition level.

Department Condition and Maintenance Programs

Resurfacing Program – Road pavements require periodic resurfacing. The frequency of resurfacing depends on the volume of traffic, type of traffic, pavement material variability, and weather conditions. Resurfacing preserves the structural integrity of highway pavement and includes pavement resurfacing, pavement rehabilitation, and minor reconstruction.

The Department conducts an annual pavement condition survey. Pavements are rated on a scale of 0 to 10 (with 10 being the best) in each of three criteria: ride smoothness, pavement cracking, and wheel path rutting. Ride smoothness is what the motorist experiences; it directly affects motor vehicle operation costs. Pavement cracking refers to the structural deterioration of the pavement, which leads to loss of smoothness and deterioration of the road base by water seepage if not corrected. Wheel path ruts are depressions in pavement caused by heavy use. Ride smoothness and wheel path rutting are measured mechanically, using lasers. Pavement cracking is determined through visual observation by experienced survey crews.

The condition rating scales are set by a statewide committee of pavement engineers, so that a pavement segment receiving a rating of 6 or less in any of the three rating criteria is designated a deficient pavement segment. The standard is to ensure that 80% of the pavement on the System's roadways has a score greater than 6 in all three criteria.

Bridge Repair and Replacement Program – The System's bridge repair program emphasizes periodic maintenance and specified rehabilitation work activities on System bridge structures. The primary focus is on the replacement of structurally deficient or weight-restricted bridges. In addition, this program addresses bridges that require structural repair, but which are more cost effective to replace.

The Department conducts bridge condition surveys using the National Bridge Inspection ("NBI") Standards to determine condition ratings. Each bridge is inspected at least once every two years. During the inspection process, the major components, such as deck, superstructure, and substructure, are assigned a condition rating. The condition rating ranges from 0 to 9. A rating of 8 to 9 is excellent, which indicates that no repairs are necessary. A rating of 6 to 7 is good, which indicates that minor repairs are required. A rating below 5 identifies bridges needing major repairs or replacement. A rating of 4 or less for deck, superstructure, and substructure, is generally indicative of a structurally deficient bridge. The standard is to ensure that 90% of all System bridges exceed a rating of 5 and do not need major repairs or replacement.

Routine Maintenance Program – The System is responsible for managing and performing routine maintenance on its roadways. Routine maintenance includes many activities, such as highway repair, roadside upkeep, emergency response, maintaining signs, roadway striping, and keeping storm drains clear and structurally sound.

FLORIDA'S TURNPIKE SYSTEM DEPARTMENT OF TRANSPORTATION STATE OF FLORIDA

REQUIRED SUPPLEMENTARY INFORMATION (UNAUDITED)

The Department monitors the quality and effectiveness of the System's routine maintenance program by periodic surveys using the Maintenance Rating Program ("MRP"). The Department has used the MRP since 1985 to evaluate routine maintenance in five broad categories: roadway, roadside, vegetation and aesthetics, traffic services, and drainage. The MRP results in a maintenance rating of 1 to 100 for each category, as well as an overall rating for the System's routine maintenance performance. The Department sets the overall MRP rating standard at 80. Management is committed to investing in future projects that are necessary to adequately preserve the System's infrastructure.

The following table presents the System's infrastructure condition ratings:

	Infrastructure Condition Ratings					
	2022	2021	2020			
Percentage of pavement meeting Department standards	95%	96%	97%			
Percentage of bridges meeting Department standards	99%	99%	99%			
Overall routine maintenance rating	90	88	86			

The following table presents a comparison of budgeted-to-actual maintenance and preservation costs:

(\$ in thousands)	 Budget		Actual		Over (Under)	
2022	\$ 212,185	\$	199,319	\$	(12,866)	
2021	248,185		239,404		(8,781)	
2020	259,864		219,697		(40,167)	
2019	189,437		187,970		(1,467)	
2018	170,425		138,460		(31,965)	

Budgeted costs are based on a cash basis, while actual costs are reported under the accrual basis of accounting. For fiscal years 2018 to 2022, the variance of budgeted-to-actual costs is attributable to the timing of preservation projects and a conservative budget process to maintain the infrastructure above established condition standards. Actual amounts expended in maintaining this standard are often below budget.

Certification of Covenant to Pay Costs of Operation and Maintenance

As authorized by Section 206.46 (5), Florida Statutes and for as long as Bonds are outstanding, the Florida Department of Transportation (the "Department") hereby covenants and agrees to the following procedures and provisions in order to ensure that all costs of operation and maintenance of the Florida Turnpike System shall be paid from monies in the State Transportation Trust Fund. If revenues are sufficient, the State Transportation Trust Fund will be reimbursed from monies deposited to the Turnpike General Reserve Fund, after making all prior payments for debt service and other bond resolution accounts as needed to protect the security of Bondholders and the integrity of the Florida Turnpike System. (See Exhibit I) This Covenant is contingent upon the terms hereof being approved by the Circuit Court of the Second Judicial Circuit of Florida in a validation final judgement.

ARTICLE 1 <u>Definitions</u>

Section 101. Terms contained in this Certification shall have the same meanings as are defined in the resolution of the Governor and Cabinet as the Governing Board of the Division of Bond Finance adopted on October 25, 1988, authorizing the issuance of not exceeding \$800,000,000 State of Florida Department of Transportation Turnpike Revenue Bonds, as amended and supplemented (the "Resolution").

ARTICLE II Covenant Provisions

- Section 201. The Department hereby covenants and agrees to pay all costs of operating and maintaining the Turnpike System, as it is now constituted or as may be added to in the future, directly from monies in the State Transportation Trust Fund as is authorized in Section 206.46 (5).
- Section 202. The Department shall not invoice the State Board of Administration for any money on deposit in the O & M Fund if such invoice shall, at any time, cause the fund balance to fall below an amount equal to one-twelfth of the Cost of Operation and Cost of Maintenance set forth in the Annual Budget of the Department.
- Section 203. The State Transportation Trust Fund shall be reimbursed monthly for sums paid pursuant to Section 201, from any and all monies available in the Turnpike System General Reserve Fund ("General Reserve Fund"), except when the Department, with the approval of the Legislature, elects to lend or pay a portion of the operating and maintenance costs of a Turnpike project as provided for in Section 338.223 (4), Florida Statutes. (See Exhibit II)

Section 204. In the event the available monies and anticipated revenues in the General Reserve Fund are determined by the Department to be insufficient, or based on projections will be insufficient in the future, to reimburse the State Transportation Trust Fund for the costs of operating and maintaining the Turnpike System, the Department shall take corrective actions to reduce outlays or increase funding to permit full reimbursement from the General Reserve Fund. Such actions may include, but shall not be limited to, deferral of projects and project phases which are determined not to be needed to protect the security of the Bondholders or the integrity of the Turnpike System, temporary loans to the extent permissible under State law, and toll rate increases. Such corrective actions shall not include any adjustments on the payments to accounts established by the Resolution which are needed to protect the security of the Bondholders or the integrity of the Turnpike System.

Section 205. In the event the obligation of the General Reserve Fund to reimburse the State Transportation Trust Fund is determined by the Department to adversely impact the security of the Bondholders or the integrity of the Turnpike System, the reimbursement obligation shall become a debt payable to the State Transportation Trust Fund to be reimbursed over an agreed-upon period of time. The Department shall take into account projections of operation and maintenance reimbursements and agreed-upon debt repayment schedules in the financing of the tentative and adopted work programs.

ARTICLE III Further Assurances

Section 301. The Department does hereby covenant that it will faithfully execute the state covenant which is contained in Section 206.46 (5), Florida Statutes, and that it will not repeal, impair or amend any provision contained in this Certification in any manner that will materially and adversely affect the rights of Bondholders so long as any Bonds are outstanding.

Section 302. Modifications or amendments to this Certification may be made upon compliance with the provisions of Section 7.03 of the Resolution, as if this certification were a part of the Resolution.

Section 303. The Department hereby irrevocably agrees that this Certification shall be deemed to have been made for the benefit of, and shall be a contract with, the Holders from time to time of the Bonds, and that the provisions of this Certification shall be enforceable in any court of competent jurisdiction by any Holder or Holders of such Bonds, against the Department or any other agency of the State of Florida, or political subdivision or instrumentality having any duties concerning the operation or maintenance of the Turnpike System. Subject to the foregoing, the Department does hereby consent to the bringing of any proceedings in any court of competent jurisdiction in the State of Florida by any Holder or Holders of Bonds for the enforcement of any and all covenants, terms, or provisions of this Certification and does hereby waive, to the extent permitted by law, any privilege or immunity from suit which the Department may now or hereafter have as a department or agency of the State of Florida with respect to the enforcement of this

Certification by the holders of the Bonds.

Section 304. The Department shall at all times operate or cause to be operated the Turnpike System in a sound and economic manner, shall maintain and repair, or cause the same to be maintained and repaired, preserve and keep the same, with the appurtenances and every part and parcel thereof, in good repair, working order and condition. The Department shall from time to time make all necessary and proper repairs, renewals, and replacements so that at all times the operation of the Turnpike System may be properly and advantageously conducted.

Dated this the 21st day of August, 1997.

(SEAL)

ATTEST:

Sandre Krzeminski

ATTEST:

Sendra Krzemneki

STATE OF FLORIDA
DEPARTMENT OF TRANSPORTATION

P.E.

Thomas F. Barry,

Secretary

STATE OF FIJORIDA

DEPARTMENT OF TRANSPORTATION

FLORIDA TURNPIKE DISTRIC

James L. Ely

District Secretary

EXHIBIT I

206.46 State Transportation Trust Fund.--

(5) Notwithstanding any other provision of law, the department may covenant to pay all or any part of the costs of operation and maintenance of any existing or future department-owned toll facility or system directly from moneys in the State Transportation Trust Fund which will be reimbursed from turnpike revenues after the payment of debt service and other bond resolution accounts as needed to protect the integrity of the toll facility or system. If such reimbursement is determined to adversely impact the toll facility or system, the reimbursement obligation shall become a debt payable to the State Transportation Trust Fund to be reimbursed over an agreed-upon period of time. The department shall take into account projections of operation and maintenance reimbursements in the financing of the tentative and adopted work programs. The state does hereby covenant that it will not repeal or impair or amend this section in any manner that will materially and adversely affect the rights of bondholders so long as bonds authorized pursuant to the provisions of this subsection are outstanding.

EXHIBIT II

338.223 Proposed turnpike projects.--

(4) The department is authorized, with the approval of the Legislature, to use federal and state transportation funds to lend or pay a portion of the operating, maintenance and capital costs of turnpike projects. Federal and state transportation funds included in an adopted work program, or the General Appropriations Act, for a turnpike project do not have to be reimbursed to the State Transportation Trust Fund, or used in determining the economic feasibility of the proposed project. For operating and maintenance loans, the maximum net loan amount in any fiscal year shall not exceed 1.5 percent of state transportation tax revenues for that fiscal year.

DIVISION OF BOND FINANCE OF THE STATE BOARD OF ADMINISTRATION OF FLORIDA

A RESOLUTION AUTHORIZING THE ISSUANCE OF NOT EXCEEDING \$4,419,997,419.20 STATE OF FLORIDA DEPARTMENT OF TRANSPORTATION TURNPIKE REVENUE BONDS (VARIOUS SERIES)

Adopted October 25, 1988

Amended and Restated May 17, 2005

RESOLUTION

WHEREAS, on October 25, 1988, the Governor and Cabinet, sitting as the Governing Board of the Division of Bond Finance of the Department of General Services (now the Division of Bond Finance of the State Board of Administration of Florida, the "Division"), approved a resolution authorizing the issuance of bonds in an amount not exceeding \$800,000,000 to provide for the financing of a portion of the costs of acquisition and construction of turnpike projects or the refunding of any bonds issued for such purpose, and;

WHEREAS, such resolution was amended by subsequent resolutions adopted on December 6, 1988, March 16, 1989, March 28, 1989, August 14, 1990, June 2, 1992, March 23, 1993, March 16, 1995, June 12, 1997, July 28, 1998 and May 17, 2005; and

WHEREAS, it has become necessary and in the best interest of the State of Florida to amend and restate such resolution as previously amended;

NOW, THEREFORE, BE IT RESOLVED BY THE GOVERNOR AND CABINET AS THE GOVERNING BOARD OF THE DIVISION OF BOND FINANCE:

The resolution adopted on October 25, 1988, authorizing the issuance of bonds in an amount not exceeding \$800,000,000 to provide for the financing of a portion of the costs of acquisition and construction of turnpike projects or the refunding of any bonds issued for such purpose, as subsequently amended from time to time, is hereby amended and restated in its entirety, as follows:

A RESOLUTION OF THE DIVISION OF BOND FINANCE OF THE STATE BOARD OF ADMINISTRATION OF FLORIDA AUTHORIZING THE ISSUANCE BY THE DIVISION ON BEHALF OF THE STATE OF FLORIDA DEPARTMENT OF TRANSPORTATION OF NOT EXCEEDING \$4,419,997,419.20¹ AGGREGATE PRINCIPAL AMOUNT OF STATE OF FLORIDA DEPARTMENT OF TRANSPORTATION TURNPIKE REVENUE BONDS (VARIOUS SERIES) TO PROVIDE FOR THE FINANCING OF A PORTION OF THE COSTS OF ACQUISITION AND CONSTRUCTION OF TURNPIKE PROJECTS.

BE IT RESOLVED BY THE GOVERNOR AND CABINET OF THE STATE OF FLORIDA AS THE GOVERNING BOARD OF THE DIVISION OF BOND FINANCE OF THE STATE BOARD OF ADMINISTRATION OF FLORIDA, ON BEHALF OF THE STATE OF FLORIDA DEPARTMENT OF TRANSPORTATION:

ARTICLE I AUTHORITY, DEFINITIONS, FINDINGS

SECTION 1.01. AUTHORITY FOR THIS RESOLUTION. This Resolution is adopted pursuant to the provisions of Article VII, Section 11(d), of the Florida Constitution; the Florida Turnpike Law, being Sections 338.22-338.244², Florida Statutes; the State Bond Act, being Sections 215.57-215.83, Florida Statutes; and other applicable provisions of law.

SECTION 1.02. DEFINITIONS. The following terms shall have the following meanings in this Resolution unless the text otherwise requires:

"Accreted Value" shall mean, as of any date of computation with respect to any Capital Appreciation Bonds, an amount equal to the principal amount of such Capital Appreciation Bond (the principal amount at its initial offering) plus the interest accrued on such Capital Appreciation Bond from the date of delivery to the original purchasers thereof to the Interest Payment Date next preceding the date of computation or the date of computation if an Interest Payment Date, such interest to accrue at a rate per annum set forth in a subsequent resolution of the Division (not to exceed the maximum rate permitted by law), compounded periodically, plus, with respect to matters related to the payment upon redemption or acceleration of the Capital Appreciation Bonds, if such date of computation shall not be an Interest Payment Date, the ratable portion of the difference between the Accreted Value as of the immediately preceding Interest Payment Date (or the date of delivery of the Bonds to the original purchasers thereof if the date of computation is prior to the first Interest Payment Date succeeding the date of delivery) and the Accreted Value as of the immediately succeeding Interest Payment Date, calculated based on the assumption that Accreted Value accrues during any period in equal daily amounts on the basis of a year of twelve 30-day months.

"Act" shall collectively mean the Florida Turnpike Law and the State Bond Act.

"Additional Bonds" shall mean any obligations hereafter issued pursuant to the terms and conditions of this Resolution and payable from the Net Revenues on a parity with the State of Florida Department of Transportation Turnpike Revenue Bonds, originally issued hereunder. Such Additional Bonds shall be deemed to have been issued pursuant to this Resolution the same as the Bonds originally authorized and issued pursuant to this Resolution, and all of the applicable covenants and other provisions of this Resolution (except as to details of such Additional Bonds inconsistent herewith), shall be for the equal benefit, protection and security of the Registered Owners of the Bonds originally authorized and issued pursuant to this Resolution, and the Registered Owners of any Additional Bonds evidencing additional obligations subsequently issued within the limitations of and in compliance with this Resolution. All of such Additional Bonds, regardless of the time or times of their issuance shall rank equally with other Bonds with respect to their lien on and source and security for payment from the Net Revenues without preference of any Bond over any other.

¹ Originally \$800,000,000; increased to \$1,319,997,419.20 by the Second Supplemental Resolution dated 8/14/90, to \$1,669,997,419.20 by the Seventh Supplemental Resolution dated 6/12/97, to \$2,419,997,419.20 by the Eleventh Supplemental Resolution dated 7/28/98, and to \$4,419,997,419.20 by the Twentieth Supplemental Resolution dated 5/17/05.

² Changed to the Florida Turnpike Enterprise Law, Sections 338.22-338.241, by s.15, ch. 2002-20, Laws of Florida.

"Annual Debt Service Requirement" shall mean, at any time, the amount of Net Revenues (with respect to the particular Series of Bonds, or all Bonds, as the case may be) required to be deposited in the then current Fiscal Year into any interest account, principal account, bond amortization account for scheduled redemption of Term Bonds and, if the Division has elected to fund all or a portion of the Debt Service Reserve Requirement from the Net Revenues, the required deposit to a debt service reserve account or sub-account, as provided in the Resolution; provided that in computing such Annual Debt Service Requirement any (i) Variable Rate Bonds shall be deemed to bear interest at all times to the maturity thereof at a constant rate of interest equal to the highest of the rate borne by such Variable Rate Bonds on the date they were issued plus one-half (or such greater amount as shall be determined in a subsequent resolution of the Division) of the difference between such rate and the Maximum Interest Rate, or the actual rate of interest borne by such Variable Rate Bonds on such date of calculation, or the maximum effective rate of such Variable Rate Bonds adjusted to reflect a Qualified Interest Rate Agreement, if any, and (ii) Option Bonds Outstanding during such Fiscal Year shall be assumed to mature on their stated dates of maturity or on the due dates of the mandatory amortization installments established for such Option Bonds, if any.

"Appreciated Value" shall mean, (i) as of any date of computation with respect to any Capital Appreciation and Income Bond up to the Interest Commencement Date set forth in a subsequent resolution of the Division, an amount equal to the principal amount of such Bond (the principal amount at its initial offering) plus the interest accrued on such Bond from the date of delivery to the original purchasers thereof to the Interest Payment Date next preceding the date of computation or the date of computation if an Interest Payment Date, such interest to accrue at the rate per annum set forth in a subsequent resolution of the Division (not to exceed the maximum rate permitted by law), compounded periodically, plus, with respect to matters related to the payment upon redemption or acceleration of the Capital Appreciation and Income Bonds, if such date of computation shall not be an Interest Payment Date, the ratable portion of the difference between the Appreciated Value as of the immediately preceding Interest Payment Date (or the date of delivery of the Bonds to the original purchasers thereof if the date of computation is prior to the first Interest Payment Date succeeding the date of delivery) and the Appreciated Value as of the immediately succeeding Interest Payment Date calculated based upon an assumption that Appreciated Value accrues during any period in equal daily amounts on the basis of a year of twelve 30-day months and (ii) as of any date of computation on and after the Interest Commencement Date, the Appreciated Value on the Interest Commencement Date.

"Authorized Officer" of the Department or the Division shall mean any officer or employee of the Department or the Division, authorized to perform specific acts or duties.

"Board" shall mean the State Board of Administration of Florida.

"Bonds" shall mean the not to exceed \$4,419,997,419.20³ State of Florida Department of Transportation Turnpike Revenue Bonds (Various Series), as authorized by this Resolution, and any Additional Bonds hereafter issued pursuant to the terms and conditions of this Resolution.

"Bond Insurance Policy" shall mean an insurance policy issued for the benefit of the Holders of any Bonds, pursuant to which the issuer of such insurance policy shall be obligated to pay when due the principal of and interest on such Bonds to the extent of any deficiency in the amounts in the funds and accounts held under the Resolution, in the manner and in accordance with the terms provided in such Bond Insurance Policy.

"Bond Registrar/Paying Agent" shall mean Citibank, N.A., New York, New York, or its successor4.

"Bond Retirement Date" shall mean the earlier of the date on which all principal, premium, if any, and interest on all of the Bonds has been paid in full at maturity or earlier redemption in accordance with the provisions of this Resolution or the date on which all of the Bonds are defeased in accordance with the provisions of this Resolution.

"Capital Appreciation Bonds" shall mean those Bonds issued under the Resolution as to which interest is compounded periodically on each of the applicable periodic dates designated for compounding and is payable in an amount equal to the then current Accreted Value at the maturity, earlier redemption or other payment date thereof, all as provided by subsequent resolution of the Division and which may be either Serial Bonds or Term Bonds.

³ Amounts of refunding Bonds are not included in this not to exceed amount.

⁴ U.S. Bank Trust National Association, New York, NY, effective 1/7/03.

"Capital Appreciation and Income Bonds" shall mean any Bonds issued under the Resolution as to which accruing interest is not paid prior to the specified Interest Commencement Date and is compounded periodically on certain designated dates prior to the Interest Commencement Date for such Series of Capital Appreciation and Income Bonds, all as provided by subsequent resolution of the Division and which may be either Serial Bonds or Term Bonds.

"Consulting Engineer" shall mean the engineer or engineering firm or corporation retained by the Department pursuant to Section 5.13 of this Resolution.

"Cost of Issuance" shall mean all costs and expenses of the Division, the Department and the Board incurred in connection with the authorization, issuance, sale and delivery of the Bonds including, but not limited to, legal fees, financial advisory fees, municipal bond insurance premiums, fiscal or escrow agent fees, printing fees and travel expenses, rating agency fees and credit enhancement fees.

"Cost of Maintenance" shall mean all costs and expenses which are usually and ordinarily the obligation of the Department in keeping the Turnpike System open to public travel, excluding all costs included in Cost of Operations, and excluding all costs for non-Toll roads except Feeder Roads.

"Cost of Operations" shall mean all costs and expenses which arise by virtue of portions of the Turnpike System being operated as Toll facilities and includes the cost of collecting and accounting for Tolls, insurance, employee bond premiums, fees of consulting engineers, and all other expenses which would not be incurred if the entire Turnpike System were being operated as a non-Toll facility.

"Debt Service Reserve Requirement" shall mean, with respect to all Bonds issued hereunder, the sum of the Debt Service Reserve Requirements for each sub-account in the Debt Service Reserve Account. The Debt Service Reserve Requirement for each sub-account in the Debt Service Reserve Account shall mean the lesser of

- (i) 125% of the average Annual Debt Service Requirement for the then current and succeeding Fiscal Years;
- (ii) Maximum Annual Debt Service;
- (iii) 10% of the aggregate of the original proceeds received from the initial sale of all Outstanding Bonds; or
- (iv) the maximum debt service reserve permitted with respect to tax-exempt obligations under the U.S. Internal Revenue Code, as amended,

with respect to the Bonds for which such sub-account has been established. In the event the Division shall hereafter issue Variable Rate Bonds, the maximum amount required to be deposited in the Interest Account, hereinafter created, for the payment of interest on such Variable Rate Bonds, for the purpose of determining the Maximum Annual Debt Service for such Variable Rate Bonds, shall be calculated by deeming the interest rate on Variable Rate Bonds to be equal to the Maximum Interest Rate.

"Defeasance Obligations" shall mean to the extent permitted by law:

- (i) Direct obligations of, or obligations the principal of and interest on which are unconditionally guaranteed by, the United States of America, including obligations issued or held in book entry form on the books of the Department of the Treasury of the United States and including advance refunded tax-exempt bonds fully secured by non-callable direct obligations of the United State of America or obligations guaranteed by the United States of America which are rated in the highest full rating category by a Rating Agency;
- (ii) Evidences of indebtedness issued by the Bank for Cooperatives, Federal Home Loan Banks, Federal Home Loan Mortgage Corporation (including participation certificates), Federal Land Banks, Federal Financing Banks, or any other agency or instrumentality of the United States of America created by an act of Congress which is substantially similar to the foregoing in its legal relationship to the United States of America or any other agency or instrumentality of the United States of America, provided that the obligations of such agency or instrumentality are unconditionally guaranteed by the United States of America; and

(iii) Evidences of ownership of proportionate interests in future interest and principal payments on specified obligations described in (i) held by a bank or trust company as custodian, under which the owner of the evidence of ownership is the real party in interest and has the right to proceed directly and individually against the obligor on the underlying obligations described in (i), and which underlying obligations are not available to satisfy any claim of the custodian or any person claiming through the custodian or to whom the custodian may be obligated.

"Department" shall mean the State of Florida Department of Transportation.

"Division" shall mean the Division of Bond Finance of the State Board of Administration of Florida.

"Escrow Deposit Agreement" shall mean an Escrow Deposit Agreement entered into between the Division and the Board with respect to a refunding of Outstanding Bonds.

"Feeder Road" shall mean any road no more than 5 miles in length connecting to a Toll road, which the Department determines is necessary to create or facilitate access to a Turnpike Project.

"Fiscal Year" shall mean the period commencing with July 1 of each year and ending with June 30 of the following year.

"Florida Turnpike" shall mean the Turnpike System in Florida.

"Florida Turnpike Law" shall mean Sections 338.22 - 338.245, Florida Statutes, as amended from time to time.

"Holder of Bonds" or "Bondholder" or "Holders" or any similar term shall mean any person who shall be the Registered Owner or his registered transferee of any Bond or Bonds.

"Interest Commencement Date" shall mean, with respect to any particular Capital Appreciation and Income Bonds, the date specified in a subsequent resolution of the Division (which date must be prior to the maturity date for such Capital Appreciation and Income Bonds), after which interest accruing on such Capital Appreciation and Income Bonds shall be payable periodically as determined by the subsequent resolution of the Division, with the first such payment date being the applicable Interest Payment Date immediately succeeding such Interest Commencement Date.

"Interest Payment Date" shall mean, for each Series of Bonds, such dates of each Fiscal Year on which interest on Outstanding Bonds of such Series is payable, as set forth in a subsequent resolution of the Division.

"Maximum Annual Debt Service" shall mean, at any time, the maximum amount of Net Revenues, (with respect to the particular Series of Bonds, or all Bonds, as the case may be) required to be deposited in the then current or any succeeding Fiscal Year into any interest account, principal account, bond amortization account for scheduled redemption of Term Bonds and, if the Division has elected to fund all or a portion of the Debt Service Reserve Requirement from the Net Revenues, the required deposit to a debt service reserve account or sub-account, as provided in the Resolution; provided that in computing such Maximum Annual Debt Service any (i) Variable Rate Bonds shall be deemed to bear interest at all times to the maturity thereof at a constant rate of interest equal to the highest of the rate borne by such Variable Rate Bonds on the date they were issued plus one-half (or such greater amount as shall be determined in a subsequent resolution of the Division) of the difference between such rate and the Maximum Interest Rate, or the actual rate of interest borne by such Variable Rate Bonds on such date of calculation, or the maximum effective rate of such Variable Rate Bonds adjusted to reflect a Qualified Interest Rate Agreement, if any, and (ii) Option Bonds Outstanding during such Fiscal Year shall be assumed to mature on their stated dates of maturity or on the due dates of the mandatory amortization installments established for such Option Bonds, if any. For the purpose of calculating the deposits to be made into a sub-account in the Debt Service Reserve Account, the Maximum Annual Debt Service shall mean, at any time, the maximum amount, if any, required to be deposited in the then current or any succeeding Fiscal Year into the interest account, principal account and bond amortization account with respect to the Bonds for which such sub-account has been established. The amount of Term Bonds maturing in any Fiscal Year shall not be included in determining the Maximum Annual Debt Service. For the purpose of Section 6.01, governing the issuance of Additional Bonds, in computing

⁵ Changed to the Florida Turnpike Enterprise Law, Sections 338.22-338.241, by s.15, ch. 2002-20, Laws of Florida.

Maximum Annual Debt Service any Variable Rate Bonds or bank reimbursement agreements payable on a parity with the Outstanding Bonds shall be deemed to bear interest at the Maximum Interest Rate.

"Maximum Interest Rate" shall mean, with respect to any particular series of Variable Rate Bonds, a numerical rate of interest that shall be the maximum rate of interest that such Variable Rate Bonds may at any particular time bear, including the maximum effective rate of such Variable Rate Bonds adjusted to reflect a Qualified Interest Rate Agreement, if any, not to exceed the maximum rate of interest allowed under State law, as determined by a subsequent resolution of the Division.

"Net Revenues" shall mean the Revenues remaining after the deduction of Cost of Maintenance and Cost of Operations.

"Option Bonds" shall mean Bonds, which may be either Serial Bonds or Term Bonds, which by their terms may be tendered by and at the option of the Holder thereof for payment by the Division prior to the stated maturity thereof, or the maturities of which may be extended by and at the option of the Holder thereof, such extension to be within the period, if any, prescribed by subsequent resolution of the Division.

"Outstanding", when used with reference to the Bonds, shall mean, as of any date of determination, all Bonds theretofore authenticated and delivered except:

- (i) Bonds theretofore canceled by the Bond Registrar/Paying Agent or delivered to the Bond Registrar/Paying Agent for cancellation;
 - (ii) Bonds which are deemed paid and defeased and no longer Outstanding as provided herein;
- (iii) Bonds in lieu of which other Bonds have been issued pursuant to the provisions hereof relating to Bonds destroyed, stolen or lost, unless evidence satisfactory to the Bond Registrar/Paying Agent has been received that any such Bond is held by a bona fide purchaser; and
- (iv) For purposes of any consent or other action to be taken hereunder by the Holders of a specified percentage of principal amount of Bonds, Bonds held by or for the account of the Division or the Department.

"Permitted Investments" shall mean and include any of the following securities, if and to the extent the same are permitted by law:

- (i) U.S. obligations and any certificates or any other evidences of an ownership interest in U.S. Obligations or in specified portions thereof (which may consist of specified portions of the interest thereon);
- (ii) bonds, debentures, or other evidences of indebtedness issued or guaranteed by any agency or corporation which has been or may hereafter be created pursuant to an Act of Congress as an agency or instrumentality of the United States of America;
- (iii) investment agreements with any bank or other financial institution, the unsecured debt of which is rated in either of the two highest letter rating categories by a Rating Agency;
- (iv) Municipal Obligations, which are hereby defined as: (A) obligations of states or political subdivisions thereof or U.S. territories, whether or not the interest thereon is excluded from gross income for federal income tax purposes, which obligations may or may not subject the holders thereof to the alternative minimum tax pursuant to the U.S. Internal Revenue Code, and which are rated in any of the two highest full rating categories by a nationally recognized bond rating agency, or (B) stock of a qualified regulated investment company within the meaning of paragraph (a) (2) of Internal Revenue Service Advance Notice 87-22, released February 24, 1987, or any related or updated notice, release or regulation, which stock is rated in any of the two highest full rating categories by a Rating Agency;
- (v) Certificates of deposit issued by or time deposits with any bank or trust company organized under the laws of any state of the United States of America or any national banking association, or a branch of a foreign bank duly licensed under the laws of the United States of America or any state or territory thereof, whose senior debt is rated within the two highest long-term or short-term rating categories of a Rating Agency;

- (vi) Bills of exchange or time drafts drawn on and accepted by a commercial bank under the laws of any state of the United States of America or any state or territory thereof or any national banking association, otherwise known as bankers acceptances, which are eligible for purchase by the Federal Reserve System;
- (vii) Repurchase agreements with any bank or trust company or savings and loan association, or with any broker or dealer registered with the Securities and Exchange Commission and covered by the Securities Investor Protection Corporation in the event of insolvency, in any case having short term debt rated in either of the two highest categories by a Rating Agency provided that, (1) to the extent not insured, the repurchase agreements are secured by Permitted Investments of the kind specified in subsections (i) and (ii) above having at all times a fair market value of at least 100% of the value (principal plus accrued interest) of such agreement or contract, (2) the State has a perfected first security interest in such Permitted Investments, and (3) the Permitted Investments are owned by the pledgor free and clear of any kind of liens or security interests other than that of the State; the security for any repurchase agreements shall be (i) in the case of Government Obligations which can be pledged by a book entry notation under regulations of the U.S. Department of Treasury, appropriately entered on the records of a Federal Reserve Bank, or (ii) in the case of other investments, either deposited with the State of Florida, with a Federal Reserve Bank or with a bank or trust company which is acting solely as agent for the State and has a combined net capital and surplus of at least \$25,000,000.
- (viii) Shares or other interests in any mutual fund, trust, investment company or similar entity or portfolio which invests solely in Permitted Investments of the types described in subparagraphs (i), (ii), (iv), (v) or (vi) above or any combination thereof;
- (ix) Commercial paper rated in either of the two highest rating categories by a Rating Agency or commercial paper backed by a letter of credit or line of credit rated in either of the two highest rating categories; and
- (x) Public Housing Bonds issued by public agencies or municipalities and fully secured as to the payment of both principal and interest by a pledge of annual contributions under an annual contributions contract or contracts with the United States of America; or temporary notes, preliminary loan notes or project notes issued by public agencies or municipalities, in each case, fully secured as to the payment of both principal and interest by a requisition or payment agreement with the United States of America.

"Principal Payment Date" shall mean, for each Series of Bonds, such dates of each Fiscal Year on which principal of Outstanding Bonds of such Series is payable, as set forth in a subsequent resolution of the Division.

"Qualified Interest Rate Agreement" shall mean an insurance policy, surety bond, or interest rate cap or exchange agreement, provided with respect to Variable Rate Bonds issued from time to time, that either places a limit on the required annual payments related to such Variable Rate Bonds or results in a fixed annual payment requirement. Such Qualified Interest Rate Agreement shall be provided by an insurer rated in the highest rating category by A. M. Best & Company or a banking association or financial institution whose senior unsecured debt is rated in one of the two highest full rating categories by a Rating Agency.

"Rating Agency" shall mean Moody's Investors Service (or its successor), Standard & Poor's Corporation (or its successor), and Fitch Ratings (or its successor).

"Rebate Amount" shall have the meaning ascribed to that term in Section 5.15 of this Resolution.

"Rebate Fund" shall be the Rebate Fund created and established pursuant to Section 5.15 of this Resolution.

"Rebate Year" shall mean, with respect to a particular Series of Bonds issued hereunder, (i) the twelve-month period commencing on the anniversary of the "closing date" with respect to such Bonds in each year and ending on the day prior to the anniversary of the "closing date" in the following year, except that the first Rebate Year with respect to each Series of Bonds shall commence on the "closing date" for such Bonds and the final Rebate Year with respect to each Series of Bonds shall end on the date of final maturity of such Bonds or (ii) such other period as regulations promulgated or to be promulgated by the United States Department of Treasury may prescribe. "Closing date" as used herein shall mean with respect to a particular Series of Bonds issued hereunder the date of issuance and delivery of such Bonds to the original purchaser thereof.

"Record Date" shall mean with respect to each Series of Bonds, except Variable Rate Bonds, the 15th day of the calendar month next preceding the month of an Interest Payment Date. The Record Date for Variable Rate Bonds shall be as determined by subsequent resolution of the Division.

"Registered Owner" shall mean the owner of any Bond or Bonds as shown on the registration book of the Board kept by the Bond Registrar/Paying Agent.

"Reserve Account Credit Facility" shall mean a Reserve Account Insurance Policy, Reserve Account Letter of Credit or other comparable insurance or financial product, if any, deposited in a debt service reserve sub-account in lieu of or in partial substitution for cash or securities on deposit therein. The issuer providing such Reserve Account Credit Facility shall be rated in one of the two highest full rating categories of a Rating Agency.

"Reserve Account Insurance Policy" shall mean the insurance policy, surety bond or other acceptable evidence of insurance, if any, deposited in a debt service reserve sub-account, if any, in lieu of or in partial substitution for cash or securities on deposit therein. The issuer providing such Reserve Account Insurance Policy shall be an insurer rated in one of the two highest full rating categories of a Rating Agency.

"Reserve Account Letter of Credit" shall mean the irrevocable, transferable letter of credit, if any, deposited in a debt service reserve sub-account, if any, in lieu of or in partial substitution for cash or securities on deposit therein. The issuer providing such letter of credit shall be a banking association, bank or trust company or branch thereof whose letter of credit results in the rating of municipal obligations secured by such letter of credit to be rated in one of the two highest full rating categories of a Rating Agency.

"Resolution" shall mean this resolution.

"Revenues" or "Gross Revenues" shall mean all Tolls, revenues, rates, fees, charges, receipts, rents and other income derived from or in connection with the operation of the Florida Turnpike. "Revenues" or "Gross Revenues" shall also include, unless otherwise indicated by this Resolution, income from investments of funds and accounts created by this Resolution deposited in the Revenue Fund created in Section 4.01 below, and the proceeds of any use and occupancy insurance relating to the Florida Turnpike.

"Serial Bonds" shall mean the Bonds of a Series which shall be stated to mature in periodic installments.

"Series" shall mean all of the Bonds authenticated and delivered on original issuance and pursuant to this Resolution or any supplemental resolution authorizing such Bonds as a separate Series of Bonds, or any Bonds thereafter authenticated and delivered in lieu of or in substitution for such Bonds pursuant to Article II hereof, regardless of variations in maturity, interest rate or other provisions.

"State Bond Act" shall mean Sections 215.57 through 215.83, Florida Statutes, as amended from time to time.

"Taxable bonds" shall mean bonds the interest on which is not, in any manner, exempt from federal income taxation or excludable from gross income for federal income tax purposes.

"Term Bonds" shall mean the Bonds of a Series which shall be stated to mature on one date and for the amortization of which payments are required to be made into the Bond Amortization Account in the Sinking Fund, hereinafter created, as may be provided in a subsequent resolution of the Division.

"Toll" or "Tolls" shall mean the charge or charges for the privilege of using the Turnpike System except those non-Toll roads designated as part of the Turnpike System. A "Toll road" or "Toll facility" shall generally mean a limited access highway, road, bridge, or other facility of the Turnpike System for which use a charge is required of non-exempt persons. A "non-Toll road" or "non-Toll facility" shall generally mean a highway, road, bridge or other facility of the Turnpike System for use of which a charge is not required.

"Traffic Engineers" shall mean the engineer or engineering firm or corporation retained by the Department pursuant to Section 5.14 of this Resolution.

"Turnpike Improvement" shall mean any betterment necessary or desirable for the operation of the Toll roads or Feeder Roads of the Turnpike System, including, but not limited to, widenings, resurfacings, Toll plazas, machinery, and equipment.

"Turnpike Plan" shall mean, collectively, those projects described in Section 1.03(D) of Article I of this Resolution.

"Turnpike Project" shall mean those projects described in Section 1.03(D) (1) (2) & (3) of this Resolution and any Turnpike Improvement or any extension to the Turnpike System statewide including Toll roads and associated Feeder Roads and other related structures, interchanges, appurtenances, or rights as may be approved in accordance with the Florida Turnpike Law.

"Turnpike System" shall mean those Toll roads and associated Feeder Roads and other related structures, appurtenances, or rights previously designated, acquired or constructed pursuant to the Florida Turnpike Law and other additional Turnpike Projects as may be acquired or constructed as approved by the Legislature in accordance with Section 11(e), Article VII, of the State Constitution, or in accordance with Section 339.135, Florida Statutes, and such other roads and facilities as are designated part of the Turnpike System pursuant to the provisions of the Florida Turnpike Law.

"Unit Priced Bonds" shall mean a portion of a Series of Variable Rate Bonds, which may be either Serial Bonds or Term Bonds and which also may be Option Bonds, issued such that the determinations of interest rate and the duration of the interest period for each Bond of such Series are made independently of the determinations for any other Bond of such Series.

"Variable Rate Bonds" shall mean Bonds, which may be either Serial Bonds or Term Bonds, and which also may be Option Bonds, issued with a variable, adjustable, convertible or other similar rate which is not fixed in percentage for the entire term of such Bonds at the date of issue. Variable Rate Bonds shall also include Unit Priced Bonds.

Words importing singular number shall include the plural number, and vice versa, and words importing persons shall include firms and corporations, wherever the text so requires.

SECTION 1.03. FINDINGS. It is hereby found, determined, and declared as follows:

- (A) That the Florida Turnpike is predominately a limited-access facility and for most of its length it is a four-lane, divided highway. Access to and from Toll roads is provided at major road interchanges. No persons are permitted to use any Toll facility without payment of a Toll, except for specifically exempted persons, and the failure to pay a prescribed Toll constitutes a noncriminal traffic infraction pursuant to Section 338.155, Florida Statutes (1987). In order to better integrate the Florida Turnpike into the urban expressway systems of Dade, Broward and Palm Beach counties, the Department intends to change, and is in the process of converting, the method of collecting Tolls on the southern section of the Florida Turnpike between Golden Glades and Lantana, a distance of approximately 45 miles. The Department is presently converting this section from a ticket system of Toll collection to a barrier/ramp system of Toll collection which, like the ticket system, is designed to prevent unauthorized use of a Toll facility. Some of the original portions of the Florida Turnpike were constructed and managed by the Florida State Turnpike Authority. Pursuant to Chapter 69-106, Laws of Florida, Acts of 1969, the Department succeeded to all the powers, properties and assets of the Florida State Turnpike Authority. The Department has maintenance facilities at several Turnpike System locations and operates eight Turnpike System service plazas.
- (B) That the Department, in accordance with the Florida Turnpike Law, is authorized to acquire, construct, maintain and operate the Turnpike System; and that under the State Bond Act and the Florida Turnpike Law, the Division is authorized to issue revenue bonds on behalf of the Department to finance all or any part of the cost of any one or more Turnpike Projects.
- (C) That the Department has determined after studies to assess needs that various Turnpike Projects should be undertaken in the public interest in order to facilitate vehicular traffic and to promote the safety and welfare of the State and its citizens and visitors.
- (D) That the Department has requested the Division to issue on its behalf bonds in aggregate principal amount not to exceed \$4,419,997,419.20 for the purpose of financing a portion of the cost of the Turnpike Plan which is more fully described as follows:
 - (1) Those projects listed in Alternative IV of the April 1987 report on the Future of Florida's Turnpike as recommended to the Legislature by the Secretary of the Department. A copy of the 1987 report is hereby incorporated herein by reference.

- (2) An extension to the existing Turnpike System beginning at the present northern terminus of the Florida Turnpike near Wildwood in Sumter County, to a point at Lebanon Station in Levy County, a distance of approximately 43 miles, the exact route and termini to be determined by the Department.
- (3) An extension of the Sawgrass Expressway, a project of the Broward County Expressway Authority, providing a connection from the present northern terminus of the Expressway to Interstate 95.
- (4) Such other Turnpike Projects as are approved by the Legislature in accordance with the Florida Turnpike Law and s. 11(e), Art. VII of the State Constitution.
- (E) That the Net Revenues from the Florida Turnpike will be pledged for the payment of, and will be sufficient to pay, the principal of and interest on the Bonds and to make all other payments provided for in this Resolution; and that the Department shall at all times fix, adjust, charge, and collect such Tolls for the use of the Turnpike System, except on non-Toll roads, as are required in order to provide an amount sufficient with other Revenues to pay the Cost of Maintenance and Cost of Operation of the Turnpike System; to pay the principal of and interest on the Bonds as the same become due and payable; and to create reserves for all such purposes.
- (F) That in 1955, 1961, 1970, and 1973 revenue bonds were issued to finance various portions of the Florida Turnpike and Revenues were pledged to their payment. The liens of those bonds on Revenues have been defeased in the following manner: the 1955 bonds were refunded by the 1961 bonds; the indebtedness of the 1961 and 1970 bonds were retired early pursuant to provisions of a 1961 trust indenture and a 1970 supplemental trust indenture; the 1973 bonds matured on August 1, 1988 and provision for their payment has been made.
- (G) That the Annual Debt Service Requirement of the Bonds for each Fiscal Year and the Cost of Maintenance and Cost of Operation and other payments provided for in this Resolution will be paid solely from the Revenues, and, except as to the Net Revenues, the Bonds shall not constitute a debt or charge against the State of Florida or any agency thereof or a lien on any properties of the State of Florida or any agency thereof.
- (H) That the Turnpike Plan shall be constructed substantially in accordance with the plans and specifications to be filed in the office of the Department. The cost of the Turnpike Plan, including financing, planning, design, right-of-way acquisition, construction and related costs shall be deemed to include the cost of actual construction of the Turnpike Projects of the Turnpike Plan, and other facilities therefor including rights of way; reimbursement to the Department for advances made by the Department for acquisition and construction; materials and labor; the acquisition of all lands or interest therein and any other property, real or personal, appurtenant to or useful in the construction and operation of the Turnpike Projects of the Turnpike Plan; technical engineering fees including preliminary engineering expenses incurred by the Department; legal fees; fees and expenses of the Division; advertising of resolutions, notices of sale and other proceedings; reasonable amounts for contingencies; expenses for plans, specifications and surveys, and estimates of costs; and all other costs and expenses of the Division and the Department, including any Cost of Issuance, necessary to the financing, acquisition, construction, and placing in operation of the Turnpike Plan.
- (I) That the not-to-exceed \$4,419,997,419.20 aggregate principal amount of Bonds authorized to be issued by this Resolution may be issued at one time or in one or more Series from time to time as determined by the Division.

SECTION 1.04. RESOLUTION TO CONSTITUTE CONTRACT. In consideration of the acceptance of the Bonds authorized to be issued hereunder by those who shall hold the same from time to time this Resolution shall be deemed to be and shall constitute a contract between the Department and such Bondholders; and the covenants and agreements herein set forth to be performed by the Department shall be for the equal benefit, protection, and security of the legal Holders of any and all of the Bonds, all of which shall be of equal rank and without preference, priority, or distinction as to any of the Bonds over any other thereof, except as expressly provided in or permitted by this Resolution.

ARTICLE II AUTHORIZATION, TERMS, EXECUTION, REGISTRATION, AND ISSUANCE OF THE BONDS

SECTION 2.01. AUTHORIZATION OF THE BONDS; TEMPORARY BONDS. Subject and pursuant to the provisions of this Resolution, the Bonds are hereby authorized to be issued by the Division on behalf of the Department in the aggregate principal amount of not to exceed \$4,419,997,419.20 for the purpose of financing a portion of the cost of the Turnpike

Plan, which Bonds may be issued all at one time or from time to time in one or more Series, and if in Series, may be dated, numbered, and designated as to Series as shall be determined by subsequent resolution or resolutions of the Division.

Pending the preparation of definitive Bonds, the Division may execute and deliver temporary Bonds. Temporary Bonds shall be issuable as registered Bonds without coupons, of any authorized denomination, and substantially in the form of the definitive Bonds but with such omissions, insertions, and variations as may be appropriate for temporary Bonds, all as may be determined by the Division. Temporary Bonds may contain such reference to any provisions of this Resolution as may be appropriate. Every temporary Bond shall be executed and authenticated upon the same conditions and in substantially the same manner, and with like effect, as the definitive Bonds. As promptly as practicable the Division shall execute and shall furnish definitive Bonds and thereupon temporary Bonds may be surrendered in exchange for definitive Bonds without charge at the principal office of the Bond Registrar/Paying Agent, and the Bond Registrar/Paying Agent shall authenticate and deliver in exchange for such temporary Bonds a like aggregate principal amount of definitive Bonds of authorized denominations. Until so exchanged, the temporary Bonds shall be entitled to the same benefits under this Resolution as definitive Bonds.

SECTION 2.02. DESCRIPTION OF THE BONDS. Unless otherwise specified by the Division in a subsequent resolution, the Bonds shall be payable, with respect to interest, principal and premium, if any, in any coin or currency of the United States of America which at the time of payment is legal tender for the payment of public and private debts; shall be issued in the form of fully registered Bonds; shall be dated as determined by subsequent resolution of the Division relating to the issuance of such Series of Bonds; shall bear interest, which may be fixed or variable, from their date at a rate not exceeding the legal rate per annum, with interest payments to be mailed, or in certain cases made by wire transfer as provided by subsequent resolution of the Division, to the registered Holder thereof by the Bond Registrar/Paying Agent at the address shown on the registration books of the Board held by the Bond Registrar/Paying Agent as of the Record Date, provided, however, that if the Record Date is a Saturday, Sunday or holiday, then to the registered Holder and at the registered address shown on the registration books of the Board at the close of business on the day next preceding such Record Date which is not a Saturday, Sunday or holiday, except for (i) Capital Appreciation Bonds which shall bear interest as described under the defined term Accreted Value, payable only upon redemption, acceleration or maturity thereof and (ii) Capital Appreciation and Income Bonds which shall bear interest as described under the defined term Appreciated Value, (such interest accruing on or prior to the Interest Commencement Date being payable at maturity and such interest accruing after the Interest Commencement Date being payable periodically), payable on the amount due at maturity but only from and after the Interest Commencement Date; shall be lettered and shall be numbered in such manner as determined by subsequent resolution of the Division; shall be in denominations as determined by supplemental resolution of the Division and shall mature on such dates, in such years and in such amounts, as determined by subsequent resolution of the Division.

SECTION 2.03. NO PLEDGE OF FULL FAITH AND CREDIT OF STATE OF FLORIDA. The payment of the principal of and interest on the Bonds is secured only by the Net Revenues, as defined herein, generated by the Florida Turnpike in the manner set forth herein. The Bonds do not constitute general obligations or indebtedness of the State of Florida or any of its agencies and shall not be a debt of the State or of any agency.

SECTION 2.04. BONDS MAY BE ISSUED AS SERIAL BONDS OR TERM BONDS. The Bonds issued hereunder may be Serial Bonds or Term Bonds and may be Variable Rate Bonds (including Unit Priced Bonds), Capital Appreciation Bonds, Capital Appreciation and Income Bonds, Option Bonds and Taxable Bonds, as determined by subsequent resolution of the Division.

SECTION 2.05. PROVISIONS FOR REDEMPTION. The Bonds of each Series may be made redeemable in such manner and upon such terms and conditions as determined by subsequent resolution adopted by the Governing Board of the Division prior to the sale of the Bonds or any Series thereof.

A notice of the redemption prior to maturity of any of the Bonds shall be mailed by first class mail (postage prepaid) at least thirty days prior to the date fixed for redemption to the Registered Owner of the Bonds, except Variable Rate Bonds, to be redeemed, of record on the books kept by the Bond Registrar/Paying Agent, as of forty-five days prior to the date fixed for redemption. The notice period for Variable Rate Bonds shall be as determined by subsequent resolution of the Division. Such notice of redemption shall specify the serial or other distinctive numbers or letters of the Bonds to be redeemed, if less than all, the date fixed for redemption, and the redemption price thereof and, in the case of Bonds to be redeemed in part only, the principal amount thereof to be redeemed. Failure so to give any such notice by mailing to any Bondholder, or any defect therein, shall not affect the validity of the proceedings for the redemption of any Bond or portion thereof with respect to which no such failure has occurred. Any notice mailed as provided above shall be conclusively presumed to have been given, whether or not the Registered Owner of such Bond receives such notice.

The Bond Registrar/Paying Agent shall not be required (a) to issue, transfer or exchange any Bonds during a period beginning at the opening of business on the 15th business day next preceding the date fixed for redemption and ending at the close of business on the date fixed for redemption; or (b) to transfer or exchange any Bonds selected, called or being called for redemption in whole or in part.

Notice having been published and mailed in the manner and under the conditions hereinabove provided, the Bonds or portions of Bonds so called for redemption shall, on the redemption date designated in such notice, become and be due and payable at the redemption price provided for redemption of such Bonds or portions of Bonds on such date. On the date so designated for redemption, notice having been published and mailed and moneys for payment of the redemption price being held in separate accounts by an escrow agent, the Board, or Bond Registrar/Paying Agent, in trust for the Registered Owners of the Bonds or portions thereof to be redeemed, all as provided in this Resolution, interest on the Bonds or portions of Bonds so called for redemption shall cease to accrue, such Bonds and portions of Bonds shall cease to be entitled to any lien, benefit or security under this Resolution, and the Registered Owners of such Bonds or portions of Bonds shall have no rights in respect thereof except to receive payment of the redemption price thereof and, to the extent provided in the following paragraph, to receive Bonds for any unredeemed portion of the Bonds.

In addition to the mailing of the notice described above, each notice of redemption and payment of the redemption price shall meet the requirements of this paragraph; provided, however, that failure of such notice or payment to comply with the terms of this paragraph shall not in any manner defeat the effectiveness of a call for redemption if notice thereof is given as prescribed above in this Section.

- (a) Each further notice of redemption given hereunder shall contain the information required above for an official notice of redemption plus (i) the CUSIP numbers of all Bonds being redeemed; (ii) the date of issue of the Bonds as originally issued; (iii) the rate of interest borne by each Bond being redeemed; (iv) the maturity date of each Bond being redeemed; (v) the publication date of the official notice of redemption; (vi) the name and address of the Bond Registrar/Paying Agent; and (vii) any other descriptive information needed to identify accurately the Bonds being redeemed.
- (b) Each further notice of redemption shall be sent at least thirty-five (35) days before the redemption date by certified mail or overnight delivery service or telecopy to all registered securities depositories then in the business of holding substantial amounts of obligations of types comprising the Bonds (such depositories now being The Depository Trust Company, New York, New York, Midwest Securities Trust Company, Chicago, Illinois, Pacific Securities Depository Trust Company, San Francisco, California and Philadelphia Depository Trust Company, Philadelphia, Pennsylvania) and to one or more national information services that disseminate notices of redemption of obligations such as the Bonds.
- (c) Each further notice of redemption shall be published one time in the Bond Buyer of New York, New York or, if such publication is impractical or unlikely to reach a substantial number of the holders of the Bonds, in some other financial newspaper or journal which regularly carries notices of redemption of other obligations similar to the Bonds, such publication to be made at least thirty (30) days prior to the date fixed for redemption.
- (d) Upon the payment of the redemption price of Bonds being redeemed, each check or other transfer of funds issued for such purpose shall bear the CUSIP number identifying, by issue and maturity, the Bonds redeemed with the proceeds of such check or other transfer.

In case part but not all of an Outstanding Bond shall be selected for redemption, the Registered Owner thereof shall present and surrender such Bond to the Bond Registrar/Paying Agent for payment of the principal amount thereof so called for redemption, and the Bond Registrar/Paying Agent shall execute and deliver to or upon the order of such Registered Owner, without charge therefor, for the unredeemed balance of the principal amount of the Bond so surrendered, a Bond or Bonds fully registered as to principal and interest.

Bonds or portions of Bonds that have been duly called for redemption under the provisions of this Section, and with respect to which amounts sufficient to pay the principal of, redemption premium, if any, and interest to the date fixed for redemption shall be delivered to and held in escrow in separate accounts by an escrow agent, the Board, or Bond Registrar/Paying Agent in trust for the Owners thereof, as provided in this Resolution, shall not be deemed Outstanding under the provisions of this Resolution and shall cease to be entitled to any lien, benefit or security under this Resolution, except to receive the payment of the redemption price on or after the designated date of redemption from moneys so deposited with or

held by such escrow agent, the Board, or Bond Registrar/Paying Agent, as the case may be, for such redemption of Bonds and, to the extent provided in this Section, to receive Bonds for any unredeemed portion of Bonds. Any and all of the Bonds redeemed prior to maturity shall be duly cancelled by the Bond Registrar/Paying Agent, and shall not be reissued.

SECTION 2.06. EXECUTION OF BONDS. The Bonds shall be executed in the name of the Division on behalf of the Department by the Governor, as Chairman of the Division, and attested by the Secretary of the Division, or such other officers as may be designated by resolution, and the corporate seal of the Division or a facsimile thereof shall be affixed thereto or reproduced thereon. The facsimile signatures of the Governor, as Chairman, and the Secretary, or such other officer, may be imprinted or reproduced on the Bonds, provided that, in accordance with the laws of Florida in effect on the date of the adoption of this Resolution, at least one signature, which may be that of the Bond Registrar/Paying Agent, required to be placed on the Bonds shall be manually subscribed. In the event that the laws of Florida relevant to the requirements for facsimile or manual signatures are changed prior to the delivery of the Bonds, then the signatures which are actually imprinted, reproduced, or manually subscribed on the Bonds shall be in compliance with the new laws. In case any one or more of the officers who shall have signed or sealed any of the Bonds shall cease to be such officer of the Division before the Bonds so signed and sealed shall have been actually sold and delivered, such Bonds may nevertheless be sold and delivered as herein provided and may be issued as if the person who signed or sealed such Bonds had not ceased to hold such office. Any Bonds may be signed and sealed on behalf of the Division by such person as at the actual time of the execution of such Bonds shall hold the proper office, although at the date of such Bonds such person may not have held such office or may not have been so authorized.

A certification as to Circuit Court validation, in the form hereinafter provided, shall be executed with the facsimile signature or manual signature of any present or future Chairman of the Governing Board of the Division.

SECTION 2.07. NEGOTIABILITY. The Bonds shall have all the qualities and incidents of a negotiable instrument under the Uniform Commercial Code - Investment Securities Law of the State of Florida. The original holder and each successive holder of any of the Bonds shall be conclusively deemed by his acceptance thereof to have agreed that the Bonds shall be and have all the qualities and incidents of a negotiable instrument under the Uniform Commercial Code - Investment Securities Law of the State of Florida.

SECTION 2.08. REGISTRATION. The Bonds shall be issued only as fully registered bonds without coupons. The Bond Registrar/Paying Agent shall be responsible for maintaining the books for the registration of and for the transfer of the Bonds in compliance with the Registrar, Paying Agent and Transfer Agreement, dated October 1, 1983, or successor agreement, between Citibank, N.A⁶., and the Board.

Upon surrender to the Bond Registrar/Paying Agent for transfer or exchange of any Bond, duly endorsed for transfer or accompanied by an assignment duly executed by the Registered Owner or his attorney duly authorized in writing, the Bond Registrar/Paying Agent shall deliver in the name of the transferee or transferees a new fully registered Bond or Bonds of authorized denominations of the same maturity for the aggregate principal amount which the Registered Owner is entitled to receive.

The principal amount of the Bonds shall be paid to the Registered Owner or registered assigns on the maturity date of the Bonds, unless redeemed prior thereto as provided in a subsequent resolution of the Division upon presentation and surrender of the Bonds at the principal office of the Bond Registrar/Paying Agent.

Interest shall be paid on the Interest Payment Dates to the Registered Owner of record whose name appears on the books of the Bond Registrar/Paying Agent as of 5:00 p.m. (local time, New York, New York) on the Record Date, by check or draft mailed (or transferred by a mode at least equally as rapid as mailing) from the Bond Registrar/Paying Agent to the Bondholder, or in certain cases shall be paid by wire transfer as provided by subsequent resolution of the Division, except for (i) Capital Appreciation Bonds which shall bear interest as described under the defined term Accreted Value, payable only upon redemption, acceleration or maturity thereof and (ii) Capital Appreciation and Income Bonds which shall bear interest as described under the defined term Appreciated Value (such interest accruing on or prior to the Interest Commencement Date being payable at maturity and such interest accruing after the Interest Commencement Date being payable periodically).

⁶ U.S. Bank Trust National Association, New York, NY, effective 1/7/03.

All Bonds presented for transfer, exchange, redemption or payment (if so required by the Division or the Bond Registrar/Paying Agent) shall be accompanied by a written instrument or instruments of transfer or authorization for exchange, in form and with guaranty of signature satisfactory to the Division and the Bond Registrar/Paying Agent, duly executed by the Registered Owner or by his duly authorized attorney.

Neither the Division nor the Bond Registrar/Paying Agent may charge the Bondholder or his transferee for any expenses incurred in making any exchange or transfer of the Bonds. However, the Division and the Bond Registrar/Paying Agent may require payment from the Bondholder of a sum sufficient to cover any tax, fee, or other governmental charge that may be imposed in relation thereto. Such governmental charges and expenses shall be paid before any such new Bond shall be delivered.

New Bonds delivered upon any transfer or exchange shall be valid obligations of the Department, evidencing the same debt as the Bonds surrendered, shall be secured by this Resolution, and shall be entitled to all of the security and benefits hereof to the same extent as the Bonds surrendered.

The Division and the Bond Registrar/Paying Agent may treat the Registered Owner of any Bond as the absolute owner thereof for all purposes, whether or not such Bond shall be overdue, and shall not be bound by any notice to the contrary. The person in whose name any Bond is registered may be deemed the owner thereof by the Division and the Bond Registrar/Paying Agent, and any notice to the contrary shall not be binding upon the Division or the Bond Registrar/Paying Agent.

In addition, notwithstanding the foregoing, to the extent permitted by applicable law, the Division may establish a system of registration with respect to any Series or all Series of Bonds issued hereunder and may issue certificated public obligations (represented by instruments) or uncertificated registered public obligations (not represented by instruments) commonly known as book-entry obligations, combinations thereof, or such other obligations as may then be permitted by law. The Division shall appoint such registrars, transfer agents, depositories and other agents as may be necessary to cause the registration, registration of transfer and reissuance of the Bonds within a commercially reasonable time according to the then current industry standards and to cause the timely payment of interest, principal and premium, if any, payable with respect to the Bonds. Any such system may be effective for any series of Bonds then Outstanding or to be subsequently issued, provided that if the Division adopts a system for the issuance of uncertificated public obligations, it may permit thereunder the conversion, at the option of a holder of any Bonds then Outstanding, of a certificated registered public obligation to an uncertificated registered obligation, and the reconversion of the same.

Notwithstanding the foregoing provisions of this Section 2.08, the Division reserves the right, on or prior to the delivery of the Bonds, to amend or modify the foregoing provisions relating to registration of the Bonds in order to comply with all applicable laws, rules, and regulations of the United States Government and the State of Florida relating thereto.

SECTION 2.09. AUTHENTICATION. No Bond shall be valid or obligatory for any purpose or be entitled to any security or benefit under this Resolution unless and until a certificate of authentication on such Bond substantially in the form herein set forth shall have been duly executed by the manual signature of the Bond Registrar/Paying Agent, and such executed certificate of the Bond Registrar/Paying Agent upon any such Bond shall be conclusive evidence that such Bond has been authenticated and delivered under this Resolution. The Bond Registrar/Paying Agent's certificate of authentication on any Bond shall be deemed to have been executed by it if signed by an authorized officer or signatory of the Bond Registrar/Paying Agent, but it shall not be necessary that the same officer or signatory sign the certificate of authentication on all of the Bonds issued hereinafter.

SECTION 2.10. DISPOSITION OF BONDS PAID OR EXCHANGED. Whenever any Bond shall be delivered to the Bond Registrar/Paying Agent for cancellation, upon payment of the principal amount thereof or for replacement or transfer or exchange, such Bonds shall either be retained by the Bond Registrar/Paying Agent for a period of time specified in writing by the Division or the Board or, at the option of the Division or the Board, shall be cancelled and destroyed by the Bond Registrar/Paying Agent and counterparts of a certificate of destruction evidencing such destruction shall be furnished to the Division or the Board.

SECTION 2.11. BONDS MUTILATED, DESTROYED, STOLEN OR LOST. In case any Bond shall be mutilated, or be destroyed, stolen or lost, the Division may in its discretion issue and deliver a new Bond of like tenor as the Bond so mutilated, destroyed, stolen, or lost, in exchange and substitution for such mutilated Bond, upon surrender and cancellation of such mutilated Bond or in lieu of and substitution for the Bond destroyed, stolen or lost, and upon the holder furnishing the Division proof of his ownership thereof and satisfactory indemnity and complying with such other reasonable regulations and

conditions as the Division may prescribe and paying such expenses as the Division may incur. If any such Bond shall have matured or be about to mature, instead of issuing a substitute Bond, the Division may pay the same, upon being indemnified as aforesaid, and if such Bond be lost, stolen or destroyed, without surrender thereof.

Any such duplicate Bonds issued pursuant to this Section shall constitute original, additional, contractual obligations on the part of the Department, whether or not the lost, stolen or destroyed Bonds be at any time found by anyone and such duplicate Bonds shall be entitled to equal and proportionate benefits and rights as to lien, source and security for payment, pursuant to this Resolution, from the Net Revenues.

SECTION 2.12. FORM OF BONDS. The text of the Bonds together with the form of the certificates to be endorsed thereon, shall be substantially of the following tenor, with such omissions, insertions and variations as may be necessary and desirable and authorized or permitted by this Resolution or any subsequent resolution adopted prior to the issuance thereof, or as may be necessary to comply with applicable laws, rules, and regulations of the United States Government and the State of Florida in effect upon the issuance thereof:

[FORM OF BOND INTENTIONALLY OMITTED]

ARTICLE III CONSTRUCTION OF TURNPIKE PLAN; APPLICATION OF BOND PROCEEDS; SECURITY FOR THE BONDS

SECTION 3.01. DEPARTMENT TO CONSTRUCT TURNPIKE PROJECTS. Pursuant to applicable laws, the Department shall construct the Turnpike Projects of the Turnpike Plan, subject to the provisions contained in this Resolution.

SECTION 3.02. APPLICATION OF BOND PROCEEDS. Upon receipt of the proceeds of the sale of any Series of the Bonds, and after reserving and providing for the payment of the Cost of Issuance, including a reasonable service charge for the services of the Division, the Division shall transfer and deposit the remainder of the proceeds of such Series of the Bonds as follows:

- (1) An amount equal to any accrued interest on such Series of Bonds shall be transferred to the Board to be deposited in the Bond Interest and Sinking Fund, hereinafter established, and used by the Board only for the payment of interest on such Series of Bonds;
- (2) The amount, if any, determined in the sole discretion of the Division prior to the sale of such Series of Bonds, as being necessary to provide for the payment of interest accruing on such series of Bonds for a reasonable period of time from the date of issuance of the Bonds shall be transferred to the Board and deposited in the Bond Interest and Sinking Fund and used by the Board only for the payment of interest on such Series of Bonds; and
- (3) An amount of money shall be deposited to the credit of the sub-account in the Debt Service Reserve Account established for such Series of Bonds in the aggregate amount necessary to make the amount to the credit of such sub-account equal to the Debt Service Reserve Requirement for such sub-account. The Debt Service Reserve Account need not be fully funded at the time of issuance of such Series of Bonds if (i) the Division elects by resolution adopted prior to issuance of such Series of Bonds, subject to the limits described below, to fully fund the applicable sub-account in the Debt Service Reserve Account over a period specified in such resolution not to exceed sixty (60) months, during which it shall make substantially equal monthly installments in order that the amounts on deposit therein at the end of such period shall equal the Debt Service Reserve Requirement for such sub-account, or (ii) it provides on the date of issuance of any Series of Bonds in lieu of such funds a Reserve Account Credit Facility in an amount equal to the difference between the Debt Service Reserve Requirement and the sums then on deposit (or required to be on deposit over a specified period as authorized above) in the applicable sub-account in the Debt Service Reserve Account. Such Reserve Account Credit Facility as provided above must provide for payment on any Interest Payment Date or Principal Payment Date on which a deficiency exists in moneys held hereunder for a payment with respect to the Bonds which cannot be cured by funds in any other account held pursuant to this Resolution and available for such purpose, and which shall name the Bond Registrar/Paying Agent or the Board for the benefit of the Bondholders as the beneficiary thereof. In no event shall the use of such Reserve Account Credit Facility be permitted if it would cause an impairment in any existing rating on the Bonds or any Series thereof. If the applicable sub-account in the Debt Service Reserve

Account is to be funded in installments pursuant to clause (i) above upon the issuance of any Additional Bonds, the deposits required pursuant to the foregoing may be limited to the amount which will be sufficient to pay the required monthly installments specified in such resolution, plus an additional amount necessary to make up any deficiencies caused by withdrawals or resulting from the semiannual valuation of the funds on deposit therein. If a disbursement is made from a Reserve Account Credit Facility as provided pursuant to clause (ii) above, the Department shall be obligated to either reinstate the maximum limits of such Reserve Account Credit Facility immediately following such disbursement or to deposit funds into the applicable sub-account in the Debt Service Reserve Account in the amount and manner provided under Section 4.03 (4) of this Resolution.

- (4) In the case of the proceeds of refunding bonds issued pursuant to Section 6.04, an amount which, together with any other available funds, is sufficient to defease and refund the Outstanding Bonds selected by the Division and to pay the amount of fees and expenses estimated to be due in connection with the defeasance and refunding, to be deposited into a separate trust fund created pursuant to the Escrow Deposit Agreement.
- (5) After making the transfers provided for in subsections (1) (2) (3) and (4) above, the balance of the proceeds of the Bonds sold shall be transferred to and deposited in the Turnpike Plan Construction Fund, hereinafter created, and used for the purposes of said Fund.

SECTION 3.03. TURNPIKE PLAN CONSTRUCTION TRUST FUND. There is hereby created a trust fund in the Treasury of the State of Florida to be known as the Florida Turnpike Plan Construction Trust Fund (which herein may be referred to as "Turnpike Plan Construction Fund"). The Turnpike Plan Construction Fund shall be used only for the payment of all or a portion of the costs of the Turnpike Plan, as provided in Section 1.03(H) of the Resolution. If the Bonds are issued in Series, separate accounts within the Turnpike Plan Construction Fund shall be established from the proceeds of the sale of each Series of Bonds to pay all or a portion of the cost of implementing those Turnpike Projects of the Turnpike Plan to be financed by that Series of Bonds which Turnpike Projects shall be identified by subsequent resolution adopted by the Division prior to the sale of the Bonds issued in the Series.

Requests for withdrawal of monies from the Turnpike Plan Construction Fund shall be made by the Department. Withdrawals from the Turnpike Plan Construction Fund shall be made upon warrants signed by the State Comptroller, countersigned by the Governor of the State of Florida, and drawn upon the State Treasury, or any other method provided by law. The warrant request shall be accompanied by a certificate of the Department to the effect that such withdrawal is a proper expenditure for the cost of the Turnpike Plan and, in the event the withdrawal is for reimbursement to the Department for payment of a cost of the Turnpike Plan the liability for which was incurred prior to the date of the adoption of this Resolution, by an opinion of nationally recognized bond/tax counsel that such payment will not adversely affect the exemption from Federal and State income taxation of interest on any of the Bonds. After performance of all audit review functions required by law and of all other actions required by law with respect to such warrant request, the State Comptroller will issue its warrant for each payment so requested.

If any unexpended balance of funds shall remain in any account of the Turnpike Plan Construction Trust Fund after the completion of the Turnpike Projects of the Turnpike Plan for which the Bonds were issued such unexpended balance shall be deposited in the Bond Redemption Account in the Sinking Fund, hereinafter created, to be used to purchase or redeem Bonds, unless otherwise requested by the Department, provided that, prior to any such other application, the Department receive an opinion of nationally recognized bond/tax counsel that such application will not adversely affect the exemption from Federal and State income taxation of interest on any of the Bonds.

SECTION 3.04. INVESTMENT OF TURNPIKE PLAN CONSTRUCTION FUNDS. Any moneys in the Turnpike Plan Construction Fund, not immediately needed for the purposes of said Fund, may be temporarily invested and reinvested, but only in the securities authorized in Section 18.10, Florida Statutes; provided, however, that such investments shall mature, or be subject to redemption on demand by the holder at a price not less than 100%, not later than the date when such moneys will be required for the purposes of said Fund.

Any and all income and interest received upon any investment or reinvestment of moneys in the Turnpike Plan Construction Trust Fund shall be deposited in said Fund and all investments or reinvestments shall be liquidated whenever necessary to provide moneys needed for the purposes of said Fund.

SECTION 3.05. LIEN OF BONDHOLDERS ON TURNPIKE PLAN CONSTRUCTION TRUST FUNDS. The Holders of each Series of Bonds shall have a lien on all the proceeds of such Series of Bonds deposited in the Turnpike Plan Construction Fund until such moneys are applied as provided herein.

SECTION 3.06. SECURITY FOR THE TURNPIKE REVENUE BONDS. The Bonds shall be payable from, and secured by a first lien upon, the Net Revenues.

ARTICLE IV PAYMENT AND APPLICATION OF REVENUES

SECTION 4.01. CREATION OF FUNDS AND ACCOUNTS. The following funds and accounts are hereby created and established:

The "Turnpike System Revenue Fund" (hereinafter referred to as the "Revenue Fund").

The "Turnpike System Operation and Maintenance Fund" (hereinafter referred to as the "O & M Fund"). There are hereby created two separate accounts in the O & M Fund to be known as the "Cost of Operation Account" and the "Cost of Maintenance Account".

The "Bond Interest and Sinking Fund" (hereinafter referred to as the "Sinking Fund"). There are hereby created five separate accounts in the Sinking Fund to be known as the "Interest Account", the "Principal Account", the "Bond Amortization Account", the "Debt Service Reserve Account" and the "Bond Redemption Account".

The "Turnpike System Renewal and Replacement Fund" (hereinafter referred to as the "Renewal and Replacement Fund" or "R & R Fund").

The "Turnpike System Operation and Maintenance Reserve Fund" (hereinafter referred to as the "O & M Reserve Fund").

The "Turnpike System General Reserve Fund" (hereinafter referred to as the "General Reserve Fund").

Except for the O & M Fund and the O & M Reserve Fund, the funds and accounts created and established by this Article IV, including the Collection Account(s), shall all constitute trust funds for the purposes provided in this Resolution, and the Holders of the Bonds shall have a lien on all moneys in such funds and accounts until applied as provided in this Article IV.

SECTION 4.02. COLLECTION OF REVENUES. From and after the time of issuance of any Bonds pursuant to this Resolution, all Revenues shall be collected by the Department and shall be deposited daily into a special account in one or more depositories. Said account shall be designated the "Florida Turnpike Collection Account" (the "Collection Account"). The Department shall transfer, no less than weekly, all moneys in the Collection Account(s) to the Board for deposit into the Revenue Fund. All such Revenues shall continue to be collected, deposited into the Collection Account(s) and transferred to the Board until provision has been made for the payment of the principal of all Bonds, premium, if any, and all interest on the Bonds.

SECTION 4.03. APPLICATION OF REVENUES. In each month while any of the Bonds remain outstanding and unpaid, the Gross Revenues received by the Board pursuant to Section 4.02 of this Resolution shall be deposited by the Board into the Revenue Fund.

The moneys in the Revenue Fund shall be applied in the following manner and for the following purposes:

- (1) Revenues shall first be used, to the fullest extent necessary, on the fifteenth (15th) day of each month, beginning with the fifteenth (15th) day of the first calendar month following the date on which any of the Bonds are delivered to the purchaser thereof:
 - (a) for deposit into the Cost of Operation Account such sums as shall be sufficient to pay one-twelfth of the Cost of Operation for such Fiscal Year as set forth in the Annual Budget of the Department.

(b) for deposit into the Cost of Maintenance Account such sums as shall be sufficient to pay one-twelfth of the Cost of Maintenance for such Fiscal Year as set forth in the Annual Budget of the Department.

No distinction shall exist in the use of the moneys on deposit in the Revenue Fund for payment into the Cost of Operation Account and the Cost of Maintenance Account, such accounts being on a parity with each other as to payment from the Revenue Fund. References to Annual Budget of the Department shall be deemed to include any amendment thereto made in accordance with the Resolution with the monthly payments increased or decreased, as appropriate, to reflect such amendment.

- (2) Revenues shall next be used, to the full extent necessary, for deposit into the Interest Account in the Sinking Fund, on the fifteenth (15th) day of each month, beginning with the fifteenth (15th) day of the first full calendar month following the date on which any or all of the Bonds are delivered to the purchaser thereof, such sums as shall be sufficient to pay one-sixth of the interest becoming due on the Bonds on the next semi-annual Interest Payment Date, provided, however, that such monthly deposits for interest shall not be required to be made into the Interest Account to the extent that money on deposit therein is sufficient for such purpose and, provided further, that in the event the Division has issued Variable Rate Bonds pursuant to the provisions of the Resolution, Revenues shall be deposited at such other or additional times and amounts as necessary to pay interest becoming due on the Variable Rate Bonds on the next Interest Payment Date, all in the manner provided in the subsequent resolution of the Division authorizing such Variable Rate Bonds. Such subsequent resolution shall require Revenues to be deposited no less frequently than monthly and in an amount equal to either:
 - (a) the interest accrued during the preceding month on such Variable Rate Bonds, or
 - (b) substantially equal monthly amounts reasonably calculated to provide sufficient amounts to pay the interest accrued as of the succeeding Interest Payment Date, plus an amount to be deposited in the month prior to the Interest Payment Date not less than the difference between (i) the sum of the monthly deposits since the preceding Interest Payment Date and (ii) the interest payable on the next Interest Payment Date.

In the event that the period to elapse between Interest Payment Dates will be other than six (6) months, then such monthly payments shall be increased or decreased as appropriate, in sufficient amounts to provide the required interest amount due on the next Interest Payment Date. Any monthly payment out of Revenues to be deposited as set forth above, for the purpose of meeting interest payments for any Series of Bonds, shall be adjusted, as appropriate, to reflect the frequency of Interest Payment Dates applicable to such Series.

(3) Revenues shall next be used, to the full extent necessary:

(a) for deposit in the Principal Account on the fifteenth (15th) day of each month in each year, in the case of Serial Bonds which mature semi-annually, one-sixth (1/6th) of the principal amount of the Serial Bonds which will mature and become due on such semi-annual maturity dates and, in the case of Serial Bonds which mature annually, one-twelfth (1/12th) of the principal amount of the Serial Bonds which will mature and become due on such annual maturity dates, beginning with the fifteenth (15th) day of the first full calendar month following the date on which any or all of the Bonds are delivered to the purchaser thereof, or on such date as shall hereafter be determined by subsequent resolution of the Division; provided, however, that such monthly deposits for principal shall not be required to be made into the Principal Account to the extent that money on deposit therein is sufficient for such purpose.

In the event the period to elapse between the date of delivery of the Bonds and the next principal payment date will be other than six (6) months, in the case of Serial Bonds which mature semi-annually, or twelve (12) months, in the case of Serial Bonds which mature annually, then such monthly payments shall be increased or decreased, as appropriate, in sufficient amounts to provide the required principal amount maturing on the next principal payment date. Any monthly payment of Revenues to be deposited as set forth above for the purpose of meeting payments of principal of the Bonds, shall be adjusted, as appropriate, to reflect the frequency of principal payments applicable to such Series of Bonds.

(b) for deposit into the Bond Amortization Account on the fifteenth (15th) day of each month in each year, beginning with the fifteenth (15th) day of the first full calendar month following the date on which any or all of the Bonds are delivered to the purchaser thereof, or on such date as determined by subsequent resolution, and in such amounts in each year as may be required for the payment of the Term Bonds payable from the Bond Amortization Account, as shall hereafter be determined by subsequent resolution of the Division.

The moneys in the Bond Amortization Account shall be used solely for the purchase or redemption of the Term Bonds payable therefrom. The Board may at any time purchase any of said Term Bonds at prices not greater than the then redemption price of said Term Bonds. If the Term Bonds are not then redeemable prior to maturity, the Board may purchase said Term Bonds at prices not greater than the redemption price of such Term Bonds on the next ensuing redemption date. The Board shall be mandatorily obligated to use any moneys in the Bond Amortization Account for the redemption prior to maturity of such Term Bonds in such manner and at such times as shall be determined by subsequent resolution of the Division. If, by the application of moneys in the Bond Amortization Account, the Board shall purchase or call for redemption in any year Term Bonds in excess of the installment requirement for such year, such excess of Term Bonds so purchased or redeemed shall be credited in such manner to the remaining amortization installments for the Term Bonds of the same Series and maturity as the Term Bonds so purchased or redeemed as the Board shall determine.

No distinction or preference shall exist in the use of the moneys on deposit in the Sinking Fund for payment into the Interest Account, the Principal Account and the Bond Amortization Account, such accounts being on a parity with each other as to payment from the Sinking Fund. Any deficiencies for prior payment into the Interest Account, the Principal Account and the Bond Amortization Account shall be restored from the first Net Revenues available to the Department.

(4) Revenues shall next be used, to the full extent necessary, for deposit into each sub-account in the Debt Service Reserve Account on the fifteenth (15th) day of each month in each year, beginning with the fifteenth (15th) day of the first full calendar month following the date on which any or all of the Bonds issued hereunder are delivered to the purchaser thereof, such sums as shall be at least sufficient to maintain an amount equal to the Debt Service Reserve Requirement established for the Bonds unless the Division has elected to fund the Debt Service Reserve Account over a period of time, in which case this maintenance requirement shall commence when the time period to fund the Account has ended.

Notwithstanding the foregoing provisions, in lieu of the required deposits of Revenues into the Debt Service Reserve Account, the Division may cause to be deposited into one or more sub-accounts in the Debt Service Reserve Account a Reserve Account Insurance Policy, a Reserve Account Letter of Credit, or other form of Reserve Account Credit Facility for the benefit of the Registered Owners of the Bonds for which such sub-account has been established in the amount required above which Reserve Account Insurance Policy or Reserve Account Letter of Credit or other Reserve Account Credit Facility shall be payable or available to be drawn upon, as the case may be, on any Interest Payment Date or Principal Payment Date on which a deficiency exists which cannot be cured by funds in any other account held for such Bonds pursuant to this Resolution and available for such purpose. If a disbursement is made under the Reserve Account Insurance Policy, the Reserve Account Letter of Credit or other Reserve Account Credit Facility, the Department shall be obligated to either reinstate such Reserve Account Insurance Policy, Reserve Account Letter of Credit or other Reserve Account Credit Facility, immediately following such disbursement to the amount required to be maintained in the Debt Service Reserve Account or to deposit into the applicable sub-account in the Debt Service Reserve Account Insurance Policy, Reserve Account Letter of Credit or other Reserve Account Letter of Credit or other Reserve Account Letter of Credit or other Reserve Account Credit Facility, or a combination of such alternatives as shall equal the amount required to be maintained.

In the event that any moneys shall be withdrawn by the Board from the Debt Service Reserve Account for deposit into the Interest Account, Principal Account or Bond Amortization Account, such withdrawals shall be subsequently restored from the first Net Revenues available to the Department after all required payments have been made into the Interest Account, Principal Account and Bond Amortization Account, including any deficiencies for prior payments, unless restored by a reinstatement under a Reserve Account Insurance Policy, Reserve Account Letter of Credit or other Reserve Account Credit Facility of the amount withdrawn.

Moneys in the Debt Service Reserve Account shall be used only for deposit into the Interest Account, Principal Account and Bond Amortization Account when the other moneys in the Sinking Fund available for such purpose are insufficient therefor.

The Division shall establish one or more separate sub-accounts in the Debt Service Reserve Account. Each sub-account may be established for one or more Series of Bonds. Each sub-account shall be available only to cure deficiencies in the accounts in the Sinking Fund with respect to the Series of Bonds for which such sub-account has been established, and no amounts in the other sub-accounts in the Debt Service Reserve Account shall be available for such purpose. Such separate sub-account shall be established and designated in the supplemental resolution authorizing such Series of Bonds. Such supplemental resolution may also specify the method of valuation of the amounts held in such separate sub-account.

Any moneys in a sub-account in the Debt Service Reserve Account in excess of the amount required to be maintained therein shall first be used to cure any deficiency in any other sub-account in the Debt Service Reserve Account and any remaining monies shall be transferred by the Board to the Renewal and Replacement Fund and used as provided herein for said Fund.

Notwithstanding any other provisions of section 4.03 to the contrary, the following requirements shall apply to the extent that they are additional or more restrictive than the provisions which would otherwise apply pursuant to this Resolution in the event the Debt Service Reserve Requirement is fulfilled by a deposit of a credit instrument (other than a credit instrument issued by Financial Guaranty Insurance Company ["Financial Guaranty"]) in lieu of cash:

- (a) A surety bond or insurance policy issued to the entity serving as trustee or paying agent (the "Fiduciary"), as agent of the Bondholders, by a company licensed to issue an insurance policy guaranteeing the timely payment of debt service on the Bonds (a "municipal bond insurer") may be deposited in the appropriate Debt Service Reserve subaccount to meet the Debt Service Reserve Requirement if the claims paying ability of the issuer thereof shall be rated "AAA" or "Aaa" by S&P or Moody's, respectively.
- (b) A surety bond or insurance policy issued to the Fiduciary, as agent of the Bondholders, by an entity other than a municipal bond insurer may be deposited in the appropriate Debt Service Reserve sub-account to meet the Debt Service Reserve Requirement if the form and substance of such instrument and the issuer thereof shall be approved by Financial Guaranty.
- (c) An unconditional irrevocable letter of credit issued to the Fiduciary, as agent of the Bondholders, by a bank may be deposited in the appropriate Debt Service Reserve sub-account to meet the Debt Service Reserve Requirement if the issuer thereof is rated at least "AA" by S&P. The letter of credit shall be payable in one or more draws upon presentation by the beneficiary of a sight draft accompanied by its certificate that it then holds insufficient funds to make a required payment of principal or interest on the Bonds. The draws shall be payable within two days of presentation of the sight draft. The letter of credit shall be for a term of not less than three years. The issuer of the letter of credit shall be required to notify the Department, the Division and the Fiduciary, not later than 30 months prior to the stated expiration date of the letter of credit, as to whether such expiration date shall be extended, and if so, shall indicate the new expiration date.

If such notice indicates that the expiration date shall not be extended, an amount sufficient to cause the cash or Permitted Investments on deposit in the appropriate Debt Service Reserve sub-account together with any other qualifying credit instruments, to equal the Debt Service Reserve Requirement on all Outstanding Bonds, shall be deposited in the Debt Service Reserve Account, such deposit to be paid in equal installments on at least a semi-annual basis over the remaining term of the letter of credit, unless the Reserve Account Credit Facility is replaced by a Reserve Account Credit Facility meeting the requirements in any of (a)-(c) above. The letter of credit shall permit a draw in full not less than two weeks prior to the expiration or termination of such letter of credit if the letter of credit has not been replaced or renewed. The Resolution shall, in turn, direct the Fiduciary to draw upon the letter of credit prior to its expiration or termination unless an acceptable replacement is in place or the appropriate Debt Service Reserve subaccount is fully funded in its required amount.

- (d) The use of any Reserve Account Credit Facility pursuant to this paragraph shall be subject to receipt of an opinion of counsel acceptable to Financial Guaranty and in form and substance satisfactory to Financial Guaranty as to the due authorization, execution, delivery and enforceability of such instrument in accordance with its terms, subject to applicable laws affecting creditors' rights generally, and, in the event the issuer of such credit instrument is not a domestic entity, an opinion of foreign counsel in form and substance satisfactory to Financial Guaranty. In addition, the use of an irrevocable letter of credit shall be subject to receipt of an opinion of counsel acceptable to Financial Guaranty and in form and substance satisfactory to Financial Guaranty to the effect that payments under such letter of credit would not constitute avoidable preferences under Section 547 of the U.S. Bankruptcy Code or similar state laws with avoidable preference provisions in the event of the filing of a petition for relief under the U.S. Bankruptcy Code or similar state laws by or against the issuer of the Bonds (or any other account party under the letter of credit). Any discretion exercised by FGIC under this paragraph shall be exercised in a reasonable manner.
- (e) The obligation to reimburse the issuer of a Reserve Account Credit Facility for any fees, expenses, claims or draws upon such Reserve Account Credit Facility shall be subordinate to the payment of debt service on the Bonds. The right of the issuer of a Reserve Account Credit Facility to payment or reimbursement of its fees and expenses shall

be subordinated to cash replenishment of the appropriate Debt Service Reserve sub-account, and, subject to the second succeeding sentence, its right to reimbursement for claims or draws shall be on a parity with the cash replenishment of the appropriate Debt Service Reserve sub-account. The Reserve Account Credit Facility shall provide for a revolving feature under which the amount available thereunder will be reinstated to the extent of any reimbursement of draws or claims paid. If the revolving feature is suspended or terminated for any reason, the right of the issuer of the Reserve Account Credit Facility to reimbursement will be further subordinated to cash replenishment of the appropriate Debt Service Reserve sub-account an amount equal to the difference between the full original amount available under the Reserve Account Credit Facility and the amount then available for further draws or claims. If (i) the issuer of a Reserve Account Credit Facility becomes insolvent or (ii) the issuer of a Reserve Account Credit Facility defaults in its payment obligations thereunder or (iii) the claims-paying ability of the issuer of the insurance policy or surety bond falls below a S&P "AAA" or a Moody's "Aaa" or (iv) the rating of the issuer of the letter of credit falls below a S&P "AAA", the obligation to reimburse the issuer of the Reserve Account Credit Facility shall be subordinate to the cash replenishment of the appropriate Debt Service Reserve sub-account

- (f) If (i) the revolving reinstatement feature described in the preceding paragraph is suspended or terminated or (ii) the rating of the claims paying ability of the issuer of the surety bond or insurance policy falls below a S&P "AAAI" or a Moody's "Aaa" or (iii) the rating of the issuer of the letter of credit falls below a S&P "AAI", either (x) an amount sufficient to cause the cash or Permitted Investments on deposit in the appropriate Debt Service Reserve sub-account to equal the Debt Service Reserve Requirement on all Outstanding Bonds shall be deposited into the appropriate Debt Service Reserve sub-account, such amount to be paid over the ensuing five years in equal installments deposited at least semi-annually or (y) such instrument shall be replaced with a surety bond, insurance policy or letter of credit meeting the requirements in any of (a)-(c) above within six months of such occurrence. In the event (i) the rating of the claims-paying ability of the issuer of the surety bond or insurance policy falls below "A" or (ii) the rating of the issuer of the letter of credit falls below "A" or (iii) the issuer of the Reserve Account Credit Facility defaults in its payment obligations or (iv) the issuer of the Reserve Account Credit Facility becomes insolvent, either (x) an amount sufficient to cause the cash or Permitted Investments on deposit in the appropriate Debt Service Reserve subaccount to equal the Debt Service Reserve Requirement on all Outstanding Bonds shall be deposited into the appropriate Debt Service Reserve sub-account, such amount to be paid over the ensuing year in equal installments on at least a monthly basis or (y) such instrument shall be replaced with a surety bond, insurance policy or letter of credit meeting the requirements in any of (a)-(c) above within six months of such occurrence.
- (g) Where applicable, the amount available for draws or claims under the Reserve Account Credit Facility may be reduced by the amount of cash or Permitted Investments deposited in the appropriate Debt Service Reserve sub-account pursuant to clause (x) of the preceding paragraph (f).
- (h) If the above described alternatives to a cash-funded Reserve Fund are chosen, any amounts owed to the issuer of such credit instrument as a result of a draw thereon or a claim thereunder, as appropriate, shall be included in any calculation of debt service requirements required to be made pursuant to the Authorizing Document for any purpose, e.g., rate covenant or additional bonds test.
- (j) The Resolution hereby requires the Fiduciary to ascertain the necessity for a claim or draw upon the Reserve Account Credit Facility and to provide notice to the issuer of the Reserve Account Credit Facility in accordance with its terms not later than three days (or such longer period as may be necessary depending on the permitted time period for honoring a draw under the Reserve Account Credit Facility prior to each interest payment date.
- (k) Cash on deposit in the appropriate Debt Service Reserve sub-account shall be used (or investments purchased with such cash shall be liquidated and the proceeds applied as required) prior to any drawing on any Reserve Account Credit Facility. If and to the extent that more than one Reserve Account Credit Facility is deposited in the appropriate Debt Service Reserve sub-account, drawings thereunder and repayments of costs associated therewith shall be made on a pro rata basis, calculated by reference to the maximum amounts available thereunder."
- (5) Revenues shall next be used, to the full extent necessary, for deposits in the Renewal and Replacement Fund on the fifteenth (15th) day of each month, beginning with the fifteenth (15th) day of the first full calendar month following the date on which any or all of the Bonds issued hereunder are delivered to the purchasers thereof, such sums as shall be sufficient to pay one twelfth (1/12th) of the amount certified by the Consulting Engineer for such Fiscal Year as necessary for the purposes of the Renewal and Replacement Fund provided, however, that (i) such required amounts for deposit may be increased or

decreased as the Consulting Engineer shall certify is necessary for the purposes of the Renewal and Replacement Fund, and (ii) in the event that the Consulting Engineer shall certify that the amounts on deposit are not necessary for the purposes of the Renewal and Replacement Fund such excess amount may be withdrawn from the Renewal and Replacement Fund by the Department and transferred to any other Fund and used as provided herein for said Fund.

The moneys in the Renewal and Replacement Fund shall be used, when necessary, for the purpose of paying the cost of replacement or renewal of capital assets or facilities, excluding non-Toll roads except Feeder Roads, of the Turnpike System, or extraordinary repairs of the Turnpike System excluding non-Toll roads except Feeder Roads. The moneys in the Renewal and Replacement Fund shall be used for payment into the Interest Account, Principal Account and Bond Amortization Account only when the moneys in the Revenue Fund and the Debt Service Reserve Account (including the Reserve Account Credit Facility, if any) are insufficient therefor.

The Renewal and Replacement Fund shall be a trust fund in the Treasury of the State of Florida. Requests for withdrawal of monies from the Renewal and Replacement Fund shall be made by the Department. Withdrawals shall be made upon warrants signed by the State Comptroller, countersigned by the Governor and drawn upon the State Treasury, or any other method provided by law. The warrant request shall be accompanied by a certificate of the Department to the effect that such withdrawal is a proper expenditure, in accordance with this Resolution, for the cost of major and non-ordinary renewal and replacement projects on the Florida Turnpike, other similar costs not included in Cost of Maintenance or Cost of Operations, or other purposes permitted herein. Investment of the moneys in the Renewal and Replacement Fund, not immediately needed for the purposes of said Fund, may be temporarily invested and reinvested, but only in the securities authorized in Section 18.10, Florida Statutes.

- (6) Revenues shall next be used, to the full extent necessary, for deposit into the O & M Reserve Fund on the fifteenth (15th) day of each month, beginning with the fifteenth (15th) day of the first full calendar month following the date on which any or all of the Bonds issued hereunder are delivered to the purchasers thereof, such sums as shall be at least sufficient to maintain an amount on deposit in the O & M Reserve Fund at least equal to one-eighth (1/8th) of the sum of the Cost of Operation and the Cost of Maintenance for such Fiscal Year as set forth in the Annual Budget of the Department. The moneys in the O & M Reserve Fund shall be used, when necessary, for the purpose of curing any deficiency in the O & M Fund, except as otherwise provided by this Resolution. Any moneys in the O & M Reserve Fund in excess of the amount required to be maintained therein may be transferred at the direction of the Department to the General Reserve Fund.
- (7) Thereafter, the balance of any monies remaining in the Revenue Fund not needed for the payments required in paragraphs (1) to (6), above, shall be deposited in the General Reserve Fund and applied by the Department for any lawful purpose; provided, however, that no such deposit shall be made unless all payments required in paragraphs (1) to (6), above, including any deficiencies for prior payments, have been made in full to the date of such deposit.

The General Reserve Fund shall be a fund in the Treasury of the State of Florida. Requests for withdrawal of monies shall be made by the Department in the manner provided by law. Investment of the moneys in the General Reserve Fund, not immediately needed, may be temporarily invested and reinvested as provided by law.

SECTION 4.04. INVESTMENT OF FUNDS. Unless otherwise provided, all moneys maintained at any time in the funds under the provisions of Section 4.03 may be invested in Permitted Investments; provided, however, that any investments of moneys needed to meet the requirements of Section 4.03 shall mature not later than the dates on which such moneys are needed. Unless otherwise provided herein or by subsequent resolution, any and all income and interest received upon any investments of the moneys in the funds created under Section 4.01 and administered by the Board, except such amounts required to be deposited in the Rebate Fund, shall be deposited by the Board in the Revenue Fund and used in the same manner and order of priority as other moneys on deposit therein.

SECTION 4.05. BOARD FISCAL AGENT FOR REVENUE FUND. Pursuant to Section 215.69 Florida Statutes, and other applicable statutes, from and after the date of the Bonds, the Board will administer the Revenue Fund pursuant to this Resolution.

Pursuant to the provisions of Section 215.69, Florida Statutes, after the Division receives the proceeds of the Bonds, pays its costs, and transfers the remainder of such proceeds as provided herein, the Board shall succeed to the powers, authority, duties, and discretions of the Division with regard to said Bonds and shall receive, manage, and disburse all moneys and administer and maintain all funds, and receive a fee therefor, except the Turnpike Plan Construction Fund, the Renewal and

Replacement Fund, and the General Reserve Fund, which will be administered by the Treasurer of the State of Florida pursuant to this Resolution.

SECTION 4.06. VALUATION OF FUNDS. Except as provided in Section 4.03(4), in computing the amount in any fund or account created under provisions of the Resolution for any purpose provided in the Resolution, obligations purchased as an investment of moneys therein shall be valued at the "cost" thereof, exclusive of accrued interest.

SECTION 4.07. BOND REDEMPTION ACCOUNT. Amounts held in the Bond Redemption Account shall be applied in each year as follows:

- (i) The Board shall endeavor to purchase Bonds then Outstanding at the most advantageous price obtainable with reasonable diligence, such price not to exceed the principal of, and accrued interest on, such Bonds, plus the premium, if any, which would be payable on the next optional redemption date to the Registered Owners of such Bonds if such Bonds were called for optional redemption on such date.
- (ii) Any remaining balance shall be applied as soon as practical to call for optional redemption or to provide for the payment of (in accordance with Section 7.01 hereof) such Bonds as the Department in its sole discretion shall determine.

However, there shall not be any obligation to redeem Bonds prior to maturity unless and until there are sufficient moneys on deposit in the Bond Redemption Account to provide for the redemption of at least Twenty-five Thousand Dollars (\$25,000) principal amount of Bonds at any one time.

ARTICLE V COVENANTS WITH BONDHOLDERS

SECTION 5.01. PLEDGE OF NET REVENUES. So long as any of the Bonds or interest thereon are outstanding and unpaid, all of the Net Revenues, as defined herein, shall be and are hereby pledged to the payment of the principal of and interest on the Bonds in the manner provided in this Resolution. The Holders of the Bonds shall have a valid and enforceable first lien on the Net Revenues until paid out and applied in the manner provided herein.

SECTION 5.02. REVENUE COLLECTION, DEPOSIT AND TRANSFER. The Department shall punctually collect, deposit and transfer the Revenues in the manner and at the times provided in this Resolution.

SECTION 5.03. ENFORCEABILITY BY BONDHOLDERS. This Resolution, including the pledge of the Net Revenues, as provided herein, shall be deemed to have been made for the benefit of, and shall be a contract with, the Holders from time to time of the Bonds, and such pledge and all the provisions of this Resolution shall be enforceable in any court of competent jurisdiction by any Holder or Holders of such Bonds, against either the Department or the Division. However, no covenant or agreement contained in this Resolution or any Bond issued pursuant thereto shall be deemed to be the covenant or agreement of any officer or employee of the State of Florida, in his or her individual capacity and neither the officers nor employees of the State of Florida nor any official executing any of the Bonds shall be liable personally on the Bonds or be subject to any personal liability or accountability by reason of the issuance thereof.

SECTION 5.04. MAINTENANCE BY DEPARTMENT. The Florida Turnpike shall be maintained by the Department or as otherwise may be provided by law.

SECTION 5.05. IMPLEMENTATION OF TURNPIKE PLAN. Upon receipt of the proceeds of any Series of the Bonds, the Department shall promptly proceed with the construction of those Turnpike Projects of the Turnpike Plan to be financed, in whole or in part, by the proceeds of such Series of Bonds in accordance with the plans and specifications prepared therefore and approved by the Department; the Department shall complete such construction with reasonable expedition in accordance with such plans and specifications, or such modifications or alterations thereof, including changes in design, alignment or location, which in the judgment of the Consulting Engineers will not substantially increase the cost of the Turnpike Plan and in the judgment of the Traffic Engineers will not materially adversely affect the Tolls.

SECTION 5.06. OPERATION BY DEPARTMENT. The Department shall be in full and complete charge of the operation of the Florida Turnpike and shall comply fully with the provisions of this Resolution relating to such operation.

SECTION 5.07. TOLL COVENANTS. (A) As long as any of the Bonds are Outstanding, the Department shall fix, establish and collect Tolls for the use of the Florida Turnpike (except non-Toll roads) and, in fixing and determining the rates of such Tolls, the Department shall take into consideration the amounts needed for the payment of the principal of and interest on the Bonds and the other payments required to be made under this Resolution.

(B) The Tolls shall at all times be fixed and established at such rates, and revised from time to time whenever necessary, so that the Gross Revenues shall be sufficient in each Fiscal Year to pay at least one hundred percent (100%) of an amount equal to the Cost of Maintenance and Cost of Operation, and so that the Net Revenues shall be sufficient in each Fiscal Year to pay at least one hundred twenty percent (120%) of an amount equal to the Annual Debt Service Requirement for the Bonds and at least one hundred percent (100%) of all other payments required by the terms of this Resolution.

The collection of the Revenues in any Fiscal Year in an amount in excess of the estimated Toll revenues specified above for such Fiscal Year shall not be taken into account as a credit against the requirement specified above for any subsequent Fiscal Year or Years. The Toll rates shall be established in the manner provided by law.

- (C) The Department shall be without power to reduce Toll rates or remove Tolls from all or a portion of the Turnpike System except in the manner provided herein, until all the Bonds and interest thereon have been fully paid and discharged, or such payment has been fully provided for. For purposes of this Section 5.07, conversion from one system of Toll collection (such as a ticket system) to another system of Toll collection (such as a barrier/ramp system) shall not be considered a removal of Tolls.
- (D) Any such reduction of the Toll rates or removal of Tolls from all or a portion of the Turnpike System shall be based upon a survey and recommendation of the Traffic Engineers who shall certify that in their opinion the amount of Tolls to be produced by said reduced rates or Toll removal in each Fiscal Year thereafter will be sufficient to comply with (B) above.
- (E) On or before February 1 in each Year the Department will review the financial condition of the Florida Turnpike and the Bonds in order to estimate whether the Revenues for the following Fiscal Year will be sufficient to comply with the provisions of (B) above and shall by resolution make a determination with respect thereto. Copies of such resolutions, properly certified, together with a certificate of an Authorized Officer of the Department setting forth a reasonably detailed statement of the actual and estimated Revenues and other pertinent information for the year upon which determination was made, shall be filed with the Board on or before said February 1. If the Department determines that the Revenues for the following Fiscal Year may not be sufficient for such purpose, the Department will forthwith cause the Traffic Engineers to make a study and to recommend a schedule of Tolls which will provide Revenues sufficient to comply with the provisions of (B) above in the following Fiscal Year and to restore any deficiency at the earliest practicable time; and, if there shall be such a deficiency indicated, the Department shall place such schedule of Tolls in effect as soon as practicable but not later than the next July 1.
- (F) Provided there is not a failure to pay the interest of and principal on the Bonds, as the same become due or mature, failure to comply with the Toll covenant contained in (B) above will not constitute a default if (i) the Department complies with the provisions of (E) above, or (ii) the Traffic Engineers are of the opinion that a Toll schedule which will comply with such Toll covenant is impracticable at that time, and so certifies, and the Department establishes a schedule of Tolls which is recommended by the Traffic Engineers to comply as nearly as practicable with such Toll covenant.
- (G) The Department may increase Toll rates and may increase the number of toll gates at any time and from time to time upon the written recommendation of the Traffic Engineers. The Department may make any other adjustment or reclassification of Toll rates or establish special Toll rates, except for Toll rate reduction, provided that such action (i) is recommended by the Traffic Engineers and affects traffic of a character specified by such Engineers accounting for less than 10% of the Revenues, as evidenced by a certificate of the Traffic Engineers and (ii) will not result in a reduction of Net Revenues for the then current or any future Fiscal Year, as determined by a certificate of the Traffic Engineers setting forth estimated Revenues and of the Department setting forth estimated payments for the Cost of Operation and the Cost of Maintenance. Toll rate reduction can be accomplished only as provided in (D), above.
- (H) The Department covenants that forthwith upon the adoption of any schedule of Tolls or revision thereof, certified copies thereof will be filed with the Board.
- (I) Nothing in the Resolution shall prevent the Department from continuing to collect Tolls after the Bond Retirement Date if the Department is authorized to do so pursuant to provisions of law.

SECTION 5.08. NO FREE USE OF FLORIDA TURNPIKE. The Department shall not allow or permit any free use of the Toll roads of the Florida Turnpike, except to officials or employees of the Department whose official duties in connection with the Florida Turnpike require them to travel over the Florida Turnpike, or except as may be provided by laws in effect on the date of the adoption of this Resolution. No discrimination in rates shall be made between users of the Florida Turnpike within the same class. Provided, however, that nothing in this Section 5.08 shall restrict the power of the Department to promulgate reasonable rules for the use of the Florida Turnpike or to provide for one-way Toll roads, nor affect the provisions of any Department rule in effect on the date of the adoption of this Resolution.

SECTION 5.09. ANNUAL BUDGETS. The Department shall annually, at least forty-five days preceding the beginning of each of the Fiscal Years, or at any other time as requested by the Board, prepare a detailed budget of the estimated expenditures for Cost of Operation and Cost of Maintenance of the Florida Turnpike during the succeeding fiscal year. The budget shall be adopted by resolution of the Department, and shall not be changed during the Fiscal Year except by the same procedure by which it was adopted. Copies of the annual budget and any changes therein shall be filed with the Board and, upon request, mailed to the original purchasers of the Bonds and any Bondholder.

SECTION 5.10. INSURANCE. The Department covenants that it will at all times cause to be maintained, to the extent reasonably obtainable, the following kinds and the following amounts of insurance, with such variations as shall reasonably be required to conform to applicable standard or customary insurance practice and subject to such exceptions and permissible deductions as are ordinarily required:

- (a) Multi-risk insurance on the facilities of the Turnpike System which are of an insurable nature and of the character usually insured by those operating similar facilities, covering direct physical loss or damage thereto from causes customarily insured against, in such amounts as the Consulting Engineers shall certify to be necessary or advisable to provide against such loss or damage and to protect the interest of the Department and the Bondholders;
- (b) Use and occupancy insurance covering loss of Revenues by reason of necessary interruption, total or partial, in the use of facilities of the Turnpike System, due to loss or damage to any such facility on which multi-risk insurance is maintained as provided in this Section, in such amount as the Consulting Engineers shall certify will provide income during the period of interruption, but in no event less than 12 months, in the event of the occurrence of any such loss or damage, equal to the amount of the loss of Revenues, computed on the basis of Revenues for the corresponding period during the preceding calendar year, or if such facility was not in operation during the preceding calendar year, then computed on the basis of the Consulting Engineers' estimate, attributable to such loss or damage;
- (c) War risk insurance, if obtainable from the United States Government or any agency thereof, covering direct physical loss or damage, and loss of Revenue attributable thereto, on the facilities of the Turnpike System which are insurable thereunder, in each case in the respective amount, as nearly as practicable, provided under clauses (a) and (b) above;
- (d) During the period of construction or reconstruction of any portion of the facilities of the Turnpike System, the Department shall require contractors constructing any such portion of the facilities of the Turnpike System to file bonds or undertakings for the full performance of such contracts, and under which all risks from any cause whatsoever, without any exceptions, during the period of such construction, shall be assumed by such contractors; and
- (e) Any additional or other insurance covering (i) loss or (ii) damage for which the Department is or may become liable.

The proceeds of the insurance policies referred to above, except use and occupancy insurance, shall be paid to the Department and used only for the purpose of restoring or replacing the damaged portions of the Florida Turnpike, excluding non-Toll roads except Feeder Roads, redeeming the Outstanding Bonds, as hereinafter provided, or reimbursing the Department when the Department has advanced its funds for such restoration or replacement. If such proceeds are more than sufficient for the purpose of restoration or replacement, the balance remaining shall be paid to the Board and deposited in the Bond Redemption Account in the Sinking Fund. If such proceeds shall be insufficient to restore or replace the damaged portions of the Florida Turnpike, excluding non-Toll roads except Feeder Roads, the deficiency shall be supplied by the Department to the extent permitted by law from available funds, provided, however, that if such insurance proceeds shall be sufficient to provide for the redemption of all Bonds then Outstanding and provide for the payment of all interest thereon, the Department may, in its discretion, direct the Board to provide for the redemption of all Bonds then Outstanding, and provide for the payment of all interest thereon, instead of restoring the Florida Turnpike, or parts thereof, as provided herein. In such event, such proceeds

shall be deposited in the Bond Redemption Account in the Sinking Fund and redemption made therefrom in the manner provided herein. Any restoration or replacement of the Florida Turnpike shall be promptly commenced and diligently prosecuted and completed according to plans approved by the Consulting Engineer. The proceeds of the use and occupancy insurance shall be deposited in the Revenue Fund.

Notwithstanding the foregoing, the Department may elect not to restore or replace part or all of the damaged portions of the Florida Turnpike if:

- (i) The Department shall obtain and furnish the Division a certificate of the Consulting Engineer stating that in the opinion of the Consulting Engineer (a) failure to restore or replace such damaged portion will not impair the ability of the Department to comply with the Toll Covenant set forth in Section 5.07 hereof; or (b) restoration or repair of such damaged portion is not economically feasible; and
- (ii) The insurance proceeds shall be deposited into the Bond Redemption Account and used for the purposes thereof.

All policies of insurance on the Florida Turnpike, or any parts thereof, shall be taken in the name of the Department, shall reference this Resolution and shall be filed with the Department.

SECTION 5.11. BOOKS AND RECORDS. The Department shall keep books and records of the acquisition and construction of the Turnpike Projects of the Turnpike Plan and the operation of the Florida Turnpike, which shall be separate and apart from all other books, records and accounts of the Department, in which complete and correct entries shall be made of the daily Tolls and other Revenues collected and of all transactions relating to the Turnpike Plan and the Florida Turnpike. Any Bondholder shall have the right at all reasonable times to inspect the Florida Turnpike upon payment of the regular Tolls for use of the Florida Turnpike and to inspect all records, accounts and data of the Department relating thereto.

The Board will keep books and records of the operation of the Revenue Fund provided for in this Resolution. Any holder of a Bond or Bonds will have the right at all reasonable times to inspect all records, accounts and data of the Board relating to such funds.

The Department covenants that, at least once each year, all the books, records and accounts relating to the Revenue Fund and other funds established by this Resolution, the acquisition and construction of the Turnpike Projects of the Turnpike Plan and the operation of the Florida Turnpike, including the collection of Tolls, are to be properly audited. Copies of the reports of such audits shall be mailed to the Board, and also, upon request, to any Bondholder. The provisions of this Section 5.11 shall fully apply until the Bond Retirement Date.

In the event that the holders of not less than twenty percent of the Bonds then Outstanding shall so request, the Department shall cause the audits referred to in this Section 5.11 to be made by a nationally known and recognized firm of certified public accountants (not more often, however, than once in any three year period) and the cost thereof shall be a Cost of Operation.

SECTION 5.12. BONDING OF OFFICIALS OR EMPLOYEES OF DEPARTMENT. All officials, employees, or agents of the Department engaged in the operation of the Florida Turnpike and handling in any way any of the Tolls or Revenues derived from the Florida Turnpike shall be required by the Department to furnish adequate bonds for the faithful accounting of all moneys likely to come into their hands.

SECTION 5.13. CONSULTING ENGINEER. Until all the Bonds and interest thereon have been paid or payment thereof has been provided for, the Department will retain, on an annual basis, a firm of nationally known and recognized engineers, as Consulting Engineer, to supervise generally the construction of the Turnpike Plan by making periodic construction inspections and reports. The Consulting Engineer will also advise and confer with the Department concerning the budget for operation, maintenance and repair of the Florida Turnpike, excluding non-Toll roads except Feeder Roads, and will annually make an independent inspection and a report concerning the condition thereof. Such reports, or reasonable summaries thereof, shall be mailed to the Holders of any Bond or Bonds requesting the same and filing his or her name and address with the Department, and shall also be mailed to the Board, and upon request to the original purchasers of the Bonds.

SECTION 5.14. TRAFFIC ENGINEERS. The Department shall retain a firm of nationally known and recognized Traffic Engineers whenever necessary to advise the Department with reference to Tolls and methods of collection of the same and for the performance of any acts or duties provided for such Traffic Engineers in this Resolution. The Traffic Engineer will annually provide a traffic and earnings report to the Department.

SECTION 5.15. COMPLIANCE WITH TAX REQUIREMENTS; REBATE FUND. (A) Except with respect to Taxable Bonds, in addition to any other requirement contained in this Resolution, the Division, the Board, and the Department hereby covenant and agree, for the benefit of the Holders from time to time of the Bonds, that each will comply with the requirements contained in Section 103 and Part IV of Subchapter B of Chapter 1 of the Internal Revenue Code of 1986, as amended, and temporary, proposed or permanent implementing regulations promulgated thereunder (the "Code") as shall be set forth in the non-arbitrage certificate of the Department dated and delivered on the date of original issuance and delivery of the Bonds. Specifically, without intending to limit in any way the generality of the foregoing, the Department covenants and agrees:

- (i) to pay or cause to be paid by the Board to the United States of America from the Revenues and any other legally available funds, at the times required pursuant to Section 148(f) of the Code, the excess of the amount earned on all nonpurpose investments (as defined in Section 148(f)(6) of the Code) over the amount which would have been earned if such nonpurpose investments were invested at a rate equal to the yield on the Bonds, plus any income attributable to such excess (the "Rebate Amount");
- (ii) to maintain and retain or cause to be maintained and retained all records pertaining to and to be responsible for making or causing to be made all determinations and calculations of the Rebate Amount and required payments of the Rebate Amount as shall be necessary to comply with the Code;
- (iii) to refrain from using proceeds from the Bonds in a manner that might cause the Bonds or any of them, to be classified as private activity bonds under Section 141(a) of the Code; and
- (iv) to refrain from taking any action that would cause the Bonds, or any of them to become arbitrage bonds under Section 148 of the Code.

The Department, the Division and the Board understand that the foregoing covenants impose continuing obligations that will exist throughout the term of the issue to comply with the requirements of the Code.

(B) The Department covenants and agrees that it shall maintain and retain all records pertaining to and it shall be responsible for making and having made all determinations and calculations of the Rebate Amount for each Series of Bonds issued hereunder for each Rebate Year within thirty (30) days after the end of such Rebate Year and within thirty (30) days after the final maturity of each such Series of Bonds. On or before the expiration of each such thirty (30) day period, the Department shall deposit or direct the Board to deposit into the Rebate Fund which is hereby created and established, from investment earnings or moneys deposited in the other Funds and Accounts created hereunder, or from any other legally available funds of the Department, an amount equal to the Rebate Amount for such Rebate Year. The Board shall use such moneys deposited in the Rebate Fund only for the payment of the Rebate Amount to the United States as required by subsection (A) of this Section 5.15, and as directed by the Department, which payments shall be made in installments, commencing not more than thirty (30) days after the end of the fifth Rebate Year and with subsequent payments to be made not later than five (5) years after the preceding payment was due except that the final payment shall be made within thirty (30) days after the final maturity of the last obligation of the series of Bonds issued hereunder. In complying with the foregoing, the Department may rely upon any instructions or opinions from a nationally recognized bond/tax counsel.

Notwithstanding anything in this Resolution to the contrary, to the extent moneys on deposit in the Rebate Fund are insufficient for the purpose of paying the Rebate Amount and other funds of the Department are not available to pay the Rebate Amount, then the Board shall pay the Rebate Amount first from Revenues and, to the extent the Revenues are insufficient to pay the Rebate Amount, then from moneys on deposit in any of the Funds and Accounts created hereunder.

If any amount shall remain in the Rebate Fund after payment in full of all Bonds issued hereunder and after payment in full to the United States in accordance with the terms hereof, such amounts shall be paid over to the Department and may be used for other purposes authorized by law.

The Rebate Fund shall be held separate and apart from all other funds and accounts of the Department and shall be subject to a lien in favor of the Bondholders, but only to secure payment of the Rebate Amount, and the moneys in the Rebate Fund shall be available for use only as herein provided.

The Division, the Board, and the Department shall not be required to continue to comply with the requirements of this Section in the event that the Department receives an opinion of nationally recognized bond/tax counsel that (i) such compliance is no longer required in order to maintain the exclusion from gross income for Federal income tax purposes of interest on the Bonds or (ii) compliance with some other requirement will comply with the provisions of the Code in respect of arbitrage rebate, or in the event that any other agency is subsequently designated by proper authority to comply with the requirements of this Section.

SECTION 5.16. FURTHER ASSURANCE. The Department shall, at any and all times so far as it may be authorized by law, pass, make, do, execute, acknowledge and deliver, all and every such further resolutions, acts, deeds, conveyances, assignments, transfers and assurances as may be necessary or desirable for the better assuring, conveying, granting, assigning and confirming all and singular the rights and Revenues and other moneys, securities and funds pledged or assigned under the Resolution, or intended so to be, or which the Department may hereafter become bound to pledge or assign.

SECTION 5.17. SALE AND LEASE OF PROPERTY. (A) The Department covenants that, except as otherwise permitted in the Resolution, it will not sell, lease or otherwise dispose of or encumber the Turnpike System or any part thereof, or properties or facilities thereof; provided, however, that, to the extent permitted by law, the Department may lease or make contracts or grant licenses for the operation of, or grant easements or other rights with respect to, any part of the Turnpike System, including but not limited to service stations, garages, stores, hotels, restaurants, recreational areas or facilities, or other concessions, only if such lease, contract, license or right does not, in the opinion of the Consulting Engineers, as shown by a certificate filed with the Department impede or restrict the operation by the Department of the Turnpike System, and does not in the opinion of nationally recognized bond/tax counsel adversely affect the exemption from federal and state income taxation of interest on any of the Bonds.

- (B) The Department may, however, to the extent permitted by law, from time-to-time sell any real property, machinery, fixtures, apparatus, tools, instruments, or other movable property acquired by it in connection with the Turnpike System, or any materials used in connection therewith, if the Department shall determine that such articles are no longer essential in connection with the Turnpike System and the proceeds thereof shall be deposited into the Revenue Fund.
- (C) Notwithstanding subsection (A) of this paragraph the Department may from time-to-time, to the extent permitted by law, sell, trade or lease such other property forming part of the Turnpike System as serves no useful purpose in connection with the Turnpike System and the proceeds of any such disposition shall be deposited into the Revenue Fund.
- (D) Notwithstanding subsection (A) of this paragraph, the Department may from time-to-time, to the extent permitted by law, permanently abandon, sell, trade or lease any property forming a part of the Turnpike System but only if;
 - (i) there shall be filed with the Board before such abandonment, sale, trade or lease, a certificate, signed by the Secretary of the Department stating:
 - (a) that the Department is not then in default in the performance of any of the covenants, conditions, agreements or provisions contained in the Resolution; and
 - (b) that in the opinion of the Traffic Engineers the Department is in full compliance with the requirements of Section 5.07 and will continue to be in compliance after giving effect to such abandonment, trade, sale or lease; and
 - (ii) the proceeds of the sale of any property forming part of the Turnpike System under subsection (D) of this Section shall be deposited in the Revenue Fund.

SECTION 5.18. LEGISLATIVE APPROVAL; ECONOMIC FEASIBILITY. The Department covenants that only those Turnpike Projects with prior legislative approval as required by law will be financed with Bond proceeds. Prior to any proceeding authorizing the sale of any Bonds, the Department shall have made, if required by law, a determination of economic feasibility of the Turnpike Projects identified in Section 1.03(D)(1)(2) and (3) to be financed by the proceeds of such Bonds and

shall have filed with the Division a certificate by an Authorized Officer of the Department setting forth the determination and a reasonably detailed statement of the information upon which the determination was made.

SECTION 5.19. GENERAL. The Division and the Department covenant that upon the date of issuance of any of the Bonds, all conditions, acts and things required by the Constitution or statutes of the State of Florida or by the Resolution to exist, to have happened and to have been performed precedent to or in the issuance of such Bonds shall exist, have happened and have been performed. The covenants herein made shall be in effect so long as any of the Bonds are Outstanding.

ARTICLE VI ADDITIONAL BONDS, REFUNDING BONDS AND ISSUANCE OF OTHER OBLIGATIONS

SECTION 6.01. ISSUANCE OF ADDITIONAL BONDS. The Division shall have the power to issue Additional Bonds, after the issuance of the Bonds originally issued pursuant to this Resolution, for the purpose of financing the cost of construction or acquisition of Turnpike Projects, or for the purpose of refunding Bonds, but only under the following terms, limitations and conditions:

- (A) The Board shall approve the fiscal sufficiency of the Additional Bonds prior to the sale thereof in accordance with Florida Law.
- (B) Sufficient Revenues shall have been collected by the Department and transferred to the Board to make all prior and current payments under this Resolution and neither the Division nor the Department shall be in default in the performance of any of the obligations, provisions or covenants contained in this Resolution on the date of the delivery of the Additional Bonds.
- (C) All principal of and interest on the Bonds which matured and became due on or prior to the date of delivery of the Additional Bonds shall have been fully paid.
- (D) A certificate shall be filed with the Board and the Division signed by an Authorized Officer of the Department setting forth the amount of Net Revenues collected during the immediately preceding Fiscal Year or any twelve (12) consecutive months selected by the Department out of the fifteen (15) months immediately preceding the date of such certificate.
- (E) A certificate shall be filed with the Board and the Division by the Traffic Engineer stating his estimate of the amount of Net Revenues to be collected during the current Fiscal Year and in each Fiscal Year thereafter to and including the third (3rd) complete Fiscal Year immediately succeeding the Consulting Engineer's estimated date for the completion and placing in operation of the Turnpike Project(s) to be financed by the Additional Bonds then proposed to be issued, taking into account any adopted revisions, to be effective during such period, of the Tolls, fees, rates, receipts, charges, rents and other income derived from or in connection with the operation of the Florida Turnpike.
 - (F) Determinations must be made by both the Board and the Division as follow:
 - (1) that the amount shown by the certificate of subsection (D) shall be not less than one hundred twenty percent (120%) of the amount of the Annual Debt Service Requirement for the current Fiscal Year on account of all Bonds then Outstanding; and
 - (2) that the amount shown by the certificate of subsection (E) for the current Fiscal Year and for each Fiscal Year to and including the first (1st) complete Fiscal Year immediately succeeding the Consulting Engineer's estimated date for the completion and placing in operation of the Turnpike Project(s) to be financed by the Additional Bonds then proposed to be issued shall be not less than one hundred twenty percent (120%) of the amount of the Annual Debt Service Requirement for each such Fiscal Year on account of all Bonds then Outstanding and the Additional Bonds then proposed to be issued; and
 - (3) that the amount shown by the certificate of subsection (E) for each of the three (3) complete Fiscal Years immediately succeeding the Consulting Engineer's estimated date for the completion and placing in operation of the Turnpike Project(s) to be financed by the Additional Bonds then proposed to be issued shall be not less than one hundred twenty percent (120%) of the Maximum Annual Debt Service for each such Fiscal Year on account of all Bonds then Outstanding and the Additional Bonds then proposed to be issued.

In making the determinations of this subsection (F), the debt service requirement of Bonds to be refunded, and defeased, from the proceeds of the Additional Bonds proposed to be issued should not be counted in addition to the debt service requirement of the refunding Additional Bonds.

SECTION 6.02. ADDITIONAL BONDS SECURED BY ORIGINAL RESOLUTION. All such Additional Bonds shall be deemed to have been issued pursuant to the Resolution authorizing the issuance of the Bonds. All of the provisions of this Resolution (except as to details inconsistent therewith) shall be deemed to be part of the proceedings authorizing such Additional Bonds, and except as to any necessary differences such as in the maturities thereof, or the rate or rates of interest, or the provisions for redemption or purchase and any differences respecting the use of moneys in various sub-accounts in the Debt Service Reserve Account for one or more Series of Bonds or the differences in Credit Facilities thereof, such Additional Bonds shall be on a parity as to lien on the Net Revenues and shall be entitled to the same benefit and security of this Resolution as the Bonds originally authorized and issued pursuant to this Resolution. Provided, however, that nothing in this Resolution shall prohibit the issuance of Additional Bonds for Turnpike Projects of a type different from those financed by the Bonds originally issued pursuant to this Resolution.

Whenever the words "Bond" or "Bonds" are used in this Resolution authorizing the issuance of the Bonds, such words shall be deemed to include, and shall include, any Additional Bonds hereafter issued and the terms, limitations and conditions in this Article VI.

SECTION 6.03. REFUNDING BONDS. All of the Bonds originally issued pursuant to this Resolution then outstanding, together with all Additional Bonds theretofore issued and then outstanding, may be refunded as a whole or in part. This Section 6.03 shall not be construed as a limitation on the Division's authority to issue refunding obligations that are junior to the Bonds or refunding Bonds for the purpose of refunding junior obligations. If the Annual Debt Service Requirement of the refunded Bonds, then the provisions of Section 6.01(D), (E) & (F) of this Resolution shall not apply to the issuance of the refunding Bonds.

SECTION 6.04. ISSUANCE OF OTHER OBLIGATIONS. The Division and Department covenant that until the Bonds are defeased as provided herein, they will not issue any other obligations, except the Bonds and Additional Bonds nor voluntarily create or cause to be created any other debt, lien, pledge, assignment, encumbrance or other charge, having priority to or being on a parity with the lien of the Holders of the Bonds issued pursuant to this Resolution upon the Net Revenues pledged as security for such Bonds in this Resolution. Any such other obligations hereafter issued by the Division and Department secured by the Net Revenues, in addition to the Bonds authorized by this Resolution and such Additional Bonds provided for in this Resolution, shall contain an express statement that such obligations are junior, inferior, and subordinate to the Bonds theretofore or thereafter issued, as to lien on and source and security for payment from the Net Revenues defined herein. The Department further covenants that it will not issue any obligations, or create, or cause or permit to be created, any debt, lien, pledge, assignment, encumbrance, or any charge upon any of the properties of the Florida Turnpike except for the Net Revenues or as otherwise provided in this Resolution.

SECTION 6.05. ASCENDING JUNIOR LIEN OBLIGATIONS. The Division shall have the power to issue obligations which are junior, inferior, and subordinate to the Bonds as to lien on and source and security for payment from the Net Revenues and to provide that such junior obligations shall ascend to parity status with the Bonds as to lien on and source and security for payment from the Net Revenues upon compliance with the conditions and requirements for Additional Bonds and upon such other terms, conditions and requirements as provided by subsequent resolution of the Division.

ARTICLE VII MISCELLANEOUS

SECTION 7.01. DEFEASANCE. The covenants, liens and pledges entered into, created or imposed pursuant to the Resolution may be fully discharged and satisfied with respect to the Bonds in any one or more of the following ways:

- (a) By paying the principal of and interest on Bonds when the same shall become due and payable; or
- (b) By depositing in the Interest Account, the Principal Account and the Bond Amortization Account and/or in such other accounts which are irrevocably pledged to the payment of Bonds, as the Department and the Division may hereafter create and establish by resolution, certain moneys which together with other moneys lawfully available therefor shall be sufficient at the time of such deposit to pay when due the principal, redemption premium, if any, and interest due and to become due on said Bonds on or prior to the redemption date or maturity date thereof; or

(c) By depositing in the Interest Account, the Principal Account and the Bond Amortization Account and/or such other accounts which are irrevocably pledged to the payment of Bonds as the Department and the Division may hereafter create and establish by resolution moneys which, together with other moneys lawfully available therefor when invested in such Defeasance Obligations as are described in clause (i) of the definition of "Defeasance Obligations" in Article I of this Resolution, will provide moneys (principal and interest thereof at maturity) which shall be sufficient to pay the principal, redemption premium, if any, and interest due and to become due on said Bonds on or prior to a date fixed for redemption or the maturity date thereof.

Upon such payment or deposit in the amount and manner provided in this section 7.01 of this Resolution, Bonds shall be deemed to be paid and shall no longer be deemed to be Outstanding for the purposes of the Resolution and all liability of the Department or Division with respect to said Bonds shall cease, terminate and be completely discharged and extinguished, and the Holders thereof shall be entitled for payment solely out of the moneys or securities so deposited.

- (d) As to Variable Rate Bonds, whether discharged and satisfied under the provisions of subsection (a), (b) and (c) above, the amount required for the interest thereon shall be calculated at the maximum rate permitted by the terms of the provisions which authorized the issuance or sale of such Variable Rate Bonds; provided, however, that if on any date, as a result of such Variable Rate Bonds having borne interest at less than such maximum rate for any period, the total amount of moneys and Defeasance Obligations on deposit for the payment of interest on such Variable Rate Bonds is in excess of the total amount which would have been required to be deposited on such date in respect of such Variable Rate Bonds in order to fully discharge and satisfy such Bonds pursuant to the provisions of this Section, the Department or the Board may use the amount of such excess free and clear of any trust, lien, security interest, pledge or assignment securing said Variable Rate Bonds or otherwise existing under the Resolution.
- (e) Notwithstanding any of the provisions of this Resolution to the contrary, Option Bonds may only be fully discharged and satisfied either pursuant to subsection (a) above or by depositing in the Interest Account, the Principal Account and the Bond Amortization Account, or in such other accounts which are irrevocably pledged to the payment of the Option Bonds, as the Department and Division may hereafter create and establish by resolution, moneys which together with other moneys lawfully available therefor shall be sufficient at the time of such deposit to pay when due the maximum amount of principal of and redemption premium, if any, and interest on such Option Bonds which could become payable to the Holders of such Bonds upon the exercise of any options provided to the Holders of such Bonds; provided, however, that if, at the time a deposit is made pursuant to this subsection (e), the options originally exercisable by the Holder of an Option Bond are no longer exercisable, such Bond shall not be considered an Option Bond for purposes of this subsection (e).
- (f) Notwithstanding the foregoing, all references to the discharge and satisfaction of Bonds shall include the discharge and satisfaction of any Series of Bonds, any portion of any Series of Bonds, any maturity or maturities of any Series of Bonds, any portion of a maturity of any Series of Bonds or any combination thereof, provided that the provisions of this subsection (f) shall not affect the requirements regarding Option Bonds set forth in subsection (e).
- (g) If any portion of the moneys deposited for the payment of the principal of and redemption premium, if any, and interest on any portion of Bonds is not required for such purpose, the Department or the Board may use the amount of such excess free and clear of any trust, lien, security interest, pledge or assignment securing said Bonds or otherwise existing under the Resolution.

SECTION 7.02. CONCERNING THE RESERVE ACCOUNT CREDIT FACILITY, AND THE BOND INSURANCE POLICY. As long as the Department shall have a Reserve Account Credit Facility on deposit in the Debt Service Reserve Account the Department covenants that it will comply with the provisions of the Reserve Account Credit Facility.

As long as any Series of Bonds are insured by a Bond Insurance Policy the Department covenants to comply with the requirements and conditions of the Bond Insurance Policy.

SECTION 7.03. MODIFICATION OR AMENDMENT. Except as otherwise provided in the second paragraph hereof, no material modification or amendment of the Resolution, or of any resolution amendatory thereof or supplemental thereto, may be made without the consent in writing of (i) the Holders of more than fifty percent in principal amount of the Bonds then Outstanding or (ii) in case less than all of the several Series of Bonds then Outstanding are affected by the modification or amendment, the Holders of more than fifty percent in principal amount of the Bonds of each Series so affected and Outstanding

at the time such consent is given; provided, however, that no modification or amendment shall permit a change in the maturity of such Bonds or a reduction in the rate of interest thereon, or affecting the unconditional promise of the Department to fix, maintain and collect Tolls for the use of the Turnpike System, excluding non-Toll roads, or to pay the interest of and principal on the Bonds, as the same mature or become due, from the Net Revenues of the Turnpike System, or reduce the percentage of Holders of Bonds required above for such modification or amendments, without the consent of the Holders of all the Bonds.

For purposes of this Section of Article VII hereof, to the extent any Series of Bonds is insured by a Bond Insurance Policy and such Series of Bonds is then rated in as high a rating category as the rating category in which such Series of Bonds was rated at the time of initial issuance and delivery thereof by a Rating Agency, then the consent of the issuer of the Bond Insurance Policy shall constitute the consent of the Holders of such Series.

The Resolution may be amended, changed, modified and altered without the consent of the Holders of Bonds, (i) to cure any ambiguity, correct or supplement any provision contained herein which may be defective or inconsistent with any other provisions contained herein, (ii) to provide other changes including such changes as may be necessary in order to adjust the terms hereof so as to facilitate the issuance of various types of Bonds including, but not limited to, Variable Rate Bonds, Capital Appreciation Bonds, Option Bonds, Capital Appreciation and Income Bonds and Taxable Bonds which will not adversely affect the interest of such Holder of Bonds, (iii) to provide for the issuance of Bonds in coupon form if, in the opinion of a nationally recognized bond/tax counsel, such issuance will not affect the exemption from Federal income taxation of interest on the Bonds, (iv) to obtain credit enhancements or a higher rating in one of the three highest full rating categories of a Rating Agency, (v) to add to the covenants and agreements of the Division or the Department in the Resolution, other covenants and agreements to be observed by the Division or the Department which are not contrary to or inconsistent with the Resolution as theretofore in effect, (vi) to add to the limitations and restrictions in the Resolution, other limitations and restrictions to be observed by the Division or the Department which are not contrary to or inconsistent with the Resolution as theretofore in effect, (vii) to permit the qualification hereof and thereof under the Trust Indenture Act of 1939, as amended, or any similar federal statute hereafter in effect or to permit the qualification of the Bonds for sale under the securities laws of any of the states of the United States of America and (viii) to enable the Division and the Department to comply with their covenants, agreements and obligations under Section 5.15.

SECTION 7.04. USE OF ADDITIONAL FUNDS FOR DEBT PAYMENT. Nothing herein contained shall preclude the Department, the Division or the Board from using any legally available funds, in addition to the Net Revenues, which may come into their possession, including the proceeds of sale of refunding Bonds, contributions, or grants, for the purpose of payment of principal of and interest on the Bonds, or the purchase or redemption of such Bonds in accordance with the provisions of this Resolution.

SECTION 7.05. SEVERABILITY OF INVALID PROVISION. If any one or more of the covenants, agreements, or provisions of this Resolution shall be held contrary to any express provision of law or contrary to the policy of express law, though not expressly prohibited, or against public policy, or shall for any reason whatsoever be hold invalid, then such covenants, agreements, or provisions shall be null and void and shall be deemed separable from the remaining covenants, agreements, or provisions, and shall in no way affect the validity of all the other provisions of this Resolution or of the Bonds issued hereunder.

SECTION 7.06. NONPRESENTMENT OF BONDS: FUNDS HELD FOR BONDS AFTER MATURITY OF BONDS. In the event any Bond shall not be presented to the Bond Registrar/Paying Agent for payment within five years after the principal becomes due, either at maturity, or otherwise, the funds for payment of said principal on deposit with the Bond Registrar/Paying Agent shall be remitted to the Board for disposition in accordance with the laws of Florida. In the event the Bond Registrar/Paying Agent shall not have been able to pay the interest, either all or a portion thereof, on any Bond within five years after the principal thereof becomes due, either at maturity, or otherwise, the funds on deposit with the Bond Registrar/Paying Agent for the payment of said interest shall be remitted to the Board for disposition in accordance with the laws of Florida. The earnings on the funds which were held to pay the principal and the interest on said Bond shall be governed by the Registrar, Paying Agent and Transfer Agreement.

SECTION 7.07. BOND ANTICIPATION NOTES. Notwithstanding any other provision of this Resolution, if the Division shall deem it advisable, short-term obligations (hereinafter "Notes") are hereby authorized to be issued by the Division on behalf of the Department in anticipation of the sale and delivery of Bonds, to pay a portion of the costs of the Turnpike Plan. The Notes shall be payable from the proceeds received from the sale of the Bonds and, in the interim, from the Net Revenues. The Notes may be issued in such denomination or denominations, in the aggregate principal amount (in combination with Bonds, not to exceed \$4,419,997,419.20), in the form, may bear interest at the lawful rate or rates payable on such dates (not to exceed

five (5) years from the date of issue) and may be subject to such conditions and terms as the Division shall deem necessary or desirable in connection with such Notes, all as shall be provided by resolution of the Division adopted at or before sale of the Notes, in accordance with Section 215.68(7), Florida Statutes.

SECTION 7.08. CAPITAL APPRECIATION BONDS; CAPITAL APPRECIATION AND INCOME BONDS. (a) For the purposes of (i) receiving payment of the redemption price if a Capital Appreciation Bond is redeemed prior to maturity, or (ii) computing the amount of the Maximum Annual Debt Service and of Bonds held by the Registered Owner of a Capital Appreciation Bond in giving to the Department any notice, consent, request or demand pursuant to the Resolution for any purpose whatsoever, the principal amount of a Capital Appreciation Bond shall be deemed to be its Accreted Value.

(b) For the purposes of (i) receiving payment of the redemption price if a Capital Appreciation and Income Bond is redeemed prior to maturity, or (ii) computing the amount of the Maximum Annual Debt Service and of Bonds held by the registered owner of a Capital Appreciation and Income Bond in giving to the Department any notice, consent, request or demand pursuant to the Resolution for any purpose whatsoever, the principal amount of a Capital Appreciation and Income Bond shall be deemed to be its Appreciated Value.

SECTION 7.09. DEPARTMENT TO REPURCHASE OBLIGATIONS. The Department and the Board shall have the power to purchase Bonds and other obligations out of any funds available therefor. The Department and the Board may hold, cancel or resell such Bonds and other obligations subject to and in accordance with the proceedings of the Division.

SECTION 7.10. VALIDATION AUTHORIZED. The attorneys for the Division are herein and hereby authorized to institute proceedings to validate the proposed issue of Bonds.

SECTION 7.11. REPEAL OF INCONSISTENT RESOLUTIONS. All resolutions and parts of resolutions heretofore adopted pertaining to the subject matter of this Resolution, to the extent that they are inconsistent with this Resolution, are hereby repealed, revoked, and rescinded.

SECTION 7.12. EFFECTIVE DATE. This Resolution shall take effect immediately upon its adoption.

Adopted on October 25, 1988; amended and restated on May 17, 2005.

FORTY-EIGHTH SUPPLEMENTAL TURNPIKE REVENUE BOND RESOLUTION

A RESOLUTION (FORTY-EIGHTH SUPPLEMENTAL RESOLUTION) OF THE GOVERNING BOARD OF THE DIVISION OF BOND FINANCE OF THE STATE BOARD OF ADMINISTRATION OF FLORIDA AMENDING THE TURNPIKE REVENUE BOND AUTHORIZING RESOLUTION AND THE FORTY-SEVENTH SUPPLEMENTAL RESOLUTION TO REVISE THE DEBT SERVICE RESERVE REQUIREMENT FOR THE STATE OF FLORIDA, FLORIDA DEPARTMENT OF TRANSPORTATION TURNPIKE REVENUE BONDS; AND PROVIDING FOR AN EFFECTIVE DATE.

BE IT RESOLVED by the Governor and Cabinet of the State of Florida sitting as the Governing Board of the Division of Bond Finance of the State Board of Administration of Florida, on behalf of the State of Florida Department of Transportation, as follows:

SECTION 1. All terms used in the Authorizing Resolution and in the Forty-seventh Supplemental Resolution adopted on June 13, 2018, shall apply fully to this resolution.

SECTION 2. The Authorizing Resolution shall be deemed to have been amended as follows, if and when, in accordance with Section 7.03 of the Authorizing Resolution, the Division shall have obtained the consent of the Holders of more than fifty percent in principal amount of the Bonds then Outstanding:

(a) Amendment to Section 1.02 of the Authorizing Resolution. The definition of "Debt Service Reserve Requirement" shall be amended to read as follows:

"Debt Service Reserve Requirement" shall mean, with respect to all Bonds issued hereunder, the sum of the Debt Service Reserve Requirements for each sub-account in the Debt Service Reserve Account. The Debt Service Reserve Account shall mean an amount to be determined by subsequent resolution of the Division, which amount shall not exceed the lesser of

- (i) 125% of the average Annual Debt Service Requirement for the then-current and succeeding Fiscal Years;
- (ii) Maximum Annual Debt Service;
- (iii) 10% of the aggregate of the original proceeds received from the initial sale of all Outstanding Bonds; or
- (iv) The maximum debt service reserve permitted with respect to tax-exempt obligations under the U.S. Internal Revenue Code, as amended,

with respect to the Bonds for which such sub-account has been established. Such amount may be zero. In the event the Division shall hereafter issue Variable Rate Bonds, the maximum amount required to be deposited in the Interest Account, hereinafter created, for the payment of interest on such Variable Rate Bonds, for the purpose of determining the Maximum Annual Debt Service for such Variable Rate Bonds, shall be calculated by deeming the interest rate on Variable Rate bonds to be equal to the Maximum Interest Rate.

SECTION 3. The initial Registered Owners of Bonds issued pursuant to the Forty-seventh Supplemental Resolution and the initial Registered Owners of Bonds of subsequent Series, by virtue of their purchase and acceptance of such Bonds, shall be deemed to have consented to in writing and approved: (i) the amendment to the Authorizing Resolution set forth in Section 2 herein, and (ii) the reduction of the Debt Service Reserve Requirement to zero on the Bonds issued pursuant to the Forty-seventh Supplemental Resolution and the establishment of the Debt Service Reserve Requirement at zero for all Bonds of subsequent Series, in each case upon the effectiveness of the amendment set forth in Section 2 herein. Once the Debt Service Reserve Requirement has been reduced to or established at zero, as the case may be, on the Bonds issued pursuant to the Forty-seventh Supplemental Resolution and on all Bonds of subsequent Series, such Bondholders shall no longer have any claim on any subaccount in the Debt Service Reserve Account. All subsequent Registered Owners of Bonds issued pursuant to the Forty-seventh Supplemental Resolution and all subsequent Registered Owners of Bonds of subsequent Series shall be bound by the terms of such consent and approval.

SECTION 4. This Forty-eighth Supplemental Resolution shall take effect immediately upon its adoption.

Adopted by the Governor and Cabinet of the State of Florida sitting as the Governing Board of the Division of Bond Finance of the State Board of Administration of Florida, on behalf of the Department of Transportation, on December 4, 2018.

FIFTY-EIGHTH SUPPLEMENTAL TURNPIKE REVENUE BOND RESOLUTION

A RESOLUTION (THE FIFTY-EIGHTH SUPPLEMENTAL RESOLUTION) OF THE GOVERNING BOARD OF THE DIVISION OF BOND FINANCE OF THE STATE BOARD OF ADMINISTRATION OF FLORIDA SUPPLEMENTING THE AUTHORIZING RESOLUTION, AS SUPPLEMENTED AND AMENDED; AUTHORIZING THE COMPETITIVE SALE AND ISSUANCE OF STATE OF FLORIDA, DEPARTMENT OF TRANSPORTATION TURNPIKE REVENUE REFUNDING BONDS, SERIES (TO BE DETERMINED); AUTHORIZING A NOTICE OF BOND SALE; AUTHORIZING A PRELIMINARY AND A FINAL OFFICIAL STATEMENT; PROVIDING FOR OTHER TERMS AND AUTHORIZATIONS IN CONNECTION WITH THE ISSUANCE AND COMPETITIVE SALE OF SUCH BONDS; AND PROVIDING FOR AN EFFECTIVE DATE.

WHEREAS, acting on behalf of the Department, the Governing Board of the Division adopted a resolution on October 25, 1988, as amended and restated on May 17, 2005 (the "Authorizing Resolution"), authorizing the issuance of State of Florida Department of Transportation Turnpike Revenue by the Division, from time to time, in one or more Series, subject to the terms and conditions of the Authorizing Resolution; and

WHEREAS, the Department has requested the Division to issue the Refunding Bonds to refund the Refunded Bonds; and

WHEREAS, as of the date hereof, there is an aggregate principal amount of \$3,105,730,000 of Bonds currently Outstanding; and

WHEREAS, the Governing Board wishes to authorize the competitive sale and issuance of the Refunding Bonds by the Division and provide for various terms of the sale thereof by resolution.

NOW, THEREFORE, BE IT RESOLVED BY THE GOVERNOR AND CABINET OF THE STATE OF FLORIDA AS THE GOVERNING BOARD OF THE DIVISION OF BOND FINANCE OF THE STATE BOARD OF ADMINISTRATION OF FLORIDA:

ARTICLE I AUTHORITY; DEFINITIONS; RESOLUTION TO CONSTITUTE CONTRACT

SECTION 1.01. AUTHORITY FOR THIS FIFTY-EIGHTH SUPPLEMENTAL RESOLUTION. This supplemental resolution (the "Fifty-eighth Supplemental Resolution") is adopted pursuant to the provisions of the Act and pursuant to the Authorizing Resolution. This Fifty-eighth Supplemental Resolution is supplemental to the Authorizing Resolution and constitutes a resolution authorizing bonds pursuant to the Act.

SECTION 1.02. DEFINITIONS. Capitalized words and terms used herein without definitions shall have the meanings assigned thereto in the Authorizing Resolution, unless the context

clearly requires otherwise. All terms defined in the Authorizing Resolution, in addition to the definitions contained herein and except to the extent inconsistent with or amended by definitions contained herein, shall apply fully to the Outstanding Bonds and the Refunding Bonds (as defined herein).

"Director" means the Director of the Division and shall include any Assistant Secretary delegated authority by the Director.

"Governing Board" means the Governor and Cabinet of the State, as the governing board of the Division.

"Refunded Bonds" means all or a portion of the Outstanding State of Florida, Department of Transportation Turnpike Revenue Refunding Bonds, Series 2013A, and all or a portion of the Outstanding State of Florida, Department of Transportation Turnpike Revenue Bonds, Series 2013C, to be refunded by the Refunding Bonds.

"Refunding Bonds" means the State of Florida, Department of Transportation Turnpike Revenue Refunding Bonds, Series (to be determined), authorized by this Fifty-eighth Supplemental Resolution.

Where the context so requires, words importing singular number shall include the plural number in each case and vice versa, words importing persons shall include firms and corporations, and the masculine includes the feminine and vice versa.

SECTION 1.03. RESOLUTION TO CONSTITUTE CONTRACT. In consideration of the purchase and acceptance of any and all of the Refunding Bonds by those who shall own the same from time to time, the Authorizing Resolution, as supplemented by this Fifty-eighth Supplemental Resolution, shall be deemed to be and shall constitute a contract between the Department and the Registered Owners from time to time of the Refunding Bonds; and the security interest granted and the pledge made in the Authorizing Resolution, as supplemented by this Fifty-eighth Supplemental Resolution, and the covenants and agreements therein and herein set forth to be performed on behalf of the Department shall be for the equal benefit, protection and security of the Registered Owners of any and all of the Refunding Bonds, all of which, regardless of the time or times of their authentication and delivery or maturity, shall be of equal rank without preference, priority or distinction of any of the Refunding Bonds over any other thereof except as expressly provided in or permitted by the Authorizing Resolution, as supplemented by this Fifty-eighth Supplemental Resolution.

ARTICLE II

AUTHORIZATION OF ISSUANCE AND SALE OF REFUNDING BONDS; FORM OF THE REFUNDING BONDS; AUTHORIZATION TO EXECUTE AN ESCROW DEPOSIT AGREEMENT

SECTION 2.01. AUTHORIZATION OF ISSUANCE AND COMPETITIVE SALE OF THE REFUNDING BONDS. (A) The Refunding Bonds are hereby authorized to be issued and sold at public sale, from time to time, in one or more Series, in an aggregate principal amount not exceeding \$214,000,000, on such dates and at such times to be determined by the Director, for the purpose of refunding the Refunded Bonds. All Refunding Bonds shall be designated "State of Florida, Department of Transportation Turnpike Revenue Refunding Bonds, Series (to be determined)," or such other designation as may be determined by the Director. The Refunding Bonds shall be sold and issued to

refund the Refunded Bonds. The maturities or portions of maturities of the Refunded Bonds to be refunded shall be as determined by the Director to be in the best financial interest of the State. The Refunding Bonds may be sold as tax-exempt or Taxable Bonds and in one or more Series. If sold in more than one Series, the authorizations contained in this Fifty-eighth Supplemental Resolution shall apply to each Series of such Refunding Bonds. The Refunding Bonds are authorized in addition to the amounts authorized in the Authorizing Resolution. The Refunding Bonds shall be dated, shall bear interest from such date, and shall be payable as to principal and interest in each year, and in such amounts as indicated or provided for in the notice of bond sale for the Refunding Bonds (the "Notice of Bond Sale"). The Refunding Bonds shall be issued in fully registered form in denominations of \$1,000 or integral multiples thereof. The Refunding Bonds shall mature as determined by the Director in the Notice of Bond Sale and the final maturity date of the Refunding Bonds shall not be later than 35 years from their date of issue. The Refunding Bonds will bear interest at the interest rate specified by the successful bidder, calculated based on a 360-day year consisting of twelve 30-day months. The interest rates of the Refunding Bonds shall not exceed the maximum lawful rate on the date of sale of the Refunding Bonds and shall be determined in accordance with the Notice of Bond Sale. Interest on the Refunding Bonds will be paid on each Interest Payment Date by check or draft mailed (or made by wire transfer, at the election of a Registered Owner, in the manner and under the terms provided for in the Registrar, Paying Agent and Transfer Agreement between the Board and the Bond Registrar/Paying Agent, provided that such Registered Owner advances to the Bond Registrar/Paying Agent the amount, if any, necessary to pay the wire charges or authorizes the Bond Registrar/Paying Agent to deduct the amount of such payment) to the Registered Owner thereof as of 5:00 p.m. Eastern Time on the Record Date at the address shown on the registration books maintained by the Bond Registrar/Paying Agent for the Refunding Bonds. Principal of the Refunding Bonds will be payable to the Registered Owners thereof upon their presentation and surrender of the Refunding Bonds when due at the designated corporate trust office of the Bond Registrar/Paying Agent.

- (B) The Director is hereby authorized to determine the most advantageous date and time of a public sale and to provide notice pursuant to applicable law of such sale, at a time and in such manner as determined by the Director to be appropriate to provide adequate notice to potential bidders. Upon election by the successful bidder as provided in the Notice of Bond Sale, a portion of the Refunding Bonds identified in such election shall be designated as Term Bonds. Bids for the purchase of the Refunding Bonds will be received at the offices of the Division, or at another location designated in the Notice of Bond Sale, until the time and date of sale determined by the Director as stated or provided for in the Notice of Bond Sale.
- (C) The Director is hereby authorized to distribute a Notice of Bond Sale and a bid form for the sale of the Refunding Bonds. The Notice of Bond Sale, including the bid form, shall be in such form as shall be determined by the Director and shall contain such information as required by applicable law, as is consistent with the terms of the Authorizing Resolution, as supplemented by this Fifty-Eighth Supplemental Resolution, and as the Director determines to be in the best financial interest of the State. Any prior distribution of a Notice of Bond Sale and form of proposal is hereby ratified.
- (D) The Director is hereby authorized to prepare and distribute a preliminary official statement and a final official statement in connection with the competitive offering of the Refunding Bonds. The Director is further authorized and directed to amend, supplement, or complete the information contained in the preliminary official statement or the final official statement, as may be needed, and to furnish such certification as to the completeness and finality of the preliminary official statement as is necessary to permit the successful bidder to fulfill its obligations under any applicable

securities laws. The Chairman, the Secretary, or an Assistant Secretary of the Governing Board is hereby authorized to execute the final official statement or a certificate with respect thereto, in connection with the competitive offering of the Refunding Bonds, and the execution thereof shall be conclusive evidence that the Governing Board has approved the form and content of the final official statement. Any prior printing and distribution of a preliminary official statement is hereby ratified.

- (E) The Director is hereby authorized to cause as many copies as he determines to be necessary of the preliminary official statement and final official statement relating to the competitive offering of the Refunding Bonds to be prepared and distributed; to contract with national rating services; to retain bond counsel and any other professionals, consultants or advisors in connection with the issuance of the Refunding Bonds and the refunding of the Refunded Bonds; to make a determination that the preliminary official statement is "deemed final" for purposes of Rule 15c2-12(b)(1) of the Securities and Exchange Commission; and to take such other actions as may be deemed appropriate for the dissemination of information relating to the sale of the Refunding Bonds.
- (F) The Director or an Assistant Secretary of the Governing Board is hereby authorized to award the sale of the Refunding Bonds in an aggregate principal amount not exceeding \$214,000,000 and to pay the costs, fees, and expenses associated therewith, provided the true interest cost rate on the Refunding Bonds does not exceed the maximum statutory rate. Such award by the Director or an Assistant Secretary of the Governing Board shall be based on his or her determination of the best bid submitted in accordance with the terms of the Notice of Bond Sale and such award shall be final. The sale shall be reported to the Governing Board after award of the Refunding Bonds.
- (G) In the event that conditions preclude or circumstances render unnecessary or undesirable the sale of the maximum principal amount of the Refunding Bonds authorized to be sold by this Fiftyeighth Supplemental Resolution, then the Director or an Assistant Secretary of the Governing Board is hereby authorized to offer for sale a lesser principal amount than that set forth herein.
- (H) The Refunding Bonds shall be subject to redemption as provided in the Notice of Bond Sale. The Notice of Bond Sale shall contain such redemption provisions as shall be determined by the Director to be in the best financial interest of the State.
- (I) The Director or an Assistant Secretary of the Governing Board is authorized to provide in the Notice of Bond Sale that the purchase price for the Refunding Bonds may include a discount to par not to exceed the statutorily permissible amount.
- (J) The Chairman, the Secretary or an Assistant Secretary of the Governing Board, or their duly Authorized Officers are hereby authorized on behalf of the Division to execute the Refunding Bonds (including any temporary bonds) as provided in the Authorizing Resolution and any such Authorized Officer is hereby authorized, upon the execution of the Refunding Bonds in the form and manner set forth in the Authorizing Resolution, to deliver the Refunding Bonds in the amounts authorized to be issued hereunder to the Bond Registrar/Paying Agent for authentication and, upon receipt of payment of the purchase price (together with accrued interest), for delivery to or upon the order of the original purchaser of the Refunding Bonds, and to distribute the proceeds of the Refunding Bonds as provided herein and in the Authorizing Resolution.
- (K) The Chairman, the Secretary, or any Assistant Secretary of the Governing Board, and the Director, and such other officers and employees of the Division as may be designated as Authorized

Officers of the Division in connection with the issuance and delivery of the Refunding Bonds, are authorized and empowered, collectively or individually, to take all actions and steps, to execute all instruments, documents, and contracts, and to take all other action on behalf of the Division, in each case as they may deem necessary or desirable, in connection with the sale, issuance, execution and delivery of the Refunding Bonds and the refunding of the Refunded Bonds. Notwithstanding anything contained in the Authorizing Resolution to the contrary, to the extent that all or any portion of the Refunding Bonds are sold as tax-exempt bonds, it is the intent of the Governing Board that interest on such Refunding Bonds be and remain excluded from gross income for federal income tax purposes and therefore to comply with all requirements of federal tax law applicable to such Refunding Bonds, or any Series thereof, whether such requirements are now in effect, pending, or subsequently enacted. The Division is hereby authorized and directed to take all actions necessary with respect to the Refunding Bonds to comply with such requirements of federal tax law. Upon the execution of an "arbitrage and tax certificate," "federal tax certificate" or other certificate relating to compliance by the Department or the Division with the federal tax law requirements applicable to tax-exempt bonds, the representations, terms and covenants in each such certificate shall be deemed to be incorporated in this Fifty-eighth Supplemental Resolution for the benefit of the Registered Owners of the Refunding Bonds to the extent that the Refunding Bonds are issued as tax-exempt bonds.

- (L) The Director is authorized to cause the manual or facsimile signature of the Governor, as Chairman of the Governing Board, and the corporate seal of the Division to be imprinted on the Refunding Bonds, which shall be attested and countersigned with the manual or facsimile signature of the Director, as Assistant Secretary of the Governing Board.
- (M) U.S. Bank Trust Company, National Association, or its successor as Registrar/Paying Agent, is hereby designated as the Registrar/Paying Agent for the Refunding Bonds on the terms and conditions set forth in the Registrar, Paying Agent and Transfer Agreement between the Board and U.S. Bank Trust, National Association, or its successor.

SECTION 2.02. FORM OF THE REFUNDING BONDS. (A) Notwithstanding anything to the contrary in the Authorizing Resolution, this Fifty-eighth Supplemental Resolution, or any other resolution relating to the Refunding Bonds (for the purposes of this section, collectively, the "Resolution"), the Refunding Bonds may be issued in book-entry only form utilizing the services of a Securities Depository (as used herein, "Securities Depository" means the Depository Trust Company, New York, New York, or its nominees, successors, and assigns).

So long as a book-entry only system of evidence of transfer of ownership of all the Refunding Bonds is maintained in accordance herewith, any provision of the Resolution relating to the delivery of physical bond certificates shall be inapplicable, and the Resolution shall be deemed to give full effect to such book-entry system.

- (B) If the Refunding Bonds are issued in book-entry only form:
- (i) The Refunding Bonds shall be issued in the name of the Securities Depository as the Registered Owner of the Refunding Bonds and held in the custody of the Securities Depository or its designee.
- (ii) Transfers of beneficial ownership of the Refunding Bonds will be effected on the records of the Securities Depository and its Participants pursuant to rules and procedures

established by the Securities Depository ("Participants" include both U.S. and non-U.S. securities brokers and dealers, banks, trust companies, clearing corporations, and certain other organizations, as well other organizations that clear through or maintain a custodial relationship with such organizations, either directly or indirectly).

- (iii) Each Participant shall be credited in the records of the Securities Depository with the amount of such Participant's interest in the Refunding Bonds. Beneficial ownership interests in the Refunding Bonds may be purchased by or through Participants. The holders of these beneficial ownership interests are hereinafter referred to as the "Beneficial Owners." The Beneficial Owners shall not receive Refunding Bonds representing their beneficial ownership interests. The ownership interests of each Beneficial Owner shall be recorded through the records of the Participant from which such Beneficial Owner purchased its Refunding Bonds. Transfers of ownership interests in the Refunding Bonds shall be accomplished by book entries made by the Securities Depository and, in turn, by Participants acting on behalf of Beneficial Owners.
- (iv) Unless otherwise provided herein, the Department, the Division, the Board, and the Bond Registrar/Paying Agent (collectively, as used in this section, the "State and its agents") shall treat the Securities Depository as the sole and exclusive owner of the Refunding Bonds registered in its name for the purposes of:
 - (1) the payment of the principal of, premium, if any, and interest on the Refunding Bonds or portion thereof to be redeemed or purchased. Payments made to the Securities Depository of principal, premium, and interest shall be valid and effective to fully satisfy and discharge the Department's obligations to the extent of the sums so paid;
 - (2) the giving of any notice permitted or required to be given to Registered Owners under the Resolution; and
 - (3) the giving of any direction or consent or the making of any request by the Registered Owners hereunder. The State and its agents may rely conclusively upon:
 - (a) a certificate of the Securities Depository as to the identity of the Participants with respect to the Refunding Bonds; and
 - (b) a certificate of any such Participant as to the identity of, and the respective principal amount of Refunding Bonds beneficially owned by, the Beneficial Owners.
- (v) The State and its agents shall have no responsibility or obligations to the Securities Depository, any Participant, any Beneficial Owner, or any other person which is not shown on the Bond Register, with respect to:
 - (1) the accuracy of any records maintained by the Securities Depository or any Participant;

- (2) the payment by the Securities Depository or by any Participant of any amount due to any Beneficial Owner in respect of the principal amount or redemption or purchase price of, or interest on, any Refunding Bond;
 - (3) the delivery of any notice by the Securities Depository or any Participant;
- (4) the selection of the Participants or the Beneficial Owners to receive payment in the event of any partial redemption of the Refunding Bonds; or
- (5) any consent given or any other action taken by the Securities Depository or any Participant.
- (vi) The requirements in the Resolution of holding, delivering, or transferring Refunding Bonds shall be deemed modified to require the appropriate person to meet the requirements of the Securities Depository as to registering or transferring the book-entry Refunding Bonds to produce the same effect. Any provision hereof permitting or requiring delivery of the Refunding Bonds shall, while the Refunding Bonds are in book-entry only form, be satisfied by the notation thereof on the books of the Securities Depository in accordance with applicable State law.
- (C) The Division may discontinue the book-entry system with the then-current securities depository, subject to the terms of its agreement with such securities depository. In this event, the Division shall either identify another qualified securities depository or prepare and deliver replacement Refunding Bonds in the form of fully registered bonds to each Beneficial Owner.

SECTION 2.03. AUTHORIZATION TO EXECUTE AND DELIVER AN ESCROW DEPOSIT AGREEMENT; DESIGNATION OF ESCROW AGENTS. The Chairman, the Secretary or an Assistant Secretary of the Governing Board, and such other officers and employees of the Division as may be designated by the Governing Board as Authorized Officers of the Division are hereby each authorized to execute and deliver an Escrow Deposit Agreement on behalf of the Division in such form as may be determined by the Director for the purpose of providing for the deposit of a portion of the proceeds of the Refunding Bonds and such other funds as determined to be necessary into a trust fund hereby created, to be known as the "State of Florida, Department of Transportation Turnpike Revenue Refunding Bonds, Series (to be determined) Escrow Deposit Trust Fund" (the "Escrow Deposit Trust Fund"), for the refunding of the Refunded Bonds. The Escrow Deposit Trust Fund shall be held and administered by an escrow agent acceptable to the Director as evidenced by the Director's execution of the Escrow Deposit Agreement.

ARTICLE III APPLICATION OF BOND PROCEEDS

SECTION 3.01. APPLICATION OF REFUNDING BONDS PROCEEDS. (A) The proceeds of the Refunding Bonds shall be applied in accordance with this section and Article III of the Authorizing Resolution, and in the manner and to the extent required by law.

(B) Upon receipt of the proceeds of the sale of the Refunding Bonds, and after reserving an amount sufficient to pay the Costs of Issuance attributable to such Refunding Bonds, the Division shall transfer and apply such proceeds as follows:

- (i) An amount equal to the accrued interest on the Refunding Bonds, if any, shall be deposited into the Interest Account and shall be used only for the purpose of paying the interest which shall thereafter become due on the Refunding Bonds.
- (ii) The amount necessary to fund the Debt Service Reserve Requirement, if any, for the Refunding Bonds shall be deposited into the Debt Service Reserve Subaccount designated by the Director pursuant to Section 3.02 of this Fifty-eighth Supplemental Resolution.
- (C) All remaining proceeds shall be transferred to the Board for deposit into the Escrow Deposit Trust Fund. Such amount, together with the income on the investment thereof, and other legally available funds, if required, shall be sufficient to pay when due the entire principal of the Refunded Bonds, together with interest accrued and to accrue thereon to their respective maturity dates or, if called for redemption prior to maturity, such prior redemption dates and redemption premiums, if any, and the expenses and fees listed in the Escrow Deposit Agreement as provided in Section 2.03 of this Fifty-eighth Supplemental Resolution. Moneys on deposit in the Escrow Deposit Trust Fund shall be used to purchase Federal Obligations (as defined in the Escrow Deposit Agreement) in accordance with the schedules given in the Escrow Deposit Agreement. The maturing Federal Obligations, the earnings thereon, if required, and the cash on deposit in the Escrow Deposit Trust Fund shall be sufficient to accomplish the refunding described above. In the alternative, in the discretion of the Director, moneys on deposit in the Escrow Deposit Trust Fund shall be invested in the State Treasury, or in such other legally authorized investments, or held uninvested, until such time as such funds, together with other legally available funds, if necessary, are needed to effect the redemption of the Refunded Bonds.
- (D) The proceeds derived from the sale of the Refunding Bonds shall be applied and disbursed pursuant to the provisions of the Act, the Authorizing Resolution, and this Fifty-eighth Supplemental Resolution. The Registered Owners of the Refunding Bonds shall not have any responsibility whatsoever for the application or use of any of the proceeds derived from the sale of the Refunding Bonds, and the rights and remedies of the Registered Owners of the Refunding Bonds and their right to payment, pursuant to the Authorizing Resolution as supplemented by this Fifty-eighth Supplemental Resolution, shall not be affected or impaired by the application or use of such proceeds. Upon the issuance of the Refunding Bonds, all the covenants and agreements between the Board and the Registered Owners of the Refunding Bonds contained in the Authorizing Resolution and this Fifty-eighth Supplemental Resolution shall be valid and binding covenants and agreements between the Division and the Registered Owners of the Refunding Bonds without regard to the application of the proceeds of the Refunding Bonds.

SECTION 3.02. DEBT SERVICE RESERVE REQUIREMENT. The Debt Service Reserve Requirement, if any, for the Refunding Bonds shall be an amount determined by the Director, which shall not exceed Debt Service Reserve Requirement, and which may be zero. The Refunding Bonds may be secured, together with the Outstanding Bonds, and any Additional Bonds designated to be secured thereby, by the subaccount in the Debt Service Reserve Account securing the Outstanding Series 2012A through Series 2021B Bonds, or in such other Debt Service Reserve Subaccount as may be established, as needed, by the Director. Any deposit to the Debt Service Reserve Account or subaccount therein made with respect to the Refunding Bonds shall be funded with proceeds of the Refunding Bonds or a Reserve Account Credit Facility (as provided for in the Authorizing Resolution) or some combination thereof, as determined by the Director.

ARTICLE IV SECURITY FOR THE REFUNDING BONDS

SECTION 4.01. REFUNDING BONDS ON A PARITY WITH THE OUTSTANDING BONDS. The Refunding Bonds shall be issued subject to the provisions of Article VI of the

BONDS. The Refunding Bonds shall be issued subject to the provisions of Article VI of the Authorizing Resolution governing the issuance of Additional Bonds thereunder. The Refunding Bonds authorized by this Fifty-eighth Supplemental Resolution shall be payable on a parity and rank equally as to lien on and source and security for payment from the Net Revenues of the Turnpike System and in all other respects with the Outstanding Bonds.

SECTION 4.02. REFUNDING BONDS SECURED BY THE AUTHORIZING RESOLUTION. The Refunding Bonds authorized by this Fifty-eighth Supplemental Resolution shall be deemed to have been issued pursuant to the Authorizing Resolution as fully and to the same extent as the Outstanding Bonds and all of the covenants and agreements contained in the Authorizing Resolution shall be deemed to have been made for the benefit of the Holders of the Refunding Bonds as fully and to the same extent as the Holders of the Outstanding Bonds.

All of the covenants, agreements, and provisions of the Authorizing Resolution, except to the extent inconsistent herewith, shall be deemed to be part of this Fifty-eighth Supplemental Resolution to the same extent as if incorporated verbatim in this Fifty-eighth Supplemental Resolution, and shall be fully enforceable in the manner provided in the Authorizing Resolution by any of the Registered Owners of the Refunding Bonds.

ARTICLE V MISCELLANEOUS

- **SECTION 5.01 RESOLUTION NOT ASSIGNABLE.** This Fifty-eighth Supplemental Resolution shall not be assignable by the Division or the Board, except for the benefit of the Registered Owners of the Refunding Bonds.
- **SECTION 5.02. APPROVAL OF THE BOARD.** The authorization of the sale of the Refunding Bonds pursuant to this Fifty-eighth Supplemental Resolution is subject to the prior approval as to fiscal sufficiency by the Board, pursuant to Section 215.73, Florida Statutes.
- **SECTION 5.03. FISCAL AGENT.** Upon the sale and delivery of the Refunding Bonds by the Division on behalf of the Department, the Board shall act as the fiscal agent for the Department with respect to the Refunding Bonds.
- **SECTION 5.04. CONTINUING DISCLOSURE.** (A) In order to comply with the requirements of Rule 15c2-12(b)(1) of the Securities and Exchange Commission (the "Rule"), the Department hereby agrees to provide or cause to be provided such information as may be required, from time to time, under the Rule.
- (B) The Secretary or other Authorized Officer of the Department, in conjunction with the appropriate Authorized Officer of the Division, is authorized and directed to execute and deliver any documents or agreements which are necessary to comply with the requirements of the Rule.

SECTION 5.05. INCIDENTAL ACTION. The members and officers of the Governing Board and the staff of the Division are hereby authorized and directed to execute and deliver such other documents, and to take such other actions as may be necessary or appropriate in order to accomplish the sale, issuance and securing of the Refunding Bonds pursuant to the terms of the Authorizing Resolution and this Fifty-eighth Supplemental Resolution, and the performance of the obligations of the Division under the Authorizing Resolution and this Fifty-eighth Supplemental Resolution.

SECTION 5.06. SEVERABILITY OF INVALID PROVISIONS. If any one or more of the covenants, agreements or provisions of this Fifty-eighth Supplemental Resolution shall be held contrary to any express provision of law or contrary to the policy of express law, though not expressly prohibited, or against public policy, or shall for any reason whatsoever be held invalid, then such covenants, agreements or provisions shall be null and void and shall be deemed separable from the remaining covenants, agreements and provisions of this Fifty-eighth Supplemental Resolution and shall in no way affect the validity of any of the other covenants, agreements or provisions hereof or of the Refunding Bonds issued hereunder.

SECTION 5.07. CONFIRMATION OF AUTHORIZING RESOLUTION. As amended and supplemented by and through the date of this Fifty-eighth Supplemental Resolution, the Authorizing Resolution, is in all respects ratified and confirmed, and this Fifty-eighth Supplemental Resolution shall be read, taken, and construed as a part of the Authorizing Resolution.

SECTION 5.08. AMENDMENT OF INCONSISTENT RESOLUTIONS. All prior or concurrent resolutions or parts thereof inconsistent with this Fifty-eighth Supplemental Resolution are hereby superseded and amended by this Fifty-eighth Supplemental Resolution, but only to the extent of any such inconsistency.

ECTION 5.09. EFFECTIVE DATE. This Fifty-eighth Supplemental Resolution shall take effect on the date of its adoption by the Governing Board.

ADOPTED August 23, 2022.

APPENDIX H FORM OF APPROVING OPINION OF BOND COUNSEL

Upon delivery of the 2023A Bonds, Greenberg Traurig, P.A. is prepared to render its opinion as Bond Counsel with respect to the 2023A Bonds in substantially the following form.

April 11, 2023

State of Florida State Board of Administration Division of Bond Finance 1801 Hermitage Boulevard, Suite 200 Tallahassee, Florida 32308

\$174,685,000 STATE OF FLORIDA DEPARTMENT OF TRANSPORTATION TURNPIKE REVENUE REFUNDING BONDS SERIES 2023A

Ladies and Gentlemen:

We have served as Bond Counsel in connection with the issuance and sale by the Division of Bond Finance of the State Board of Administration of Florida (the "Division"), on behalf of the Florida Department of Transportation (the "Department"), of \$174,685,000 aggregate principal amount of State of Florida, Department of Transportation Turnpike Revenue Refunding Bonds, Series 2023A (the "2023A Bonds"), initially issued and delivered on this date pursuant to Article VII, Section 11(d) of the Florida Constitution and the laws of the State of Florida, including particularly, the State Bond Act, Sections 215.57-215.83, Florida Statutes, as amended, and the Florida Turnpike Enterprise Law, Sections 338.22-338.241, Florida Statutes, as amended (hereinafter collectively referred to as the "Act"), and pursuant to the Division's Turnpike Revenue Bond Resolution (the "Original Resolution"), adopted by the Governor and Cabinet of the State of Florida, sitting as the governing board of the Division (in such capacity, the "Governing Board"), on behalf of the Division and on behalf of the Department on October 25, 1988, as amended and restated on May 17, 2005, and certain resolutions amending and supplementing the Original Resolution adopted on December 4, 2018 and August 23, 2022 (collectively, the "Resolution").

The 2023A Bonds are dated and mature on the dates, in the principal amounts and bear interest at the rates determined pursuant to the Resolution and are issuable only as fully registered bonds without coupons in denominations of \$1,000 or any integral multiple thereof. Principal and redemption price of and interest on the 2023A Bonds will be paid by U.S. Bank Trust Company, National Association, as paying agent, or by any alternate or successor paying agent, to the registered owners or registered assigns thereof. The 2023A Bonds are subject to redemption by

State of Florida State Board of Administration Division of Bond Finance April 11, 2023 Page 2

the Division prior to maturity at the times, in the manner and upon the terms provided in the 2023A Bonds and determined pursuant to the Resolution.

Proceeds of the 2023A Bonds are being used to (i) refund a portion of the outstanding State of Florida, Department of Transportation Turnpike Revenue Refunding Bonds, Series 2013A and the outstanding State of Florida, Department of Transportation Turnpike Revenue Bonds, Series 2013C, and (ii) pay costs of issuance of the 2023A Bonds.

The 2023A Bonds shall be payable solely from and secured as to the payment of the principal and redemption price thereof, and interest thereon, in accordance with their terms and the provisions of the Resolution solely from the Net Revenues (as defined in the Resolution and as described below). The 2023A Bonds will be on a parity as to lien and security for payment from Net Revenues with Bonds (as defined in and outstanding under the Resolution), and with additional bonds, if any, issued under and secured by the Resolution that may be outstanding from time to time. The 2023A Bonds shall not constitute a general obligation of the State of Florida or any of its agencies or political subdivisions, nor shall the full faith and credit of the State of Florida or any of its agencies or political subdivisions be pledged to the payment of the principal or redemption price of the 2023A Bonds or the interest on the 2023A Bonds.

As defined in the Resolution, Net Revenues means Gross Revenues (all Tolls, revenues, rates, fees, charges, receipts, rents and other income derived from or in connection with the operation of the Florida Turnpike, including, unless otherwise indicated by the Resolution, income from investments of funds and accounts created by the Resolution deposited in the Revenue Fund and the proceeds of any use and occupancy insurance relating to the Florida Turnpike) remaining after any necessary contribution to fund the Cost of Maintenance (all costs and expenses which are usually and ordinarily the obligation of the Department in keeping the Turnpike System as defined in the Resolution open to public travel, excluding all costs included in the Cost of Operation, and excluding all costs for non-Toll roads, except feeder roads) and the Cost of Operation (all costs and expenses which arise by virtue of portions of the Turnpike System being operated as toll facilities and including the cost of collecting and accounting for Tolls, insurance, employee bond premiums, fees of consulting engineers, and all other expenses which would not be incurred if the entire Turnpike System were being operated as a non-Toll facility), after taking into account other sources of funds available to fund the Cost of Maintenance and the Cost of Operation. In this regard, it should be noted that the Department has covenanted to pay such costs from moneys in the State Transportation Trust Fund.

The Division is authorized under the Act and the Resolution to issue turnpike revenue bonds on behalf of the Department in addition to the 2023A Bonds, upon the terms and conditions set forth in the Resolution, and such bonds, when issued shall, with all other such bonds theretofore and thereafter issued, be entitled to the equal benefit, protection and security of the provisions, covenants and agreements of the Resolution.

State of Florida State Board of Administration Division of Bond Finance April 11, 2023 Page 3

In rendering the opinion in paragraph number 4 below, we have assumed continuing compliance with the requirements of the Internal Revenue Code of 1986, as amended (the "Code"), that must be met after the issuance of the 2023A Bonds in order that interest on the 2023A Bonds not be included in gross income for federal income tax purposes. The failure by the Division, the State Board of Administration or the Department to meet such requirements may cause interest on the 2023A Bonds to be included in gross income for federal income tax purposes retroactive to the date of issuance of the 2023A Bonds. The Division, the State Board of Administration and the Department have covenanted in the Resolution to comply with the requirements of the Code in order to maintain the exclusion from gross income for federal income tax purposes of interest on the 2023A Bonds.

In connection with the issuance of the 2023A Bonds, we have examined the Act, the Resolution, certified copies of certain proceedings of the Division, the State Board of Administration and the Department and such other documents, instruments, proceedings and opinions as we have deemed necessary to render this opinion. As to questions of fact material to our opinion, we have relied upon representations furnished to us by the Division and the Department, without undertaking to verify such representations by independent investigation.

Based upon the foregoing, we are of the opinion that:

- 1. Pursuant to the Act, the Department is empowered to request the issuance of the 2023A Bonds and the Division is empowered to issue the 2023A Bonds on behalf of the Department.
- 2. The Resolution has been duly adopted by the Governing Board, is valid and binding upon the Division and the Department and is in full force and effect and enforceable in accordance with its terms. The 2023A Bonds are entitled to the benefits and security of the Resolution for the payment thereof in accordance with the terms of the Resolution.
- 3. The 2023A Bonds have been duly authorized, executed and issued in accordance with the Act and the Resolution. The 2023A Bonds represent valid special obligations of the Division and of the Department, enforceable in accordance with their terms and the terms of the Resolution. The 2023A Bonds are payable solely from the sources and in the manner described in the Resolution.
- 4. Under existing statutes, regulations, rulings and court decisions, and, assuming continuing compliance by the Division, the State Board of Administration and the Department with their respective covenants in the Resolution, interest on the 2023A Bonds is excluded from gross income for federal income tax purposes, and interest on the 2023A Bonds is not an item of preference for purposes of the alternative minimum tax imposed on individuals. In the case of the alternative minimum tax imposed by Section 55(b)(2) of the Code on applicable corporations (as defined in Section 59(k) of the Code), interest on the 2023A Bonds is not excluded from the determination of adjusted financial statement income.

State of Florida State Board of Administration Division of Bond Finance April 11, 2023 Page 4

5. The 2023A Bonds and the income thereon are not subject to taxation under the laws of the State of Florida, except as to estate taxes imposed by Chapter 198, Florida Statutes, as amended, and taxes imposed by Chapter 220, Florida Statutes, as amended, on interest, income or profits on debt obligations owned by corporations as defined therein.

Except as set forth in paragraph number 4 above, we express no opinion regarding federal tax consequences resulting from the ownership, receipt or accrual of interest on, or disposition of the 2023A Bonds.

It should be noted that (i) we have not been engaged or undertaken to review the accuracy, completeness or sufficiency of the Official Statement or other offering material relating to the 2023A Bonds and we express no opinion relating thereto, and (ii) we have not been engaged or undertaken to review the compliance with any federal or state law with regard to the sale or distribution of the 2023A Bonds and we express no opinion relating thereto.

The opinions expressed in paragraphs number 2 and 3 hereof are qualified to the extent that the enforceability of the Resolution and the 2023A Bonds, respectively, may be limited by any applicable bankruptcy, insolvency, moratorium, reorganization or other similar laws affecting creditors' rights generally, or by the exercise of judicial discretion in accordance with general principles of equity.

In rendering the foregoing opinions, we have assumed the accuracy and truthfulness of all public records and of all certifications, documents and other proceedings examined by us that have been executed or certified by public officials acting within the scope of their official capacities and have not verified the accuracy or truthfulness thereof.

We have also assumed the genuineness of the signatures appearing upon such public records, certifications, documents and proceedings.

Our opinions expressed herein are predicated upon present laws, facts and circumstances, and we assume no affirmative obligation to update the opinions expressed herein if such laws, facts or circumstances change after the date hereof.

Respectfully submitted,

[To be signed "Greenberg Traurig, P.A."]

FORM OF CONTINUING DISCLOSURE AGREEMENT

This Continuing Disclosure Agreement (the "Disclosure Agreement") is executed and delivered by the State of Florida Department of Transportation (the "Department") and the Division of Bond Finance of the State Board of Administration of Florida (the "Division") in connection with the issuance of \$174,685,000 State of Florida, Department of Transportation Turnpike Revenue Refunding Bonds, Series 2023A (the "Bonds"). This Disclosure Agreement is being executed and delivered pursuant to the resolutions adopted by the Governor and Cabinet, as the Governing Board of the Division (the "Governing Board") on August 23, 2022, providing for the competitive sale and issuance of the Bonds. The Department and the Division covenant and agree as follows:

SECTION 1. PURPOSE OF THE DISCLOSURE AGREEMENT. This Disclosure Agreement is being executed and delivered by the Department and the Division for the benefit of the Registered Owners and Beneficial Owners of the Bonds and in order to assist the Participating Underwriters in complying with Rule 15c2-12 (the "Rule") of the Securities and Exchange Commission (the "SEC"). It shall inure solely to the benefit of the Department, the Division, the Registered Owners, the Beneficial Owners, and the Participating Underwriters.

SECTION 2. DEFINITIONS. In addition to the definitions set forth in the resolution of the Governing Board adopted on October 25, 1988, as amended and restated on May 17, 2005, as further amended by a resolution adopted on December 4, 2018 (the "Authorizing Resolution"), which apply to any capitalized term used in this Disclosure Agreement, the following capitalized terms shall have the following meanings:

"Beneficial Owner" shall mean any person which (a) has the power, directly or indirectly, to vote or consent with respect to, or to dispose of ownership of, any Bonds (including persons holding Bonds through nominees, depositories or other intermediaries), or (b) is treated as the owner of any Bonds for federal income tax purposes.

"Financial Obligation" shall mean a (a) debt obligation; (b) derivative instrument entered into in connection with, or pledged as security or a source of payment for, an existing or planned debt obligation; or (c) a guarantee of (a) or (b). The term financial obligation does not include municipal securities as to which a final official statement has been otherwise provided to the Municipal Securities Rulemaking Board (the "MSRB") under the Rule.

"Participating Underwriter" shall mean any of the original underwriters of the Bonds required to comply with the Rule in connection with offering of the Bonds.

SECTION 3. CONTINUING DISCLOSURE.

- (A) <u>Information To Be Provided</u>. The Department assumes all responsibilities for any continuing disclosure as described below. In order to comply with the Rule, the Department hereby agrees to provide or cause to be provided the information set forth below, or such information as may be required to be provided, from time to time, under the Rule.
 - (1) <u>Financial Information and Operating Data</u>. For fiscal years ending on June 30, 2023, and thereafter, annual financial information and operating data shall be provided within nine months after the end of the State's fiscal year. Such information shall include:
 - (a) Revenue, Expense and Debt Service Coverage;
 - (b) Planned Toll Changes;
 - (c) Comparative Passenger Car Tolls;
 - (d) Total Toll Revenues;
 - (e) Concession Revenue;
 - (f) Operating Expenses; and
 - (g) STTF Funds available for O&M.
 - (2) <u>Audited Financial Statements</u>. If not submitted as part of the annual financial information, a copy of the Turnpike System's audited financial statements, prepared in accordance with generally accepted accounting principles, will be provided when and if available.

- (3) <u>Material Events Notices</u>. Notice of the following events relating to the Bonds will be provided in a timely manner, not in excess of ten business days after the occurrence of the event:
 - (a) principal and interest payment delinquencies;
 - (b) non-payment related defaults, if material;
 - (c) unscheduled draws on debt-service reserves reflecting financial difficulties;
 - (d) unscheduled draws on credit enhancements reflecting financial difficulties;
 - (e) substitution of credit or liquidity providers, or their failure to perform;
 - (f) adverse tax opinions, the issuance by the Internal Revenue Service of proposed or final determinations of taxability, Notices of Proposed Issue (IRS Form 5701-TEB) or other material notices or determinations with respect to the tax status of the security, or other material events affecting the tax status of the security;
 - (g) modifications to rights of security holders, if material;
 - (h) bond calls, if material, and tender offers;
 - (i) defeasances;
 - (j) release, substitution or sale of property securing repayment of the securities, if material;
 - (k) rating changes;
 - (l) bankruptcy, insolvency, receivership or similar event of the obligated person;
 - (m) the consummation of merger, consolidation, or acquisition involving an obligated person or the sale of all or substantially all of the assets of the obligated person, other than in the ordinary course of business, the entry into a definitive agreement to undertake such an action or the termination of a definitive agreement relating to any such actions, other than pursuant to its terms, if material; and
 - (n) appointment of a successor or additional trustee or the change of name of a trustee, if material.
 - (o) incurrence of a Financial Obligation of the obligated person, if material, or agreement to covenants, events of default, remedies, priority rights, or other similar terms of a financial obligation of the obligated person, any of which affect security holders, if material; and
 - (p) default, event of acceleration, termination event, modification of terms, or other similar events under the terms of a Financial Obligation of the obligated person, any of which reflect financial difficulties.
- (4) Failure to Provide Annual Financial Information; Remedies.
 - (a) Notice of the failure of the Department to provide the information required by paragraphs (A) (1) or (A)(2) of this Section will be provided in a timely manner.
 - (b) The Department acknowledges that its undertaking pursuant to the Rule set forth in this Section is for the benefit of the Beneficial Owners and Registered Owners of the Bonds and shall be enforceable only by such Beneficial Owners and Registered Owners; provided that the right to enforce the provisions of such undertaking shall be conditioned upon the same enforcement restrictions as are applicable to the information undertakings in the Resolution and shall be limited to a right to obtain specific enforcement of the Department's obligations hereunder.

(B) Methods of Providing Information.

- (1) (a) Annual financial information and operating data described in paragraph 3(A)(1) and the audited financial statements described in paragraph 3(A)(2) shall be transmitted to the Municipal Securities Rulemaking Board (hereafter "MSRB") using the MSRB's Electronic Municipal Market Access System ("EMMA") or by such other method as may be subsequently determined by the MSRB.
 - (b) Material event notices described in paragraph 3(A)(3) and notices described in paragraph 3(A)(4) shall also be transmitted to the MSRB using EMMA or by such other method as may be subsequently determined by the MSRB.
- (2) (a) Information shall be provided to the MSRB in an electronic format as prescribed by the MSRB, either directly, or indirectly through an indenture trustee or a designated agent.
 - (b) All documents provided to the MSRB shall be accompanied by identifying information as prescribed by the MSRB.

- (C) If this Disclosure Agreement is amended to change the operating data or financial information to be disclosed, the annual financial information containing amended operating data or financial information will explain, in narrative form, the reasons for the amendment and the impact of the change in the type of operating data or financial information being provided.
- (D) The Department's obligations hereunder shall continue until such time as the Bonds are no longer Outstanding or until the Department shall otherwise no longer remain obligated on the Bonds.
- (E) This Disclosure Agreement may be amended or modified so long as:
 - (1) any such amendments are not violative of any rule or regulation of the SEC or MSRB, or other federal or state regulatory body;
 - (2) the amendment may only be made in connection with a change in circumstances that arises from a change in legal requirements, change in law, or change in the identity, nature, or status of the obligated person, or type of business conducted;
 - (3) this Disclosure Agreement, as amended, would have complied with the requirements of the Rule at the time of the primary offering, after taking into account any amendments or interpretations of the rule, as well as any change in circumstances; and
 - (4) the amendment does not materially impair the interests of Beneficial Owners or Registered Owners, as determined either by parties unaffiliated with the issuer or obligated person (such as bond counsel), or by approving vote of the Beneficial Owners and Registered Owners pursuant to the terms of the Resolution at the time of the amendment.

SECTION 4. ADDITIONAL INFORMATION. If, when submitting any information required by this Disclosure Agreement, the Department chooses to include additional information not specifically required by this Disclosure Agreement, the Department shall have no obligation under this Disclosure Agreement to update such information or include it in any such future submission.

Dated this day of, 2023.	
STATE OF FLORIDA DEPARTMENT OF TRANSPORTATION	DIVISION OF BOND FINANCE OF THE STATE BOARD OF ADMINISTRATION OF FLORIDA
ByAuthorized Officer	ByAssistant Secretary

PROVISIONS FOR BOOK-ENTRY ONLY SYSTEM OR REGISTERED BONDS

The Depository Trust Company and Book-Entry Only System

THE INFORMATION IN THIS SECTION CONCERNING THE DEPOSITORY TRUST COMPANY ("DTC") AND DTC'S BOOK-ENTRY SYSTEM HAS BEEN OBTAINED FROM SOURCES THAT THE DIVISION OF BOND FINANCE OF THE STATE BOARD OF ADMINISTRATION OF FLORIDA (THE "DIVISION") BELIEVES TO BE RELIABLE; HOWEVER, THE DIVISION TAKES NO RESPONSIBILITY FOR THE ACCURACY THEREOF.

The Depository Trust Company ("DTC"), New York, NY, will act as securities depository for the State of Florida, Department of Transportation Turnpike Revenue Refunding Bonds, Series 2023A (the "Bonds"). The Bonds will be issued as fully-registered bonds registered in the name of Cede & Co. (DTC's partnership nominee) or such other name as may be requested by an authorized representative of DTC. One fully-registered certificate will be issued for each maturity of the Bonds, each in the aggregate principal amount of such maturity, and will be deposited with DTC.

DTC, the world's largest depository, is a limited-purpose trust company organized under the New York Banking Law, a "banking organization" within the meaning of the New York Banking Law, a member of the Federal Reserve System, a "clearing corporation" within the meaning of the New York Uniform Commercial Code, and a "clearing agency" registered pursuant to the provisions of Section 17A of the Securities and Exchange Act of 1934. DTC holds and provides asset servicing for over 3.5 million issues of U.S. and non-U.S. equity issues, corporate and municipal debt issues, and money market instruments from over 100 countries that DTC participants ("Direct Participants") deposit with DTC. DTC also facilitates the post-trade settlement among Direct Participants of sales and other securities transactions in deposited securities, through electronic computerized book-entry transfers and pledges between Direct Participants' accounts. This eliminates the need for physical movement of securities certificates. Direct Participants include both U.S. and non-U.S. securities brokers and dealers, banks, trust companies, clearing corporations, and certain other organizations. DTC is a wholly-owned subsidiary of The Depository Trust & Clearing Corporation ("DTCC"). DTCC is the holding company for DTC, National Securities Clearing Corporation and Fixed Income Clearing Corporation, all of which are registered clearing agencies. Access to the DTC system is also available to others such as both U.S. and non-U.S. securities brokers and dealers, banks, trust companies, and clearing corporations that clear through or maintain a custodial relationship with a Direct Participant, either directly or indirectly ("Indirect Participants" and together with Direct Participants, the "Participants"). DTC has an S&P Global Ratings rating of AA+. The DTC Rules applicable to its Participants are on file with the Securities and Exchange Commission.

Purchases of the Series Bonds under the DTC system must be made by or through Direct Participants, which will receive a credit for the Bonds on DTC's records. The ownership interest of each actual purchaser of each Bond (a "Beneficial Owner") is in turn to be recorded on the Direct and Indirect Participants' records. Beneficial Owners will not receive written confirmation from DTC of their purchase. Beneficial Owners are, however, expected to receive written confirmations providing details of the transaction, as well as periodic statements of their holdings, from the Direct or Indirect Participant through which such Beneficial Owner entered into the transaction. Transfers of ownership interests in the Bonds are to be accomplished by entries made on the books of Direct and Indirect Participants acting on behalf of Beneficial Owners. Beneficial Owners will not receive certificates representing their ownership interests in the Bonds, except in the event that use of the book-entry system is discontinued.

To facilitate subsequent transfers, all Bonds deposited by Direct Participants with DTC are registered in the name of DTC's partnership nominee, Cede & Co., or such other name as may be requested by an authorized representative of DTC. The deposit of Bonds with DTC and their registration in the name of Cede & Co. or such other DTC nominee do not effect any change in Beneficial Ownership. DTC has no knowledge of the actual Beneficial Owners of the Bonds; DTC's records reflect only the identity of the Direct Participants to whose accounts such Bonds are credited, which may or may not be the Beneficial Owners. The Direct and Indirect Participants will remain responsible for keeping account of their holdings on behalf of their customers.

Conveyance of notices and other communications by DTC to Direct Participants, by Direct Participants to Indirect Participants, and by Direct Participants and Indirect Participants to Beneficial Owners will be governed by arrangements among them, subject to any statutory or regulatory requirements as may be in effect from time to time. Beneficial Owners of Bonds may wish to take certain steps to augment transmission to them of notices of significant events with respect to the Bonds, such as redemptions, tenders, defaults, and proposed amendments to the Bond documents. For example, Beneficial Owners of Bonds may wish to ascertain that the nominee holding the Bonds for their benefit has agreed to obtain and transmit notices to Beneficial Owners.

Redemption notices shall be sent to DTC. If less than all of the Bonds within a maturity are being redeemed, DTC's practice is to determine by lot the amount of the interest of each Direct Participant in such maturity to be redeemed.

Neither DTC nor Cede & Co., nor any other DTC nominee, will consent or vote with respect to the Bonds unless authorized by a Direct Participant in accordance with DTC's procedures. Under its usual procedures, DTC mails an Omnibus Proxy to the Division as soon as practicable after the record date. The Omnibus Proxy assigns Cede & Co.'s consenting or voting rights to those Direct Participants to whose accounts the Bonds are credited on the record date (identified in a listing attached to the Omnibus Proxy).

Redemption proceeds and principal and interest payments on the Bonds will be made to Cede & Co., or such other nominee as may be requested by an authorized representative of DTC. DTC's practice is to credit Direct Participants' accounts upon DTC's receipt of funds and corresponding detailed information from the Bond Registrar/Paying Agent, on the payable date in accordance with their respective holdings shown on DTC's records. Payments by Participants to Beneficial Owners will be governed by standing instructions and customary practices, as is the case with securities held for the accounts of customers in bearer form or registered in "street name," and will be the responsibility of such Participant and not of DTC, (nor its nominee), the Bond Registrar/Paying Agent, the Division, or the State of Florida Department of Transportation (the "Department"), subject to any statutory or regulatory requirements as may be in effect from time to time. Payment of redemption proceeds and principal and interest to Cede & Co. (or such other nominee as may be requested by an authorized representative of DTC) is the responsibility of the Bond Registrar/Paying Agent; disbursement of such payments to Direct Participants will be the responsibility of DTC, and disbursement of such payments to the Beneficial Owners will be the responsibility of Direct and Indirect Participants.

DTC may discontinue providing its services with respect to the Bonds at any time by giving reasonable notice to the Division or Bond Registrar/Paying Agent and discharging its responsibilities with respect thereto under applicable law. The Division may decide to discontinue use of the system of book-entry transfers for the Bonds through DTC, or a successor securities depository. Under such circumstances, in the event that a successor securities depository is not obtained, certificates for the Bonds will be printed and delivered as provided in the documents authorizing the issuance and sale of the Bonds.

For every transfer and exchange of beneficial interests in the Bonds, the Beneficial Owner may be charged a sum sufficient to cover any tax, fee or other government charge that may be imposed in relation thereto.

So long as Cede & Co., as nominee of DTC, is the registered owner of the Bonds, references herein to the Registered Owners or Holders of the Bonds shall mean Cede & Co. and not mean the Beneficial Owners of the Bonds unless the context requires otherwise.

The Division, the Department, and the Bond Registrar/Paying Agent will not have any responsibility or obligation with respect to:

- (i) the accuracy of the records of DTC, its nominee or any DTC Participant or any successor securities depository, participants thereof or nominee thereof with respect to any beneficial ownership interest in the Bonds;
- (ii) the delivery to any DTC Participant or participant of any successor securities depository or any other person, other than a registered owner, as shown in the Bond Register, of any notice with respect to any Bond, including, without limitation, any notice of redemption;
- (iii) the payment to any DTC Participant or participant of any successor securities depository or any other person, other than a registered owner, as shown in the Bond Register, of any amount with respect to the principal of, premium, if any, or interest on the Bonds, or the purchase price of, any Bond;
 - (iv) any consent given by DTC or any successor securities depository as registered owner; or
- (v) the selection by DTC or any DTC Participant or by any successor depository or its participants of the beneficial ownership interests in the Bonds for partial redemption.

So long as the Bonds are held in book-entry only form, the Division, the Department and the Bond Registrar/Paying Agent may treat DTC and any successor Securities Depository as, and deem DTC and any successor Securities Depository to be, the absolute owner of the Bonds for all purposes whatsoever, including, without limitation:

- (i) the payment of the principal of, premium, if any, and interest on the Bonds;
- (ii) giving notices of redemption and other matters with respect to the Bonds;
- (iii) registering transfers with respect to the Bonds; and
- (iv) the selection of the beneficial ownership interests in the Bonds for partial redemption.

Payment, Registration, Transfer and Exchange

The following provisions shall only be applicable if the book-entry-only system of registration is discontinued; for provisions which are applicable while the book-entry only system of registration is in effect, see "Book-Entry Only System" above.

The Division, the Department and the Bond Registrar/Paying Agent may treat the Registered Owner of any Bond as the absolute owner for all purposes, whether or not such Bond is overdue, and will not be bound by any notice to the contrary.

Principal of and premium, if any, on the Bonds will be payable upon presentation and surrender of the Bonds when due at the corporate trust office of U.S. Bank Trust National Association, New York, New York, as Bond Registrar/Paying Agent.

Each Bond will be transferable or exchangeable only upon the registration books by the Registered Owner or an attorney duly authorized in writing, upon surrender of such Series of Bond to the Bond Registrar/Paying Agent together with a written instrument of transfer (if so required) satisfactory in form to the Division of Bond Finance and the Bond Registrar/Paying Agent, duly executed by the Registered Owner or a duly authorized attorney. Upon surrender to the Bond Registrar/Paying Agent for transfer or exchange of any Bond, duly endorsed for transfer or accompanied by an assignment in accordance with the Resolution, the Bond Registrar/Paying Agent will deliver in the name of the transferee(s) a fully registered Bond of authorized denomination of the same maturity for the aggregate principal amount which the Registered Owner is entitled to receive.

Neither the Division nor the Bond Registrar/Paying Agent may charge the Registered Owner or transferee for any expenses incurred in making any exchange or transfer of the Bonds. However, the Division and the Bond Registrar/Paying Agent may require payment from the Registered Owner of a sum sufficient to cover any tax, fee, or other governmental charge that may be imposed in relation thereto. Such governmental charges and expenses must be paid before any such new Bond is delivered.

The Bond Registrar/Paying Agent will not be required to issue, transfer, or exchange any Bonds on the Record Date.