Toll Rates for Florida's Turnpike System and Florida Department of Transportation (FDOT) Toll Facilities

Central Florida

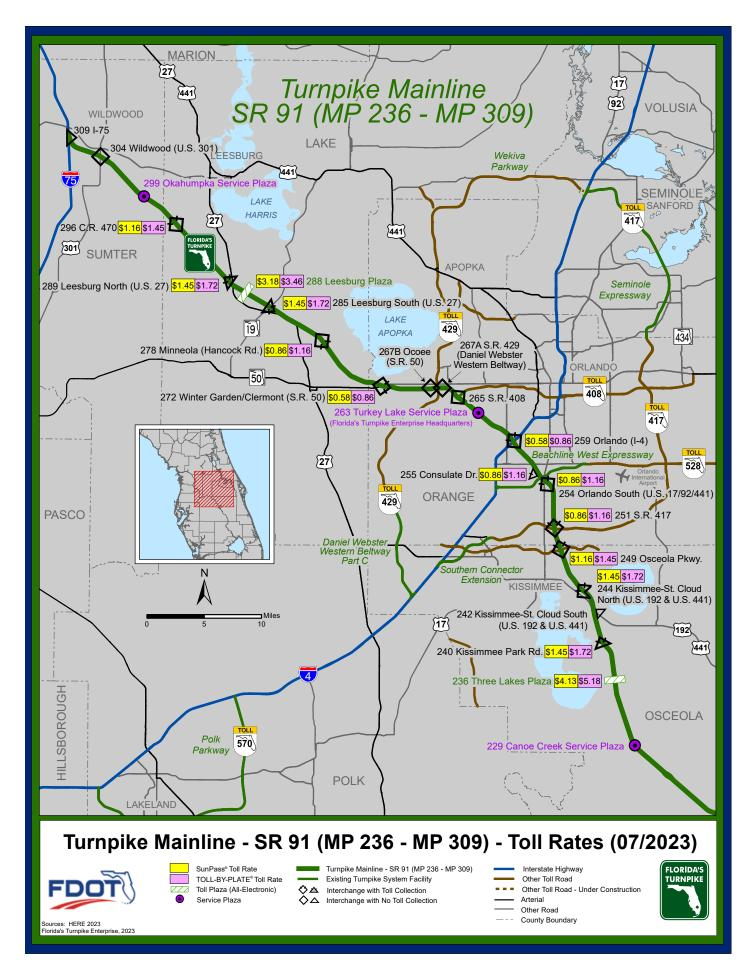




Turnpike Mainline - SR 91 (MP 236 - MP 309)

Osceola, Orange, Lake and Sumter Counties

TURNPIKE MAINLINE - SR 91 (MP 236 - MP 309)													
		Su	ınPass Ra	ate		TOLL-BY-PLATE Rate							
Mile Post - Description	2 Axle	3 Axle	4 Axle	5 Axle	Add'l Axles	2 Axle	3 Axle	4 Axle	5 Axle	Add'l Axles			
296 - CR 470	\$1.16	\$2.32	\$3.48	\$4.64	\$1.16	\$1.45	\$2.90	\$4.35	\$5.80	\$1.45			
289 - US 27 / Leesburg North	\$1.45	\$2.90	\$4.35	\$5.80	\$1.45	\$1.72	\$3.44	\$5.16	\$6.88	\$1.72			
288 - LEESBURG PLAZA	\$3.18	\$6.36	\$9.54	\$12.72	\$3.18	\$3.46	\$6.92	\$10.38	\$13.84	\$3.46			
285 - US 27 / Leesburg South	\$1.45	\$2.90	\$4.35	\$5.80	\$1.45	\$1.72	\$3.44	\$5.16	\$6.88	\$1.72			
278 – Minneola (Hancock Rd.)	\$0.86	\$1.72	\$2.58	\$3.44	\$0.86	\$1.16	\$2.32	\$3.48	\$4.64	\$1.16			
272 - Winter Garden/Clermont (SR 50)	\$0.58	\$1.16	\$1.74	\$2.32	\$0.58	\$0.86	\$1.72	\$2.58	\$3.44	\$0.86			
259 - Orlando (I-4)	\$0.58	\$1.16	\$1.74	\$2.32	\$0.58	\$0.86	\$1.72	\$2.58	\$3.44	\$0.86			
255 - Consulate Drive	\$0.86	\$1.72	\$2.58	\$3.44	\$0.86	\$1.16	\$2.32	\$3.48	\$4.64	\$1.16			
254 - Orlando South (US 17/92/441)	\$0.86	\$1.72	\$2.58	\$3.44	\$0.86	\$1.16	\$2.32	\$3.48	\$4.64	\$1.16			
251 - SR 417	\$0.86	\$1.72	\$2.58	\$3.44	\$0.86	\$1.16	\$2.32	\$3.48	\$4.64	\$1.16			
249 - Osceola Parkway (Dart Blvd.)	\$1.16	\$2.32	\$3.48	\$4.64	\$1.16	\$1.45	\$2.90	\$4.35	\$5.80	\$1.45			
244 - Kissimmee-St. Cloud North	\$1.45	\$2.90	\$4.35	\$5.80	\$1.45	\$1.72	\$3.44	\$5.16	\$6.88	\$1.72			
240 - Kissimmee Park Road	\$1.45	\$2.90	\$4.35	\$5.80	\$1.45	\$1.72	\$3.44	\$5.16	\$6.88	\$1.72			
236 - THREE LAKES PLAZA	\$4.13	\$6.21	\$8.28	\$10.35	\$2.07	\$5.18	\$7.77	\$10.36	\$12.95	\$2.59			



Beachline West Expressway (SR 528)

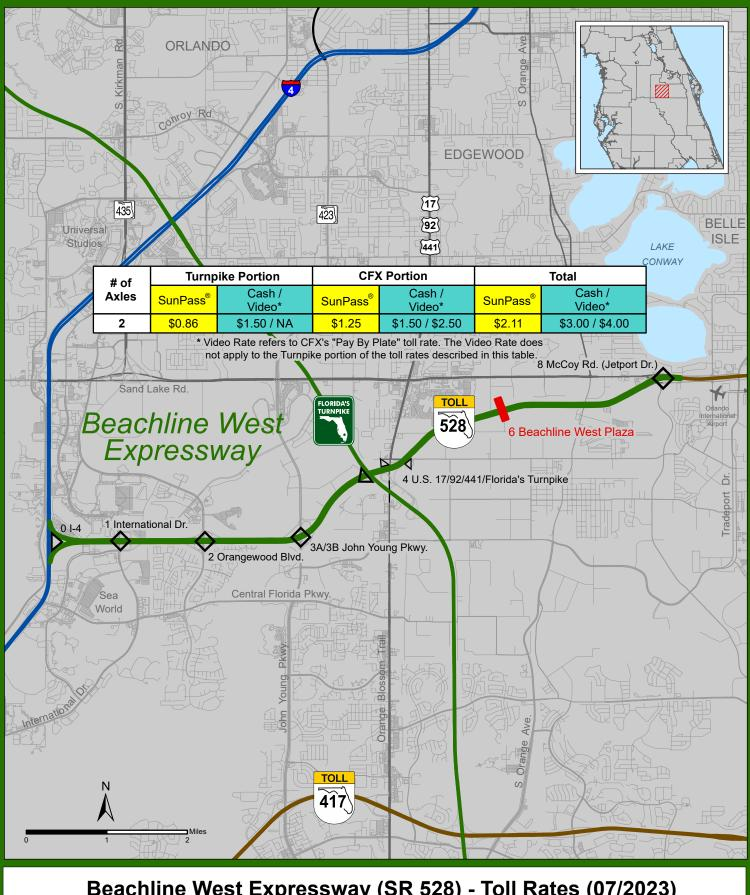
Orange County

TURNPIKE I	TURNPIKE MAINLINE: BEACHLINE WEST EXPRESSWAY (SR 528)													
		Su	nPass Ra	ate	Cash Rate / Video Rate²									
Mile Post - Description	2 Axle	3 Axle	4 Axle	5 Axle	Add'l Axles³	2 Axle	3 Axle	4 Axle	5 Axle	Add'l Axles ³				
Turnpike portion	\$0.86	\$1.72	\$2.58	\$3.44	\$0.86	\$1.50 / NA	\$3.00 / NA	\$4.50 / NA	\$6.00 / NA	\$1.50 / NA				
Central Florida Expressway portion ¹	\$1.25	\$1.89	\$2.18	\$2.82	\$0.00	\$1.50 / \$2.50	\$2.25 / \$3.78	\$2.50 / \$4.36	\$3.25 / \$5.64	\$0.00 / \$0.00				
6 -MAINLINE PLAZA TOTAL	\$2.11	\$3.61	\$4.76	\$6.26	\$0.86	\$3.00 / \$4.00	\$5.25 / \$6.78	\$7.00 / \$8.86	\$9.25 / \$11.64	\$1.50 / \$1.50				

¹ The Central Florida Expressway Authority (CFX) notified the Florida Department of Transportation (FDOT) of its intent to implement a toll rate adjustment on all CFX facilities, effective July 1, 2023. CFX toll rate adjustments are reflected in the CFX portion toll rates shown on this table.

² Video Rate refers to CFX's "Pay By Plate" toll rate approved by the CFX Board on October 10, 2019. The Video Rate does not apply to the Turnpike portion of the toll rates described in this table.

³ The CFX portion of the toll rate for five-axle vehicles also applies to vehicles having six or more axles.



Beachline West Expressway (SR 528) - Toll Rates (07/2023)







Other Toll Road Arterial Other Road

County Boundary

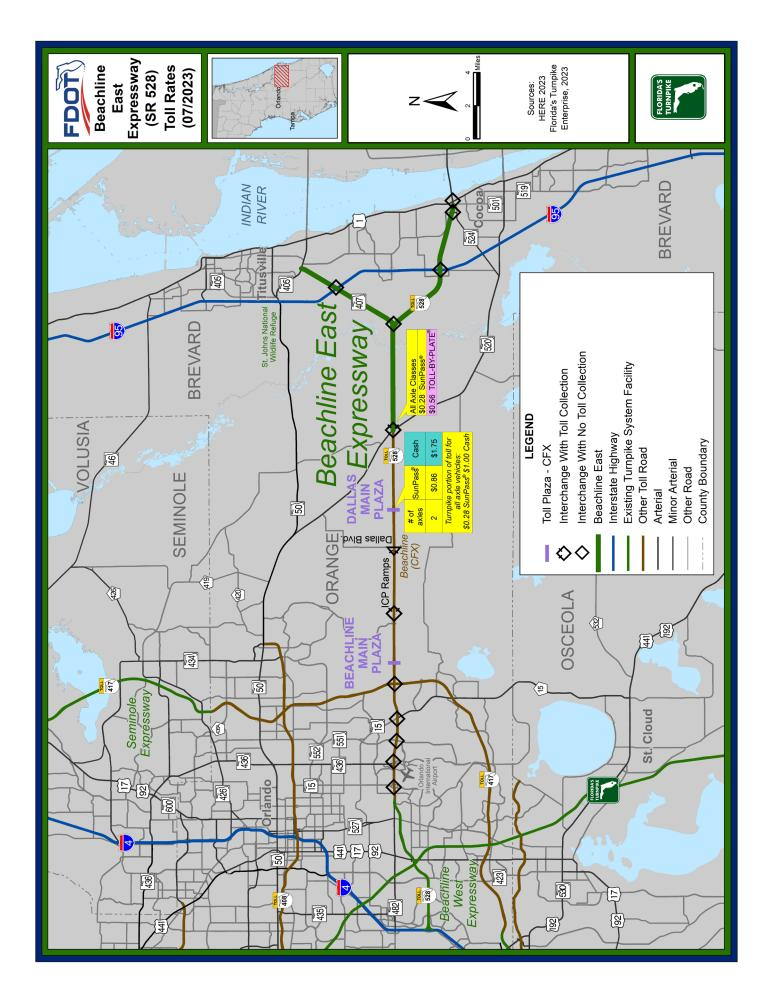


Beachline East Expressway (SR 528)

Brevard County

BEACHLINE EAST EXPRESSWAY (SR 528)											
		Su	nPass Ra	ite	Cash Rate						
Mile Post - Description	2 Axle	3 Axle	4 Axle	5 Axle	Add'l Axles	2 Axle	3 Axle	4 Axle	5 Axle	Add'l Axles	
26 -DALLAS PLAZA (FDOT Portion)	\$0.28	\$0.28	\$0.28	\$0.28		\$1.00	\$1.00	\$1.00	\$1.00		

BEACHLINE EAST EXPRESSWAY (SR 520 RAMPS)												
	SunPass Rate						TOLL-BY-PLATE Rate					
Mile Post - Description	2 Axle	3 Axle	4 Axle	5 Axle	Add'l Axles	2 Axle	3 Axle	4 Axle	5 Axle	Add'l Axles		
31 -SR 520	\$0.28	\$0.28	\$0.28	\$0.28		\$0.56	\$0.56	\$0.56	\$0.56			

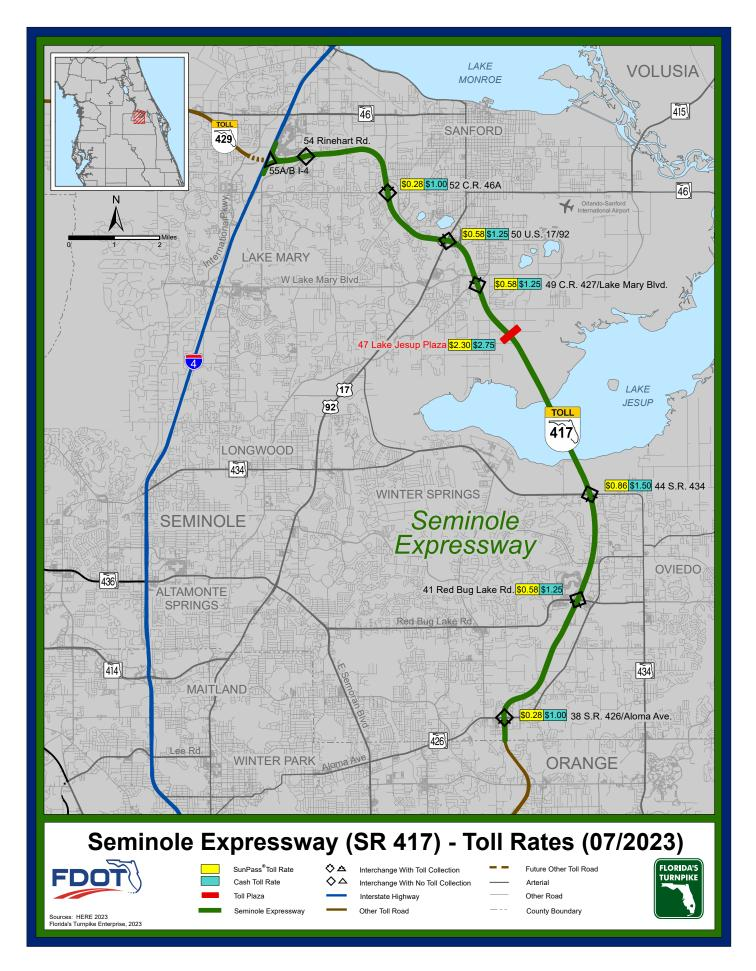


FDOT Toll Rates - Effective July 1, 2023

Seminole Expressway (SR 417)

Seminole County

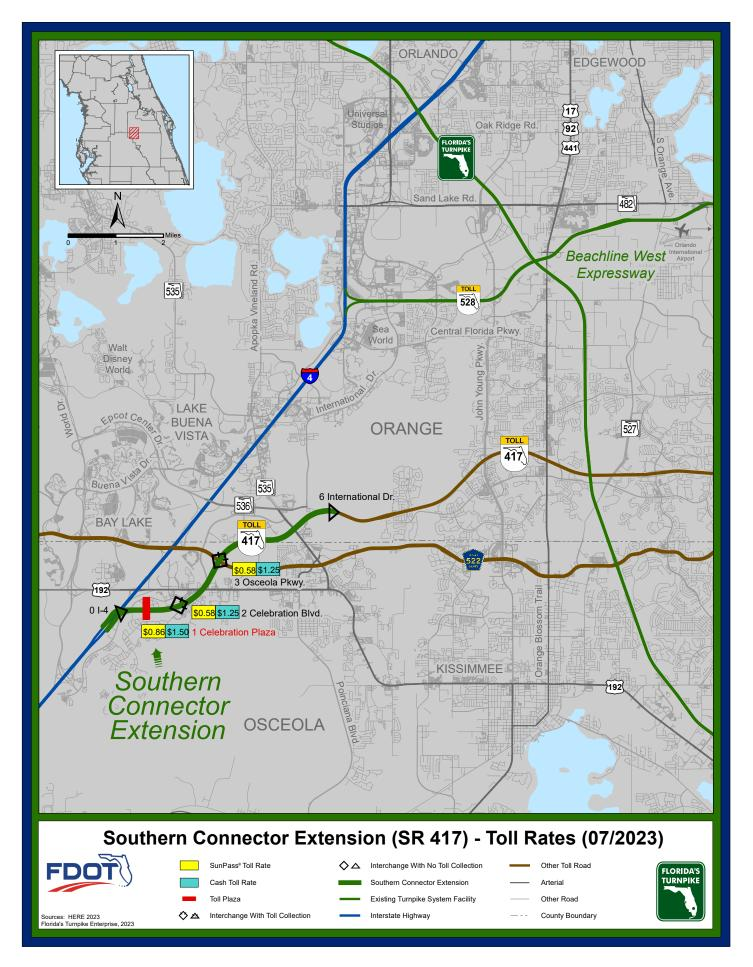
	SEM	IINOLE	EXPRI	ESSWA	Y (SR 4	17)				
		Su	nPass Ra	ite	Cash Rate					
Mile Post - Description	2 Axle	3 Axle	4 Axle	5 Axle	Add'l Axles	2 Axle	3 Axle	4 Axle	5 Axle	Add'l Axles
52 -CR 46A / Sanford	\$0.28	\$0.56	\$0.84	\$1.12	\$0.28	\$1.00	\$2.00	\$3.00	\$4.00	\$1.00
50 -US 17 / 92	\$0.58	\$1.16	\$1.74	\$2.32	\$0.58	\$1.25	\$2.50	\$3.75	\$5.00	\$1.25
49 -CR 427 / Lake Mary Boulevard	\$0.58	\$1.16	\$1.74	\$2.32	\$0.58	\$1.25	\$2.50	\$3.75	\$5.00	\$1.25
47 -LAKE JESUP PLAZA	\$2.30	\$4.60	\$6.90	\$9.20	\$2.30	\$2.75	\$5.50	\$8.25	\$11.00	\$2.75
44 -SR 434	\$0.86	\$1.72	\$2.58	\$3.44	\$0.86	\$1.50	\$3.00	\$4.50	\$6.00	\$1.50
41 -Red Bug Lake Road	\$0.58	\$1.16	\$1.74	\$2.32	\$0.58	\$1.25	\$2.50	\$3.75	\$5.00	\$1.25
38 -SR 426 / Aloma Avenue	\$0.28	\$0.56	\$0.84	\$1.12	\$0.28	\$1.00	\$2.00	\$3.00	\$4.00	\$1.00



Southern Connector Extension (SR 417)

Orange and Osceola Counties

SOUTHERN CONNECTOR EXTENSION (SR 417)												
		Su	ınPass Ra	ite	Cash Rate							
Mile Post - Description	2 Axle	3 Axle	4 Axle	5 Axle	Add'l Axles	2 Axle	3 Axle	4 Axle	5 Axle	Add'l Axles		
3 -Osceola Parkway	\$0.58	\$1.16	\$1.74	\$2.32	\$0.58	\$1.25	\$2.50	\$3.75	\$5.00	\$1.25		
2 -Celebration Boulevard / US 192	\$0.58	\$1.16	\$1.74	\$2.32	\$0.58	\$1.25	\$2.50	\$3.75	\$5.00	\$1.25		
1 -CELEBRATION PLAZA	\$0.86	\$1.72	\$2.58	\$3.44	\$0.86	\$1.50	\$3.00	\$4.50	\$6.00	\$1.50		



Daniel Webster Western Beltway, Part C (SR 429)

Orange and Osceola Counties

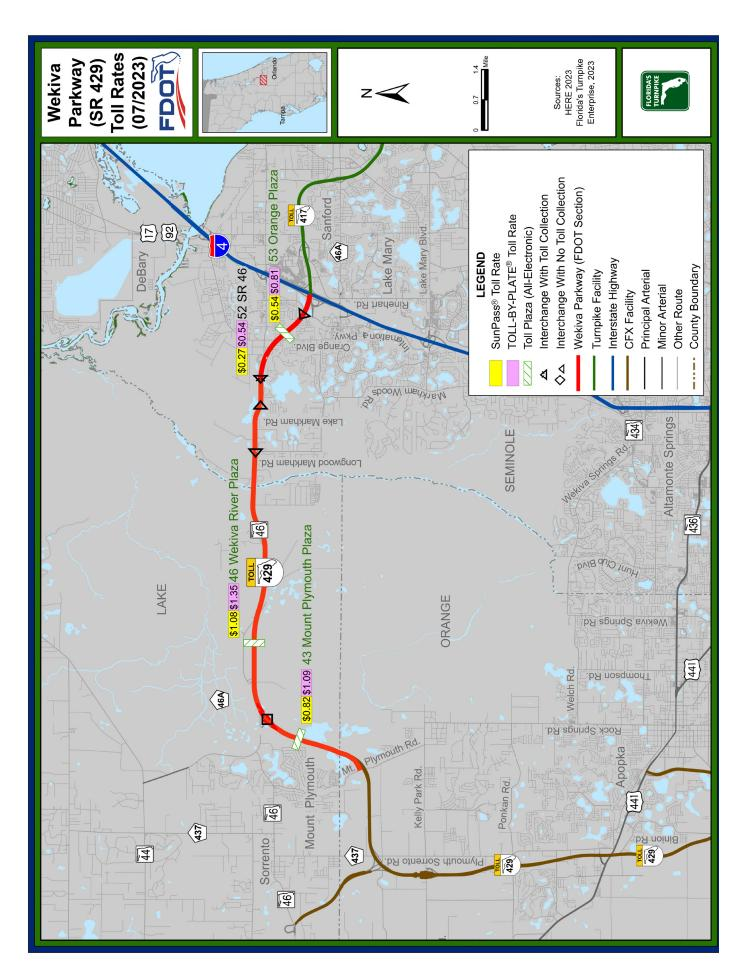
DAN	DANIEL WEBSTER WESTERN BELTWAY, PART C (SR 429)												
		Sı	ınPass Ra	ite		Cash Rate							
Mile Post - Description	2 Axle	3 Axle	4 Axle	5 Axle	Add'l Axles	2 Axle	3 Axle	4 Axle	5 Axle	Add'l Axles			
11 -Seidel Road	\$0.58	\$1.16	\$1.74	\$2.32	\$0.58	\$1.25	\$2.50	\$3.75	\$5.00	\$1.25			
7 -WESTERN BELTWAY PLAZA	\$1.16	\$2.32	\$3.48	\$4.64	\$1.16	\$1.75	\$3.50	\$5.25	\$7.00	\$1.75			
6 -US 192	\$0.58	\$1.16	\$1.74	\$2.32	\$0.58	\$1.25	\$2.50	\$3.75	\$5.00	\$1.25			
1A -Sinclair Road	\$0.28	\$0.56	\$0.84	\$1.12	\$0.28	\$1.00	\$2.00	\$3.00	\$4.00	\$1.00			



Wekiva Parkway (SR 429)

Orange, Lake and Seminole Counties

WEKIVA PARKWAY (SR 429)													
		Su	nPass Ra	ate	TOLL-BY-PLATE Rate								
Mile Post - Description	2 Axle	3 Axle	4 Axle	5 Axle	Add'l Axles	2 Axle	3 Axle	4 Axle	5 Axle	Add'l Axles			
43 -MOUNT PLYMOUTH PLAZA	\$0.82	\$1.64	\$2.46	\$3.28	\$0.82	\$1.09	\$2.18	\$3.27	\$4.36	\$1.09			
46 -WEKIVA RIVER PLAZA	\$1.08	\$2.16	\$3.24	\$4.32	\$1.08	\$1.35	\$2.70	\$4.05	\$5.40	\$1.35			
52 - SR 46	\$0.27	\$0.54	\$0.81	\$1.08	\$0.27	\$0.54	\$1.08	\$1.62	\$2.16	\$0.54			
53 - ORANGE PLAZA	\$0.54	\$1.08	\$1.62	\$2.16	\$0.54	\$0.81	\$1.62	\$2.43	\$3.24	\$0.81			



FDOT Toll Rates - Effective July 1, 2023